

EQUITY NOTE: PANNERGY NYRT.

Recommendation: BUY

Target price (12M): HUF 1,032

21 March 2018

Highlights

Equity Analyst: Dániel Módos

Phone: +36 1 301 2810

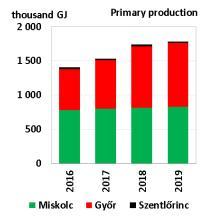
Email: modosd@otpbank.hu

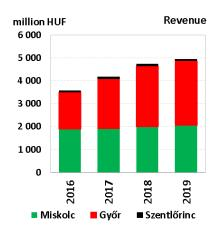
Pannergy's performance in 2017 was slightly better than we had thought. This is because of the slightly better-than-expected output and the stronger-than-expected cost reduction, which improved profitability ratios significantly compared to 2016. The financial results are mainly in line with our view on the company, but in recent months the outstanding amount of shares increased (due to the managerial share option programme) which warrant a small adjustment to our target price. But this effect was compensated by the increase in secondary heat sales and the lower-than-expected net debt levels at the end of the year. Moreover, we updated the relative valuation analysis as new data arrived for the peer companies as well. As a result, our target price for the next 12 months changed from HUF 1,024 to HUF 1,032, which is 41% above Tuesday's closing price, and we maintain our BUY recommendation.

No dividend will be paid this time, but Pannergy wants to initiate a share buyback programme worth HUF 1 bn, with a maximum purchase price of HUF 950. We see this move as neutral to our target price, but this could send a positive signal, as it could mean that the company sees itself as a good investment.

Financial highlights of Q4 earnings report

Revenue is up 4% compared to 2016. In 2017 overall 1,538,556 GJ heat was sold; this is 11% more than in 2016. The main driver behind this increase was the fact that the Győr project operated at almost full capacity, but the small rise in the production of the Miskolc plant also contributed. Overall revenue was HUF 4.7 billion, of which revenue from geothermal heat sales was almost HUF 4 bn. In the Győr project there was a delay in production in September and October, for which the company was fully compensated, but this compensation appears among other revenues.





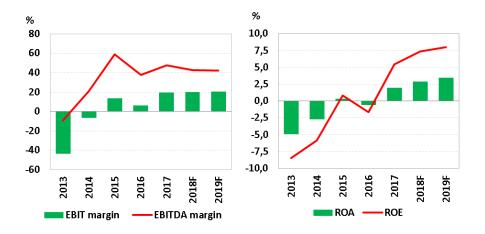


General and administrative expenses fell by 28% compared to 2016. The numbers show that Pannergy was successful in reducing non-production-related costs, its priority in 2017. Among the general and administrative costs, all types of costs dropped except the cost of banking, which rose slightly.

Depreciation and amortization grew from HUF 1,196 million to 1,300 million. The higher depreciation reflects the effect of previously realized investments, which is mainly related to the Győr Project.

Due to the expanding production and smaller non-operational costs, EBITDA was HUF 2,245 bn, a 31% increase compared to 2016. Looking ahead, Pannergy's EBITDA is likely to improve further due to the following: (1) the new capacity will come online in Győr in 2018, (2) further improvement in the production efficiency of the Miskolc and Győr projects is possible. Both of them are included in our forecast.

Pannergy's EBIT increased from HUF 280 million to HUF 923 million. Net financing costs fell significantly, from HUF 411 million to HUF 297 million. This improvement stems from the fact that Pannergy refinanced some of its loans in 2017, taking advantage of the low interest rate environment. As we mentioned in our initiation report, these loans are effectively fixed-rate loans (through the use of interest rate swaps), so any rise in interest rates would leave the company's existing financing costs largely unaffected.



Accordingly, net income grew impressively, from HUF -151 million to HUF 488 million. Overall, the company's profitability ratios improved substantially. Looking ahead, we expect the profitability ratios to improve further in the next two years, albeit at a smaller pace. The increase in profitability will come from the completion of the Győr Project and the possible increase in production efficiency in Győr and Miskolc projects. A significant increase in the secondary heat sales could further improve Pannergy's financial position.



Share buyback programme and dividend policy

The board of directors will propose the general meeting that Pannergy launches a new round of treasury share purchase programme. The available amount for the purchases would be worth HUF 1 bn, and purchases would be possible with the share prices ranging from HUF 1 to HUF 950. The upper limit is based on our latest valuation, minus – possibly – a safety threshold.

It is worth noting that Pannergy had initiated two rounds of share buyback programme before: one in 2016 with HUF 300 million, and another one in April 2017 with HUF 1 bn. The latter was not utilized during its lifetime.

If the general meeting accepts and the management deploys the new share buy-back programme, that would increase the financial leverage of the company through the decline in cash and cash equivalents, and it will increase earnings per share as the number of shares outstanding decline, but it will not necessarily have any effect on the share price.

Moreover, the company does not seem to be planning dividend payment this year, which is in line with our previous reasoning. In our initiation report we assumed that dividend could only come when the major investments are finished, and the management has a safe, sound and clear view on the operational and financial capability of the company. In agreement with our previous view, we maintain that dividend payment could come in 2019 and 2020.

Theoretically speaking, in some cases **share buyback programmes** could be superior over dividend payment as **it gives** the management **additional financial flexibility** on the amount and timing of the share buyback. Additionally, share buyback programmes could have **a positive signalling effect on the share price**, as it signals that the company views its own stock as a good investment. Finally, share buyback programmes **could be used to offset the dilution effect of the managerial options programme**. Since December 2017, the company's management has called more than 600,000 shares under its programme so it also could be a reason.

Overall, we see this news as neutral to our view on the company, despite the fact that it may have an effect on the share price. Looking ahead, we think that dividend payment is increasingly likely in 2019 and 2020, but its amount will be based on how the management views the company's future. If it sees no additional investment worth making, then dividend could be significant compared to net income, but if the management is looking for new opportunities, then the dividend could only be symbolical.

Other recent news:

On 20.03.2018 Pannergy announced to have bought a minority stake in the Szentlőrinc Geotermia Kft (a Pannergy subsidiary, which manages the Szentlőrinc Project) from the local government of Szentlőrinc for HUF 1 million. Because the transaction is very small, it is a neutral concerning our target price or view on the company.



Change in our valuation based on recent information

Since our initiation report, our broad view on the company's fundamentals has not changed much. However, due to some small changes surrounding the main variables, we updated both our FCFF and relative valuation. The main reasons are the following:

Fundamental valuation:

- The secondary heat sales for the first costumer (Innovativ Special Transport Kft) in the Győr location started in November 2017. The company's revenue was around HUF 1 bn and its balance sheet total was HUF 834 million for 2016. Secondary heat sales started in November 2017. We project around HUF 5 million additional revenue on our forecast horizon.
- The amount of outstanding shares grew from 17.7 million to 18.42 million, which
 weighs on the share price. The increase was due to the calling of shares in the
 managerial share option programme.

Relative valuation:

- EBITDA for 2017 slightly overshot our expectation
- New data came in for the peer companies as well and these companies had a very good year as well, which was reflected in their share price as well.

Final valuation:

Taking into account the above reasons, our fundamental share price valuation for the next 12 months decreased from HUF 1,210 to HUF 1,140. The relative valuation of the share price for the next 12 months increased to HUF 924. Overall, our final valuation changed from HUF 1,024 to HUF 1,032 for the next 12 months, which is 41% above Tuesday's close price.

Risks surrounding Pannergy's economic activity

1. **Price risk:** The administered price is set at a level that takes into account the cost of doing business and providing a fair profit. However, the administered price setting has inherent risks related to the administrative authority.

Moreover at the moment Pannergy provides heat at a lower cost than its peers (natural gas). However, if natural gas prices fall significantly, then costumers who do not have mandatory purchase agreement with Pannergy could switch to other sources of heat.

- 2. **Environmental risks:** Extreme weather conditions during the heating season could harm the profit target of the company. If the winter season is too short or too cold —due to global warming or other extreme weather conditions— the costs are higher, as the output from the drilling wells drops.
- 3. **Operational risks:** Maintenance costs increased significantly at the Győr Project in 2016 due to scaling issues concerning the tubing and pumps, and this has reduced



production. Although the problem was dealt with, we identify it as a source of risk in the future as well. This could be a risk to our depreciation forecast as well.

- 4. **Győr concession project:** Although the geological quality of the area is well researched and known by Pannergy as it has two operating wells nearby, the expected yield on the new well could be a source of risk. Moreover, if the completion of the investment is delayed or it is subject to cost overrun, then this could lower our revenue forecast.
- 5. **Improving energy efficiency risk:** It is not necessarily a Pannergy-specific risk, but in the long term, the building of passive houses and the coming investment which increases the energy efficiency of houses and flats could decrease demand for heat.

Appendix:

P/L Table consolidated (million HUF)	2014	2015	2016	2017	2018F	2019F
Revenue	2 290	2 726	4 529	4 699	5 546	5 762
Revenue from other operations	602	540	897	675	675	675
Revenue from geothermal-heat	1 688	2 186	3 632	4 024	4 732	4 954
Other revenue	55	871	101	537	139	133
OPEX	1 808	1 983	2 914	3 012	3 178	3 319
from which: Depreciation	635	1 241	1 435	1 300	1 259	1 249
EBITDA	482	1 614	1 715	2 241	2 368	2 443
EBIT	-153	373	281	923	1 109	1 194
EBT	-434	217	-131	626	839	981
Income Taxes	95	183	28	121	101	118
Non-controlling interest	12	-44	-8	17	23	27
Net income	-541	78	-151	488	716	837
EPS (HUF)	-30	4	-9	28	39	45

Key income ratios (%)	2014	2015	2016	2017	2018F	2019F
EBITDA margin	21,0	59,2	37,9	47,7	42,7	42,4
EBIT margin	-6,7	13,7	6,2	19,6	20,0	20,7
Net profit margin	-23,6	2,9	-3,3	10,4	12,9	14,5
ROE	-5,8	0,8	-1,7	5,4	7,4	7,9
ROA	-2,7	0,3	-0,6	1,9	2,9	3,4

Cash flow statement (million HUF)	2014	2015	2016	2017	2018F	2019F
Profit before taxes	-434	217	-131	626	839	981
Cash flow from operations	561	-173	775	1 895	1 976	2 052
Cash flow from investment	-2 248	-4 153	-1 632	-1 142	-1 297	-342
Cash flow from financing activities	1 661	5 089	473	-201	-555	-954
Change in cash and cash equivalents	-26	763	-384	552	124	756



Balance sheet - consolidated (million HUF)	2014	2015	2016	2017	2018F	2019F
Intangable assets	1 375	1 130	892	1 329	1 264	1 199
Property, plant and equipment	15 375	20 648	20 711	19 722	19 506	18 349
Other non-current assets	549	723	678	582	582	582
Non-current assets	17 299	22 502	22 282	21 633	21 352	20 130
Inventories	993	312	148	120	129	118
Trade receivables	307	1 029	1 671	1 369	1 423	1 624
Cash and cash equivalents	357	1 121	736	1 489	1 668	2 478
Other current assets	762	1 855	422	411	345	245
Current assets	2 419	4 317	2 978	3 389	3 565	4 465
Total assets	19 718	26 819	25 259	25 022	24 917	24 595
Total equity	9 259	9 331	8 889	9 025	9 733	10 558
Long-term loans	3 887	9 143	8 858	8 795	8 367	7 339
Other-non current liabilities	3 204	4 885	4 621	4 271	4 308	4 059
Non-current liabilities	7 091	14 028	13 479	13 066	12 675	11 398
Short-term loans	553	785	1 098	1 207	1 080	1 154
Trade payables	1 363	1 696	1 170	900	1 017	1 170
Other current liabilities	1 452	978	623	824	412	315
Current liabilities	3 368	3 459	2 891	2 931	2 509	2 639
Total equity and liabilities	19 718	26 819	25 260	25 022	24 917	24 595

Valuation summary (million HUF)	2018F	2019F	2020F	2021F	2022F	2023F	2024F	2025F	2026F	2027F	Terminal year
Revenue from geothermal heat	4 732	4 954	5 053	5 154	5 257	5 362	5 469	5 579	5 690	5 804	5 920
EBITDA	2 368	2 443	2 463	2 482	2 501	2 441	2 459	2 475	2 442	2 457	2 506
Depreciation	1 259	1 249	1 258	1 267	1 276	981	990	999	717	726	726
Working capital sales	150	0	0	0	0	0	0	0	0	0	0
Сарех	1 043	93	93	93	93	93	93	93	93	93	93
FCFF	1 042	2 207	2 225	2 244	2 261	2 174	2 190	2 206	2 142	2 156	2 200
WACC	7,5	7,5	7,5	7,5	7,5	7,5	7,5	7,5	7,5	7,5	9,0
PV(FCFF)	969	1 908	1 789	1 678	1 572	1 405	1 317	1 233	1 114	1 043	13 157

Share price estimation	
Enterprise value	27 187
Net debt (-)	8 488
Equity value	18 699
Number of shares	18 420
Required return on equity	12
Target price for the next 12 M (HUF)	1140
Current price (HUF)	734
Upside /Downside (%)	55

Company name	Market Country capitalizatio (billion HUF		EV/EBITDA
US Geothermal	USA	26,6	11,3
Ormat Technologies	USA	719,6	10,4
Alterra Power Corp	Canada	88,1	15,4
ARISE	Germany	13,2	10,0
FERSA	Spain	19,1	9,2
ABO Invest	Germany	20,7	6,7
Northland Power	Canada	776,8	12,8
Falck	Denmark	202,4	8,5
		Average	10,5
		Median	10,2



Notes:

The initiation report, which contains the assumptions of the models used, is available here.

The valuation methodology used in this present equity research note to determine our price targets and recommendations is available here. (Also available in Hungarian)

This investment recommendation has not used proprietary models.

The risk warning, which includes the adequate explanations of the length of time of the investment to which the recommendation relates as well as a sensitivity analysis of the assumptions, is indicated in the part of this recommendation where the length of time and the risks of the investment are presented.

Any information relating to the date and time for the price mentioned in this recommendation is revealed in the part of the recommendation where the given price is indicated.

OTP Bank Plc's recommendations and price targets history for Pannergy in the past twelve months:

Date	Recommendations	Target Price	Publication
15/12/2017	BUY	HUF 1,024	Initiation of coverage
16/01/2018	BUY	HUF 1,024	Equity note
13/02/2018	BUY	HUF1,024	Equity note

The list of all recommendations made in the past 12 months is available here.

Disclaimer 1

This research/commentary was prepared by the assignment of the Budapest Stock Exchange Ltd. (registered seat: 1054 Budapest, Szabadság tér 7. Platina torony I. ép. IV. emelet; company registration number: 01-10-044764, hereinafter: BSE) under the agreement that was concluded by and between BSE and OTP Bank Plc (registered seat: H-1051 Budapest, Nádor utca 16., Hungary, company registration number: 01-10-041585, hereinafter: OTP Bank or Investment Service Provider).

The BSE shall not be liable for the content of this research/commentary, especially for the accuracy and completeness of the information therein and for the forecasts and conclusions. The Service Provider is entitled to all copyrights regarding this research/commentary however BSE is entitled to use and advertise/disseminate it without amending its content.

This research/commentary shall not be qualified as investment advice specified in Point 9 Section 4 (2) of Act No. CXXXVIII of 2007 on Investment Firms and Commodity Dealers and on the Regulations Governing their Activities. Furthermore, this document shall not be qualified as an offer or call to tenders for the purchase, sale or hold of the financial instrument(s) concerned by the research/commentary.

Disclaimer 2

1. Pursuant to the Commission-delegated regulation 2017/565/EU of the European Parliament, the content of this document shall be considered as an investment research, which recommends or suggests an investment strategy, explicitly or implicitly concerning one or more financial instruments or the issuers of financial instruments, including any opinion as to the present or future value or price of such instruments. The statements in this investment research contain objective or independent explanation. Furthermore, pursuant to Directive 2014/65/EU of the European Parliament and of the Council, this document shall be considered as investment recommendation. This document does not take into account investors' individual interests,

EQUITY RESEARCH - PANNERGY



circumstances, or objectives; therefore, in the absence of personal recommendation, it shall not be considered as an investment advice.

OTP Bank intends to make this document available to its clients or to the public, or to make it accessible to other persons in a way that allows this document to be disseminated to the public.

- 2. Information herein reflects the market situation at the time of writing. It provides only momentary information and may change as market conditions and circumstances develop. Additional information may be available on request. Where a figure relates to a period on or before the date of communication, the figure relates to the past and indicates a historic data. Past performance is not a reliable indicator of future results and shall be not treated as such. OTP Bank makes no representation or warranty, express or implied, is made regarding future performance of any financial instrument mentioned in this communication. OTP Bank shall have no liability for the information contained in this for any loss or damage whether direct, indirect, financial, economic, or consequential, whether or not caused by the negligent act or omission of OTP Bank, provided that such limitation of liability shall not apply to any liability which cannot be excluded or limited under the applicable law.
- 3. The issuer of this report does not claim that the information presented herein is perfectly accurate or complete. However it is based on sources available to the public and widely believed to be reliable. Also the opinions and estimates presented herein reflect a professional subjective judgment at the original date of publication and are therefore subject to change thereafter without notice. Furthermore there can be no guarantees that any market developments will unfold as forecasted. Opinions and estimates constitute our judgment and are subject to change without notice.
- 4. The issuer(s) of the product(s) mentioned in this document do not hold more than 5% of OTP Bank's registered capital. OTP Bank is a market maker of the financial instrument that is discussed in this document. Neither was OTP Bank a lead-manager (organizer) or joint lead manager (organizer) of any public placement of the issuer's financial instruments (e.g. securities) in the previous 12 months. Regarding investment services defined in Sections A and B of Annex 1 of Directive 2014/65/EU, OTP Bank is not a party of the agreement with the issuer. OTP Bank maintains a conflict of interest policy and it keeps such records, and is has requirements that regulate the transmission of bank secrets and securities secrets, which requirements shall be considered as the effective internal organizational and management solutions as well as information barriers to prevent or manage conflicts of interest. The remuneration of the person(s) participating in preparing the recommendation is not directly related to the transactions carried out as part of the investment services specified in Sections A and B of Annex 1 of Directive 2014/65/EU, or to transactions carried out by them or by other legal entities of the same group or to trading fees that they or another legal person of the same group receive. OTP Bank does not hold net long or short positions that exceed 0.5% threshold of the issuer's total registered capital.
- 5. OTP Bank has developed appropriate internal procedures for (i) the personal transactions and tradings of financial analysts and other relevant persons, (ii) the physical separation of the financial analysts involved in the production of investment research and other relevant persons; moreover, information barriers have been implemented, (iii) for accepting and managing incentives and remuneration.
- 6. This communication does not contain a comprehensive analysis of the described issues; it is only for information purposes. No part, chapter, or the entirety of this information shall be considered as investment advice, not even if any part of this document contains a description of a certain financial instrument in terms of its possible price or yield development, and the related investment options. This information shall not be considered as legal, tax or accounting advice.
- 7. This information reflects the market situation at the time when the document was prepared. You may request more information from OTP Bank. This document was prepared based on publicly accessible information made available to OTP Bank from one or more sources. This document was prepared using data, facts and information from the following essential sources: Bloomberg, Reuters, Hungarian Central Statistical Office, Eurostat, Magyar Nemzeti Bank (Hungary's central bank), and European Central Bank (ECB). Although the information in this document has been prepared in good faith from sources that OTP Bank believes to be reliable, we do not represent or warrant its accuracy or completeness. This document represents the opinion and estimations of analysts at OTP Research, based on publicly available data. You may receive different recommendation from the

EQUITY RESEARCH - PANNERGY



staff of OTP Bank, in particular if you are provided investment advice based on an investment advice agreement. The content of this document is based on the opinion of OTP Research's analyst at the time when the document was prepared, and they may be subject to change at any time in the future without further notice.

- 8. Please be informed that, irrespective of the statements of this investment research, OTP Bank is entitled to deal or trade as market maker, acting in good faith and in accordance with the usual way of market-making, with the financial instruments distributed by the issuer(s) specified in this document, as well as to provide other investment activities or ancillary (investment) services, and/or other financial or ancillary financial services to the issuer and other persons.
- 9. This document shall not be a basis for any further analysis in relation to the financial instruments contained therein. Any reference in this document to the future distribution of a financial instrument shall be construed as indicative, preliminary and informative, and any analysis of such financial instrument is exclusively based on publicly available information listed in the respective prospectus or announcement. The content of this document shall not imply that OTP Bank acts as an agent, a fiduciary, or an advisor to, or on behalf on, any prospective purchaser of the financial instruments discussed herein.
- 10. For certain persons, access to the products and/or services discussed in this document may not be granted, or it may be limited. The act of preparing this document by OTP Bank, its uploading to the website, its publication may under no circumstances be considered as OTP Bank's intention to make available product and/or service information in the prospectus to persons whom any country or state prohibits from having or obtaining the given product and/or service, including the promotion and the advertisement thereof. This communication and any of the financial instruments and information contained herein are not intended for the use of private investors in the UK and US. OTP Bank is not allowed to provide direct investment services to US investors. Any individual decision or investment made based on this publication is made solely at the risk of the client and OTP Bank shall not be held responsible for the success of the investment decisions or for attaining the Client's target.
- 11. This publication contains generic presentation of information and knowledge, thus it does not take into account the individual clients' unique and special interests, financial condition, or their ability and willingness to take risks. Therefore please contact our staff or contact your banking consultant for advice before you make an investment decision. The assessment and the consideration of the individual circumstances is provided by the suitability and compliance tests that assess clients' financial knowledge, experience, risk-taking abilities, as well as the examination of the target market.
- 12. Before making an informed decision to invest and to use the services, please carefully read through all documents, including the documentation, prospectus, regulations, terms and conditions, announcements and key information documents for that product/service, and carefully consider the subject, the risk, the fees and costs of your investment, the possibility of any loss, and seek information about the tax regulations regarding the product and the investment. The prices of financial instruments and securities are changing, outrights sales realized at then which are current market prices, may involve losses. The information and opinions in this document do not substitute or take the place of the issuance documentation for the given financial assets (e.g. prospectus, fund management rules), or their brochures or announcements.
- 13. You assume total responsibility and risk for any specific decision or investment; OTP Bank shall not be held responsible for the effectiveness of investment decisions or for reaching your purpose, nor for the individual investment decision made based on this document or any part thereof, or for their consequences. Investments in financial instruments carry a certain degree of risk, which may affect the effectiveness of the investment decision, and investors may not receive the whole amount they had expected the investment to yield in their investment targets; they may not preserve even the invested amount, therefore the invested capital might even decrease, be wholly lost, or even lead to additional payment obligation.
- 14. Trading with leveraged products (such as foreign exchange contracts, or shares and indices that have underlying products) carries a considerable amount of risk, and these products are not suitable for all investors. Trading with leveraged products carries the risk of losing all capital, and it may incur losses that exceed the amount invested.

EQUITY RESEARCH - PANNERGY



- 15. The figures and information described herein refer to the past, and past performance is not a reliable indicator of future yields, changes, or performance. The changes on money and capital markets, the fluctuation of prices, the development of investments and their yields are influenced by the combined effect of multiple factors; one important factor of them is the change in investors' expectations. The development of prices, the future yield of financial assets, indices or indicators, the examination of their changes, trends, and future performance is based on estimations and forecasts, which forecasts do not allow reliable conclusions to be drawn about the future moves of prices, real future yields, changes, or performance. For each product and service, please assess their tax accounting implications, and other tax consequences, taking into account that they cannot be precisely assessed without knowing the effective tax regulations of the client's individual circumstances; and these legislative provisions as well as the circumstances may change over time.
- 16. OTP Bank reserves the right to modify this document in the future, without prior notice. The planned frequency of updates to the recommendation is quarterly. The initiation report preceding this research was published on 18 December 2017.
- 17. OTP Bank (business registration number: 01-10-041-585; registered seat: Nádor utca 16., Budapest H-1051, Hungary; authorised by Magyar Nemzeti Bank (former supervisory authority: Hungarian Financial Supervisory Authority, 'PSZÁF'). Supervisory authority: Magyar Nemzeti Bank (National Bank of Hungary H-1054 Budapest, Szabadság tér 9); financial customer services: H-1013 Budapest, Krisztina krt. 39. The terms and conditions of this equity research and disclaimer shall be governed by and construed in accordance with Hungarian law.
- 18. Please note that the Internet is not a secure environment and OTP Bank does not accept any liability for any loss caused by the result of using this report in a form altered or delayed by the wilful or accidental interception, corruption or virus infection.
- 19. OTP Bank, in compliance with the applicable law, assumes no responsibility, obligation, warranty or guarantee whatsoever for any direct or indirect damage (including losses arising from investments), or for the costs or expenses, detrimental legal consequences or other sanctions (including punitive and consequential damage) sustained by any natural or legal person as a result of the purchase or sale of financial instruments or engaging investment services described herein, even if OTP Bank was warned of the possibility of such occurrences.
- 20. If you received this document from OTP Bank Plc, then it was sent to you with your previous consent. You may withdraw this permission by sending an e-mail to research@otpbank.hu or writing a letter addressed to 'Research Center', Hungary H-1051, Budapest, Nádor utca 21. Please refer to your name and e-mail address in both cases.

This document was prepared by: Dániel Módos Senior Equity Analyst OTP Research

This document was finalized at 6:58:11 PM on 21 March 2018