

# ALTEO Nyrt. consolidated and separate

### **Financial Statements and Annual Report**

## for the Fiscal Year 2022

Disclaimer: All information contained within this article is for information purposes only and shall not be considered an official translation of the official communication referred to herein. This document does not include the integral wording of the official communication referred to herein, the original Hungarian language version of it remains to be the solely legally binding material in the subject matter. For further information, please do not hesitate to contact us.



## **Consolidated Financial Statements**

# of ALTEO Energiaszolgáltató Nyilvánosan Működő Részvénytársaság and its consolidated subsidiaries

for the fiscal year ended on

December 31, 2022
in accordance with the International Financial Reporting Standards
as adopted by the EU

#### **Table of Contents**

I. Numeric reports of the financial statements	8
II. General information, accounting policy	13
III. Critical estimates used in preparing the financial statements and other sources of uncertainty	47
IV. Notes to the statement of profit or loss and the statement of financial position	72
V. Other information	120

These financial statements consist of 121 pages.

I	Nume	eric reports of the financial statements	8
	1.1	Comprehensive income	8
	1.2	Other comprehensive income	8
	1.3	Statement of financial position – Assets	9
	1.4	Statement of financial position – Equity and liabilities	. 10
	1.5	Statement of Cash Flows	. 11
II		ral information, significant accounting policies and the basis for the preparation of the cial statements	. 13
	II.1	Statement of IFRS compliance	. 13
	11.2	The activity of ALTEO Group	. 13
	II.3	ALTEO Group	. 14
	11.4	The basis for preparation of the financial statements	. 17
	11.5	Significant accounting policies	. 19
Ш	Critica	al estimates used in preparing the financial statements and other sources of uncertainty	47
	III.1	Critical accounting assumptions and estimates	. 47
	III.2	Changes in accounting policies, potential impact of IFRSs and IFRICs not yet effective as the reporting date of the financial statements and earlier application	
	III.3	Risk matrix	. 50
	III.4	Financial risks and their management	. 68
IV	Notes	to the statement of profit or loss and other comprehensive income	. 72
	IV.1	Revenue	. 72
	IV.2	Material expenses	. 74
	IV.3	Personnel expenses	. 75
	IV.4	Other revenues and expenses, net	. 75
	IV.5	Capitalized own production	. 76
	IV.6	Finance income, expenditures, net	. 77
	IV.7	Taxes	. 77
	IV.8	Deferred taxes	. 81
	IV.9	Fixed assets and intangible assets	. 83
	IV.10	Lease assets	. 87
	IV.11	Loans given and deposits	. 88
	IV.12	Long-term participation in affiliated companies	. 88
	IV.13	Inventories	. 89
	IV.14	Trade receivables	. 89
	IV.15	Emission allowances	. 90
	IV 16	Other financial assets	91

٧

IV.17	Other receivables and accruals	91
IV.18	Cash and cash equivalents	92
IV.19	Application of the expected loss model (ECL) to financial assets	92
IV.20	Equity	93
IV.21	Debts on the issue of bonds	97
IV.22	Borrowings	99
IV.23	Lease liabilities	101
IV.24	Provisions	102
IV.25	Deferred income	102
IV.26	Other long-term liabilities	104
IV.27	Advances received	104
IV.28	Trade payables	105
IV.29	Other financial liabilities	106
IV.30	Other short-term liabilities and accruals	106
IV.31	Accounting for project development contracts under IFRS15	106
IV.32	Presentations on acquisitions of companies	107
IV.33	EBITDA	108
IV.34	Calculation of earnings per share (EPS)	109
IV.35	Presentation of share-based and equity settled benefit schemes	109
IV.36	Financial liabilities and conditions	115
IV.37	Segments	115
IV.38	Related party disclosures	115
IV.39	Contingent liabilities, guarantees, commitments	117
IV.40	Fair value measurement disclosures	119
Other	r information	120
V.1	Disclosure of interests in other entities	120
V.2	Significant events after the reporting date	120
V.3	The auditor, the audit fee and non-audit services	121
V.4	Approval of the disclosure of the financial statements	121

#### Explanation of the abbreviations used in the financial statements:

Abbreviation	Explanation
ARO	Recultivation under IAS16
BGS	Bond Funding for Growth Scheme – the bond program of the Central Bank of Hungary;
BoD	Board of Directors
BSE	Budapest Stock Exchange
BUBOR	Budapest Interbank Offered Rate
Capital Market	Act CXX of 2001 on the Capital Market
Act	
CGU	Cash-generating Unit
Company	ALTEO Energiaszolgáltató Nyilvánosan Működő Részvénytársaság
EKR	Energy efficiency obligation schemes under Section 12/A of Act LVII of 2015
EKK	(Energy Efficiency Act)
Electricity Act	Act LXXXVI of 2007 on Electricity
EPS	Earnings per Share
ESOP	Employee Share Ownership Program
EUA	European CO2 Emission Allowances
FVTPL	Fair Value through Profit or Loss
Gas Supply Act	Act XL of 2008 on Natural Gas Supply
HAS	Hungarian Accounting Standards
HEPURA	The Hungarian Energy and Public Utility Regulatory Authority (formerly known as:
HEFUKA	Hungarian Energy Office);
	Hungarian Derivative Energy Exchange. HUDEX was founded by HUPX Zrt. in order to
HUDEX	comply with the new legal provision that the derivatives of gas and electricity traded
	on the HUPX and CEEGEX futures platforms are to be considered as financial assets.
HUF thousand	HUF thousand
HUPX	Electricity market organized by the power exchange – a trading system facilitating
	regional electricity trade operated by the organized electric power licensee (HUPX Zrt)
IFRIC/SIC	Interpretations of the International Financial Reporting Standards
IFRS	International Financial Reporting Standards
	The electricity taking-over system based on the rules set out in the Electricity Act,
KÁT	the Government Decree implementing the Electricity Act and Government Decree
IVAT	no. 389/2007 (XII. 23.) On the obligatory dispatch and purchase of electricity
	generated from waste or from renewable energy sources and co-generated electricity;
KELER	Központi Értéktár Zártkörűen Működő Részvénytársaság
	(Central Treasury Private Limited Company)
MAVIR	Magyar Villamosenergia-ipari Átviteli Rendszerirányító
	Zártkörűen Működő Részvénytársaság
METÁR	Mandatory offtake system for heat and electricity produced from renewable and
	alternative energy sources
O&M	Operation and Maintenance contract
PM	Ministry of Finances
SB	Supervisory Board

#### **ESEF INFORMATION**

Registered office	H-1033 Budapest, Kórház utca 6-12.
Legal form	Public limited company
Country	Hungary
Head office	H-1033 Budapest, Kórház utca 6-12.
Location of activity	H-1033 Budapest, Kórház utca 6-12.
Industry	Energy
Consolidating company	Alteo Nyrt

#### I Numeric reports of the financial statements

## consolidated statement of income for the year 2022 and consolidated statement of other comprehensive income for the year 2022

#### I.1 Comprehensive income

Comprehensive income (Negative values are denoted by parentheses)		12/31/2022 HUF thousand 12 months	12/31/2021 HUF thousand 12 months
Revenues	1.	103 027 053	44 249 448
Material expenses	2.	(70 448 829)	(25 624 444)
Personnel expenses	3.	(5 951 649)	(4 192 237)
Depreciation and amortization	9.	(3 527 162)	(3 936 669)
Other revenues, expenses, net	4.	(6 764 862)	(1 795 605)
Capitalized own production	5.	358 915	242 826
Operating profit or loss		16 693 466	8 943 319
Finance income	6.	3 010 721	384 928
Financial expenses	6.	(3 947 452)	(2 255 979)
Net financial income	6.	(936 731)	(1 871 051)
Profit or loss before taxes		15 756 735	7 072 268
Income tax expenditures	7.	(2 913 444)	(1 214 818)
Net profit or loss		12 843 291	5 857 450
Of which the owners of the Parent Company are entitled to:	20.	12 887 893	5 855 184
Of which the minority interest is entitled to:	20.	(44 602)	2 266
Base value of earnings per share (HUF/share)	34.	653,61	309,96
Diluted value of earnings per share (HUF/share)	34.	653,40	302,03
EBITDA	33.	20 220 628	12 879 988

#### I.2 Other comprehensive income

Other comprehensive income (Negative values are denoted by parentheses)		12/31/2022 HUF thousand 12 months	12/31/2021 HUF thousand 12 months
Other comprehensive income (after income tax)		(3 237 186)	4 906 630
Effect of cash flow hedges on other comprehensive income	20.4	1 892 853	5 605 251
Reclassification into profit or loss due to the closing of cash flow hedge	20.4	(5 130 039)	(698 621)
Of which the owners of the Parent Company are entitled to:	20.4	(3 237 186)	4 906 630
From which the non-controlling interest is entitled to:	20.4	-	-
Comprehensive income		9 606 105	10 764 080

The notes constitute an integral part of the financial statements.

The references in the Notes refer to Chapters IV-V of the financial statements.

## Consolidated statement of financial position for December 31, 2022

#### I.3 Statement of financial position – Assets

Statement of financial position - Assets (Negative values are denoted by parentheses.)	Note	Year ending on 12/31/2022 HUF thousand	Year ending on 12/31/2021 HUF thousand
Non-current assets		34 941 457	31 370 772
Property, plant and equipment	9.	27 843 737	25 738 088
Other intangible assets	9.	2 417 675	2 516 820
Operation contract assets	9.	925 860	1 052 216
Rights of use	9.	2 016 580	1 766 502
Goodwill	9.	735 913	-
Deferred tax assets	8.	31 990	71 395
Long-term deposits or loans given	11.	969 602	225 651
Long-term participation in associate	12.	100	100
Current assets and assets held for sale		65 078 937	29 389 976
Inventories	13.	1 779 133	1 076 779
Trade receivables	14.	24 562 537	4 425 345
Emission allowances	15.	1 521 340	2 395 525
Other financial assets	16.	8 500 254	8 627 136
Other receivables and accruals	17.	12 057 221	9 155 718
Income tax receivables	7.	193 124	30 220
Cash and cash equivalents	18.	16 465 328	3 679 253
TOTAL ASSETS		100 020 394	60 760 748

The notes constitute an integral part of the financial statements.

The references in the Notes refer to Chapters IV-V of the financial statements.

statement of financial position continued on the next page

## Consolidated statement of financial position for December 31, 2022

#### I.4 Statement of financial position – Equity and liabilities

Statement of financial position - Liabilities (Negative values are denoted by parentheses.)	Note	Year ending on 12/31/2022 HUF thousand	Year ending on 12/31/2021 HUF thousand
Equity		26 687 862	19 009 318
Equity attributable to the shareholders of the Parent Company		26 602 913	18 999 287
Issued capital	20.1	249 066	242 235
Share premium reserves	20.2	6 573 148	5 375 369
Reserve for share-based payments	20.3	(1 459 544)	(206 875)
Hedge reserve	20.4	2 069 245	5 306 431
Retained earnings	20.5	19 170 998	8 282 127
Non-controlling interest	20.6	84 949	10 031
Long-term liabilities		26 716 632	24 490 928
Debts on the issue of bonds	21.	12 658 274	12 658 274
Long-term loans and borrowings	22.	6 670 051	6 583 098
Finance lease liabilities	23.	1 848 597	1 687 704
Deferred tax liabilities	8.	2 248 154	1 487 761
Provisions	24.	1 247 765	944 136
Deferred income	25.	805 775	593 865
Other long-term liabilities	26.	1 238 016	536 090
Short-term liabilities		46 615 900	17 260 502
Short-term bond payables	21.	-	2 312 138
Short-term loans and borrowings	22.	7 185 732	419 778
Short-term finance lease liabilities	23.	391 600	237 744
Advances received	27.	1 499 254	8 989
Trade payables	28.	11 282 617	4 546 498
Other financial liabilities	29.	324 160	-
Other short-term liabilities and accruals	30.	24 885 619	9 328 196
Income tax liabilities	7.	1 046 918	407 159
TOTAL EQUITY and LIABILITIES		100 020 394	60 760 748

The notes constitute an integral part of the financial statements.

The references in the Notes refer to Chapters IV-V of the financial statements.

#### Consolidated Statement of Cash Flows for the year 2022

#### I.5 Statement of Cash Flows

Cash flow	Note	12/31/2022	12/31/2021
(Negative values are denoted by parentheses)	Note	HUF thousand	HUF thousand
Profit or loss before taxes		15 756 735	7 072 268
(Interest income) and interest expenses, net	6.	1 047 392	971 977
Depreciation	9.	3 527 162	3 936 669
Recognition of impairment in profit or loss	4.	354 801	132 601
Scrapping of production and other machinery	4.	2 298	12 612
Provisions recognized (released)	24.	265 959	93 643
Provisions for asset retirement obligations recognized and (released) - IAS 16	24.	(229 103)	(54 180)
Deferred income increase (decrease)	25.	211 910	157 001
Effect of other comprehensive income	20.4	(3 739 230)	4 682 760
Share-based payment cost	20.3	830 840	261 275
Changes in deferred taxes	7.	1 107 592	197 356
Effect of income taxes on profit or loss	7.	(2 913 444)	(1 214 818)
Net cash-flow of business activity without change in current assets		16 222 912	16 249 164
Change in inventories	13.	(552 051)	(634 157)
Changes in emission allowances	15.	874 185	(1 552 037)
Change in trade receivables, other receivables, accrued income and deferred charges	14.	(22 793 522)	(6 597 459)
Change in other financial assets	16.	126 882	(6 831 154)
Change in trade payables, other liabilities, accrued expenses and deferred income	28.	21 380 533	6 784 178
Advances received (final settlement -)	27.	1 490 265	(37 511)
Cash flow from business activities (use of funds)		16 749 204	7 381 024
Interests received on deposits and investments	6.	533 791	41 355
Purchase of production and other machinery, and intangible assets	9.	(3 598 491)	(3 534 766)
Investment in acquiring businesses (net of cash)	32.	(505 930)	-
Revenue from the sale of production and other machinery, and intangible assets	9.	3 268	8 870
Change in lease assets	10.	-	128 949
Long-term loans or deposits given - lending	11.	(744 309)	(131 395)
Long-term loans or deposits given - repayment	11.	-	-
Cash flow of investment activities (cash outflow)		(4 311 671)	(3 486 987)
Interest paid on bonds and loans	21., 6.	(895 240)	(770 035)
Assumption and prepayment of long-term loans and borrowings, financial liabilities, lease liabilities	22.	5 639 348	(2 361 869)
Bonds repaid	21.	(2 343 630)	-
Bonds issued	21.	-	-
Capital increase, purchase of own shares	20.1	1 133 865	-
Changes in ESOP cash and cash equivalents and other transactions with owners	20.3	(1 434 680)	(93 382)
Dividend payment	20.5	(1 933 001)	(455 275)
Cash flow from financing activities		166 662	(3 680 561)
Changes in cash and cash equivalents		12 604 195	213 476
Opening cash and cash equivalents	18.	3 679 253	3 455 045
Cash exchange gains/losses	10.		
	10	181 880	10 732
Closing cash and cash equivalents	18.	16 465 328	3 679 253

The notes constitute an integral part of the financial statements.

The references in the Notes refer to Chapters IV-V of the financial statements

## Consolidated Statements of Changes in Equity for the period ended on December 31, 2022

Data in HUF thousand	Issued capital	Share premium reserves	Share-based pay reserve	ments	Hedge reserve	Retained earnings	Equity attributable to the shareholders of the Parent Company	Non- controlling interest	Total equity
				II.					
Ref*	20.1	20.2	20.3		20.4	20.5		20.6	
1.1.2021	232 972	4 962 084	62 819	-	399 801	2 882 216	8 539 892	7 765	8 547 657
Implementation of employee share award through shares	48	4 252					4 300		4 300
Purchase of own shares	(3 118)	(290 601)					(293 719)		(293 719)
Dividend payment						(455 275)	(455 275)		(455 275)
Employee Share Ownership Program implementation	7 221	267 160					274 381		274 381
Employee Share Ownership Program option value		62 819	(62 819)				-		-
Own shares transferred to ESOP	5 112	(5 112)	-				-		-
Cash transferred to ESOP		(100 000)					(100 000)		(100 000)
Non-controlled ESOP participation		575 020	(575 020)				-		-
Receivable from ESOP		6 618					6 618		6 618
Recognition of share benefits against profit or loss			261 274				261 274		261 274
Transfer between capital element		(106 871)	106 871				-		-
Aggregate amount of rounding difference						2	2		2
Comprehensive income					4 906 630	5 855 184	10 761 814	2 266	10 764 080
12.31.2021	242 235	5 375 369	(206 875)	-	5 306 431	8 282 127	18 999 287	10 031	19 009 318
Implementation of employee share award through shares	16	2 645					2 661		2 661
Capital increase through private placement	6 815	1 129 927					1 136 742		1 136 742
Dividend payment (approval)						(1 996 146)	(1 996 146)		(1 996 146)
Capital movements related to the Employee Share Ownership									
Program (ESOP)									
Cash transferred to ESOP I.			(300 000)				(300 000)		(300 000)
Cash transferred to ESOP II.			(1	L 136 742)			(1 136 742)		(1 136 742)
Receivable from ESOP		2 063				(2 874)	(811)		(811)
Dividend paid to ESOP		63 145					63 145		63 145
Recognition of share benefits against profit or loss			184 073				184 073		184 073
Fe-Group Zrt. acquisition	***************************************		***************************************					***************************************	
Equity of non-controlling interest							-	119 520	119 520
Aggregate amount of rounding difference		(1)				(2)	(3)	-	(3)
Comprehensive income					(3 237 186)	12 887 893	9 650 707	(44 602)	9 606 105
12.31.2022	249 066	6 573 148	(322 802) (1	l 136 742)	2 069 245	19 170 998	26 602 913	84 949	26 687 862

The notes constitute an integral part of the financial statements.

Negative values are denoted by parentheses.

The amount of issued capital is different from the value registered at the registry court. Differences are presented in Note 21 to the Separate Financial Statements.

## II General information, significant accounting policies and the basis for the preparation of the financial statements

#### II.1 Statement of IFRS compliance

The management declares that the consolidated financial statements for the year 2022 were prepared in accordance with the International Financial Reporting Standards as adopted by the EU, based on the management's best knowledge, providing a true and reliable picture of the assets, liabilities, financial situation of the Group as an issuer, as well as of its profit and loss. Furthermore, the management declares that its consolidated financial statements for the year 2022 provide a true and fair view of the situation, development and performance of the issuer, outlining main risks and uncertainties. The management made this declaration in full awareness of its responsibility.

#### II.2 The activity of ALTEO Group

By today, the ALTEO Group, founded in 2008, has become an acknowledged comprehensive energy service provider in Hungary. The shares of the Company, having entered the Budapest Stock Exchange in 2010, have been listed on the Equities Prime Market of the BSE since 2018, but ALTEO is a member of the Hungarian stock exchange through its corporate bonds as well.

The corporate group is an energetics service provider and trading concern that represents a modern approach and is in Hungarian ownership. Its business activity covers energy production based on renewable energy carriers and on natural gas, energy trading, as well as personalized energy services, development projects and maintenance for corporate entities.

The company group considers spreading renewable resource-based electricity production in Hungary a priority task. Accordingly, we are striving for the development of an energy portfolio which strikes a careful balance between relying on renewable energy and small power plants burning hydrocarbons, as well as combining them with cogeneration technologies to achieve even higher efficiency. We are building a client-oriented, reliable and flexible energy trading business to provide assistance to small, medium and large corporations in our clientele in energy management, therefore minimizing environmental burdens and costs.

Our strategic goals are closely linked to our core values. When compiling our portfolio, our endeavor was to become a decisive energy service provider on several fronts through the optimal application of both wholesale and retail energy trading, decentralized energy production and efficient energy management. This way we provide our customers and partners with high quality and innovative services, and produce sufficient yields to our shareholders.

Global energy market trends have changed in recent years: decarbonization has become a priority, decentralization in energy production continued; innovative technologies emerged in the energy industry as a result of digitalization. ALTEO not only intends to become a competitive market actor, but also wishes to take the lead in the transformation of the energy market.

Its 2022 results confirmed ALTEO's strategy and the successful investments of the past period. ALTEO's profitability was only moderately affected by the COVID epidemic compared to other more procyclical

sectors due to the risk management measures taken by the company and the fact that the negative impact of the epidemic was far outweighed by the excellent results achieved with other activities.

The outstanding performance of the virtual power plant in charge of heat and electricity generation has been positively impacted by the 18MW expansion of the power plant portfolio's gas engine capacity in 2020. In 2021 prices in the global market increased significantly, which also affected the Group's profitability. The Retail segment closed with an outstanding, record profit, reflecting the impact of rising global prices.

The results achieved in 2022, although partly stemming from one-off events, are good feedback to ALTEO's management and demonstrate that the strategy presented earlier and revised in early 2022 is working. Environmental and social sustainability continues to have a crucial role in our strategy.

#### II.3 ALTEO Group

#### II.3.1 Group members, group structure

The Group consists of ALTEO Nyrt. (Parent Company) and the subsidiaries. The Group includes all entities which are directly or indirectly controlled by the Parent Company. In the Group, control is exercised based on ownership share.

The Group's Parent Company is ALTEO Energiaszolgáltató Nyilvánosan Működő Részvénytársaság, a company established (on April 28, 2008) under Hungarian law as governing law. As of September 6, 2010 the company was listed on the Budapest Stock Exchange.

The publicly issued shares of the Company are quoted on the Budapest Stock Exchange; the closing rate of the shares on the last trading day of 2022 (on December 30) was HUF 3200, the annual trading volume in 2022 amounting to 2,386,394 shares in the value of HUF 6,111 million.

Registered office and center of operations of ALTEO Nyrt.: H-1033 Budapest, Kórház utca 6-12.

Registered core activity of the Parent Company: Engineering activities and related technical consultancy (Hungarian NACE 7112).

The majority shareholder of ALTEO Nyrt. is Wallis Asset Management Zártkörűen Működő Részvénytársaság (H-1055 Budapest, Honvéd utca 20, company registration number: 01-10-046529).

The Group's ultimate Parent Company was WALLIS PORTFOLIÓ Korlátolt Felelősségű Társaság (H-1055 Budapest, Honvéd utca 20, company registration number: 01-09-925865) as at December 31, 2022. The shareholders of this entity are all private individuals.

Ownership structure of the Parent Company based on the share register as at December 31, 2022:

Present shareholders of the Company	Face val	ue (HUF	Ownership	ratio (%)
based on the share register as at	2022	2021	2022	2021
Wallis Asset Management Zrt. and its	128 475	153 436	51,57%	63,32%
subsidiaries	126 475	155 450	31,37%	03,3270
Consortium led by	24 888		9,99%	
MOL RES Investments Zrt.	24 000	1	9,99%	-
ALTEO ESOP Organization	14 478	5 967	5,81%	2,46%
Members of the Board of Directors,				
the Supervisory Board and the Executive	11 429	11 564	4,59%	4,77%
Board				
Own shares	78	94	0,03%	0,04%
Free float	69 795	71 269	28,01%	29,41%
TOTAL	249 143	242 329	100,00%	100,00%

The ALTEO Group's organization and structure on the reporting date which include the companies with respect to which the turnover data of the current period and the balances of the statement of financial position closing the current period were filtered:

Energy services	Energy trading	Energy production and Virtual power plant			
Alte-A Kft. 100% Tisza-WTP Kft. 100% Alteo-Go Kft. 100 %			Alteo-Depónia Kft. 100%	Energigas Kft. 1%	
Alteo	Alteo	Sinergy	Domaszék 2MW Kft. 100%	Monsolar Kft. 100%	Alteo-Therm Kft.
Energiaszolgáltató Nyrt.	Energiakereskedő Zrt. 100%	Energiakeresked ő Kft. 100%	Euro-Green Energy Kft. 100%	Sunteo Kft. 100%	100%
	i i i		Pannon Szélerőmű Kft. 100%		
FE-Group Invest Zrt. 75.1%			Sinergy Energiaszolgáltató, Beruházó és Tanácsadó Kft. 100%		
ECO-FIRST Kft. 66.67%	i ! !				

#### Disclosure on Subsidiaries

Name of companies in Group		Note Registered office	Activity		Legal title	Rate of influence		Amount of equity (HAS) HUF thousand	Amount of revenue (HAS) HUF thousand
				date		12.31.2022	12.31.2021	12.31.2022	12.31.2022
ALTEO Energiaszolgáltató Nyrt.		H-1033 Budapest, Kórház utca 6-12.	Engineering service	N/A	N/A	N/A	N/A	N/A	N/A
ALTE-A Kft.		H-1033 Budapest, Kórház utca 6-12.	property management	8.2.2011	Founding	100%	100%	10 308	-
ALTEO Energiakereskedő Zrt.		H-1033 Budapest, Kórház utca 6-12.	electricity and gas trade	12.5.2011	Founding	100%	100%	381 077	26 736 197
ALTEO-DEPÓNIA Kft.		H-1033 Budapest, Kórház utca 6-12.	electricity production	10.1.2008	Founding	100%	100%	128 083	285 101
Alteo-Go Kft.		H-1033 Budapest, Kórház utca 6-12.	electricity production, e-mobility services	5.4.2015	Purchase	100%	100%	6 215	183 545
Domaszék 2MW Naperőmű Kft.		H-1033 Budapest, Kórház utca 6-12.	electricity production (wind turbine)	12.4.2017	Purchase	100%	100%	40 903	108 147
ECO First Kft.	3	H-1033 Budapest, Kórház utca 6-12.	treatment and disposal of non-hazardous waste	6.25.2019	Purchase	66,67%	66,67%	61 328	422 312
Edelyn Solar Kft.	5	H-2183 Galgamácsa, Kiskút utca 11	business and other consultancy activities	7.21.2022	Purchase	100%	N/A	1 493	-
Euro Green Energy Kft.	1	H-1033 Budapest, Kórház utca 6-12.	electricity production (wind turbine)	5.28.2019	Purchase	100%	100%	2 061 085	2 347 073
FE-Group Zrt.	4	H-1101 Budapest, Sírkert utca 2-4	wholesale of waste and scrap, recycling	9.9.2022	Purchase	75,10%	N/A	377 789	3 880 648
ALTEO-THERM Kft.		H-1033 Budapest, Kórház utca 6-12.	heat energy production, electricity production	12.31.2009	Purchase	100%	100%	3 485 759	52 349 030
Monsolar Kft.		H-1033 Budapest, Kórház utca 6-12.	electricity production (solar power plant)	11.6.2017	Purchase	100%	100%	46 784	228 412
Pannon Szélerőmű Kft.		H-1033 Budapest, Kórház utca 6-12.	electricity production (wind turbine)	10.14.2020	Purchase	100%	100%	1 453 900	1 040 236
Sinergy Energiakereskedő Kft.		H-1033 Budapest, Kórház utca 6-12.	Electricity trading	5.4.2015	Purchase	100%	100%	596 829	56 600 995
Sinergy Kft.		H-1033 Budapest, Kórház utca 6-12.	electricity production (hydropower plant)	5.4.2015	Purchase	100%	100%	563 472	555 200
SUNTEO Kft.		H-1033 Budapest, Kórház utca 6-12.	electricity production (solar power plant)	1.30.2013	Founding	100%	100%	282 122	795 796
Tisza-WTP Kft.	2	H-3580 Tiszaújváros, Ipartelep 2069/3.	water treatment, desalinated water production	5.4.2015	Purchase	100%	100%	101 735	1 756 936

- Date of merger by absorption: 06/30/2022 Absorbed companies: e-Wind Kft., Hidrogáz Kft., Kazinc-BioEnergy Kft., Tisza-Bioterm Kft., Tisza-BioEnergy Kft.; Windeo Kft.
- 2 100% share; undertakings presented as lease assets
- The Group has a 66.67% share in Eco-First Kft., thus the share of the group in the net assets of Eco-First Kft. is 66.67%, with that, however, the Group exercises control over this company.
- The Group has a 75.1% share in FE-Group Invest Zrt., thus the share of the Group in the net assets of FE-Group Invest Zrt. is 75.1%, with that the Group exercises control over this company Date of acquisition: 09/09/2022 As a result of the acquisition, Minaqua Kft, a wholly owned subsidiary of FE-Group Invest Zrt. that was absorbed by its parent company on 01/01/2023, became part of the Group.
- 5 Purchase of the 100% business quota of Edelyn Solar Kft 07/21/2022

The laws of Hungary are to be applied to the subsidiaries of the Group. The subsidiaries pay tax in accordance with the Hungarian regulations.

The subsidiaries of the Group are also included in the consolidation of other companies.

year	Member company	Consolidating entity
2022	Tisza WTP Kft.	Mol Petrolkémia Zrt., 100% shares

#### II.3.2 Acquisitions and divestments

year	Member company	Change in participations
2021	BC-Therm Kft.	Divestment of 100% business quota
2022	Edelyn Solar Kft	Acquisition of 100% business share
2022	FE-Group Invest Zrt.	Acquisition of 75.1% participation

#### II.3.3 Transformations

#### 06/30/2022 - 'Merger of subsidiaries producing energy in wind plants'

As the next step in the process to streamline the corporate structure of ALTEO Group as announced at the extraordinary General Meeting of ALTEO Nyrt. on November 08, 2017, the Company decided on the merger by absorption of its subsidiaries operating wind power plants. In the course of the merger

- Euro-Green Energy Kft. absorbed:
  - e-Wind Kft.
  - Hidrogáz Kft.
  - Kazinc-BioEnergy Kft.
  - Tisza-BioEnergy Kft.
  - Tisza-Bioterm Kft.
  - Windeo Kft.

The mergers by absorption were concluded on June 30, 2022.

#### II.4 The basis for preparation of the financial statements

These financial statements present the financial position, performance and financial situation of the Parent Company ALTEO Energiaszolgáltató Nyilvánosan Működő Részvénytársaság and its consolidated entities (collectively referred to as: the Group). The Group first published consolidated financial statements prepared under the IFRSs in 2010.

The financial statements were prepared in accordance with the International Financial Reporting Standards (IFRSs) developed by the International Accounting Standards Board (IASB). The IFRSs were adopted by the Group as endorsed by the European Union. Where an IFRS does not provide detailed guidelines for certain rules, but the Accounting Act has such rules, the provisions of the Accounting Act shall be applied. Beside the above, the Group prepared the financial statements considering the provisions of Decree No. 24/2008 (VIII. 15.) of the Minister of Finance on the detailed regulations on information obligation in connection with the securities trade on the stock exchange.

These financial statements contain information for a comparable period. The comparable data included in the report were prepared based on the same principles as the ones applied to the data of the reporting period.

#### II.4.1 Going concern requirement

The management of the Parent Company is not aware of any information or data which would imply that the Group intends to terminate or significantly reduce its operations in the foreseeable future (within one year from the reporting date).

#### II.4.2 Preparation, approval and publication of the financial statements

The financial statements of the Group and the related business report are prepared and approved by the management of ALTEO Nyrt. acting on behalf of the Board of Directors. The Board of Directors publishes the finished financial statements and the business report and submits them to the General Meeting after having it reviewed by the Supervisory Board.

The Group publishes its financial statements at its places of disclosure.

#### II.4.3 The Group's places of disclosure

- www.alteo.hu
- e-beszamolo.im.gov.hu
- www.kozzetetelek.mnb.hu
- www.bet.hu

The persons authorized to jointly sign the consolidated annual report:

- Attila László Chikán (H-1144 Budapest, Gvadányi utca 15. 8. ép. B. Iház. fszt. 2.) member of the Board of Directors, CEO
- Zoltán Bodnár (H-2045 Törökbálint, Honfoglalás utca 12.) Deputy CFO.

The person commissioned to control and lead the auditing tasks in accordance with Section 88 (9) of Act C of 2000:

Anita Magdolna Lénárt (registration number: 186427).

#### II.5 Significant accounting policies

#### II.5.1 Presentation of the financial statements

The Group prepares consolidated financial statements involving its controlled entities and the Parent Company (hereinafter: financial statements). The Group's financial statements are comprised of the following (parts):

- consolidated statement of income
- consolidated statement of financial position

The Group has decided to present the statement of income and the statement of other profit or loss in separate statements.

consolidated statement of other comprehensive income

Other comprehensive income includes items which increase or decrease net assets (i.e. the difference between assets and liabilities) and such decrease may not be recognized against any asset, any liability or profit or loss, but instead change an element of equity directly in respect of the broadly defined performance of the Group. Other comprehensive income does not include, among others, equity transactions which result in a change in the available equity and transactions conducted by the Group with the owner acting in its capacity as owner.

- consolidated statement of changes in equity;
- consolidated Statement of Cash Flows
- notes to the consolidated financial statements.

#### Management report

In the context of the financial statements but as a separate document, the Group prepares its *Management Report* in accordance with the disclosure requirements relating to publicly traded securities.

#### II.5.2 Currency, accuracy and period of the presentation of the financial statements

- The reporting period and the fiscal year of the Group is identical with the calendar year.
- The reporting date of the report is December 31.
- The functional currency of the reporting Group is the Hungarian forint.
- The presentation currency of the report is the Hungarian forint.
- Indicated as: HUF; the figures displayed are in thousand HUF unless otherwise indicated.
- The foreign currency relevant to the Group is the Euro. Foreign exchange rates:

Currency	2022.12.31	2022 average	2021.12.31	2021 average
euro (EUR)	400,25	391,33	369,00	358,53

#### II.5.3 Decisions regarding presentation

#### Changes in comparative data

The previous IFRS consolidated financial statement of the Group was drawn up for the fiscal year of 2021. The consolidated financial statements contain one set of comparative data, except when the figures for a period had to be restated or when the accounting policies had to be amended. In such cases, the opening figures of the statement of financial position for the comparative period are also presented.

In the event that an item needs to be reclassified for presentation purposes (e.g. due to a new line in the financial statements), the figures for the previous year are adjusted by the Group so as to ensure comparability.

At the time of preparation of the report on 2022, there were no changes in comparative data.

#### **Determining the structure of the Group**

#### (i) Subsidiaries

Starting from 2014, consolidation has been performed by the Group in accordance with the provisions of IFRS 10. Before preparing financial statements for each period, the Group verifies whether

- it still has control over the entities which were previously in the Group;
- it acquired control over any new entities.

If the existence of control is established, then that unit is consolidated regardless of its legal form (full consolidation). Consolidation is to be performed using the acquisition method.

The Group's ability to control means (after the effective date of IFRS 10) that it is able to direct the subsidiary (has power over it), it has exposure, or rights, to variable returns, and is able to determine the use of such variable returns. Rights existing as at December 31, 2022 that were exercisable at that time or convertible to voting rights and provided substantial rights (i.e. actually provided control and there were no limitations which could restrict the exercise of such rights) were considered by the Group for the purpose of determining the extent of such control.

Control (power) is assessed based on the following factors which are usually indicators of control. These factors shall be assessed in their entirety and conclusion shall be derived by examining the factors together, not separately:

- Any member of the Group or the Group collectively holds 50% of voting shares or initial
  contributions plus one vote and there are no express agreements that would restrict the Group
  when voting. Where a subsidiary entity which is not wholly owned possesses a share in another
  entity, such share is considered in its entirety when determining the full extent of the share
  (second-tier subsidiaries and below).
- If any member of the Group exercises the right to appoint senior executives (senior executives include managers, as well as members of the Board of Directors and the CEO).

- If there is an agreement which provides conclusive evidence that the Group is able to make significant decisions in respect of a given entity by itself.
- If there is an entity whose assets or capacities are fully and consciously allocated by the Group. Control is not deemed to exist if this situation arises but not as a result of the Group's conscious decisions.

Control is not deemed to exist by the Group if the Parent Company has a share of over 50% in an entity but operates the assets of that entity at the specific direction and on behalf of someone else, or if the capacities of that entity are fully allocated by someone else. The net assets of such entities are treated by the Group as if such assets were leased to someone else (IFRS 16), which means that these entities are not consolidated.

The ability to control is not deemed by the Group to exist if such control is only on someone else's behalf in such a way that the controlling entity (apparent parent company) does not bear any risks in connection with the controlled entity.

Entities which are insignificant and subsidiaries whose operations are different from the Group's scope of activities are not exempted from consolidation by the Group.

The reporting date of the subsidiaries' financial statements was the same as the Parent Company's reporting date, and the accounting policies adopted by the subsidiaries were identical to the Parent Company's accounting policies. The accounting policies of the entities which have recently joined the Group have been harmonized with the Group's accounting policies and accounting policies have been developed in connection with the newly introduced activities and accounting events.

#### (ii) Associates

Associates are presented by the Group using the so-called equity method. The compensation paid for the share is recognized by the Group at initial recognition as the initial value. If the amount paid for the share exceeds the fair value of the net assets, then this difference is treated by the acquirer as goodwill in such a way that this difference is not shown in a separate line in the statement of financial position; instead, the amount will be the same as the value of the share. Any negative difference is immediately credited by the Group to profit or loss as negative goodwill.

Subsequent to initial recognition, the part proportional to the comprehensive income for the current year is recognized by the Group as an increase or decline in the value of the share. The effect of the change is recognized by the Group in a separate line in the statement of profit or loss and other comprehensive income (share of profit of associate) up to the part which is derived from net profit or loss. Any change in the net assets of the associate against other comprehensive income is presented by the Group in other comprehensive income, also in a separate line (share of other comprehensive income of the associate).

Should the value of the share turn negative as a result of the year-end valuation, then a liability arising from this position is recognized by the Group only if it is subject to a legal or constructive obligation to

meet its liability. If no such obligation exists, then the Group merely discloses the value of unrecognized loss.

In the statement of financial position, balances with entities of the Group are not eliminated, but the part of the profit recognized by associates that has an effect on the comprehensive income and is attributable to the Group, need to be eliminated proportionally. Goodwill arising with the acquisition of these investments will not be recognized separately, but will be included in the value of the share.

#### **Definition of segments**

The Group discloses operating segment information in the notes to the financial statements. Operating segments are determined in accordance with the strategic expectations.

(iii) Activity based segments

The activity of the ALTEO Group can be classified in the following main groups (segments):

Description of segment	Segment activity
Energy Trading	Retail trade in electricity and gas
Renewables-based energy production	Energy production of renewable solar, wind and hydropower plants.
(formerly: 'Subsidized' Electricity Production – 'KÁT')	(formerly: Electric power production of power plants producing for the subsidized KÁT or METÁR system (utilizing renewable energy).
Heat and electricity production and management	Regulated heat and electricity production
p	(formerly: Market-based heat and electricity generation,
(formerly: Market-based heat and electricity generation)	including the portfolio performance of the Virtual Power Plant.)
Energy services	Operation, maintenance of energy generating assets and construction-installation activity.

The principle of identifying segments is the formation of segment units by differences in risks and business models.

These activities are monitored by the strategic and operational decision-makers. The content and name of the single segments is continuously tracked by the management of the Group and is also clarified by the management of the Group as necessary. Since the management does not review the assignment of assets and resources to specific segments, the segment level breakdown of assets and resources is not published.

#### (iv) Geographic segments

The activity of the Group is limited to Hungary only, the management did not consider it necessary to establish regional segments for the area of the country.

#### II.5.4 Principles for performing consolidation

#### **Treatment of business combinations**

Business combinations include cases where the Group acquires control over a new entity and the goal of the transaction is to acquire the business operations of the acquiree and not only its assets. The acquisition of control is recorded as of the day after which any of the circumstances that result in the entity being treated as a subsidiary apply.

The value of goodwill or negative goodwill is determined for the date of the business combination. This value is the difference between the fair value of the assets transferred in return for the share (the consideration) and the fair value of the share of net assets acquired. The consideration includes previously held shares in the entity.

The consideration includes the following:

- money paid or due;
- the fair value of the stocks issued by the acquirer in relation to the combination (the fair value is derived from the stock price at the date of issue);
- the fair value of other assets transferred (reduced by any liabilities transferred);
- the fair value of any contingent consideration, i.e. the part of the consideration which is payable or refundable if certain future events occur (or do not occur).

If the actual amount transferred (returned) is different from the estimated value of the contingent consideration, then such difference is recognized by the Group in profit or loss in the period in which the value of the difference can be calculated.

#### Determining the acquired net assets

The assets and liabilities acquired as part of the business combination are measured at the fair value as at the date of the combination. The principles for determining fair value are described in the chapter on fair value. During valuation, assets and liabilities which are not included in the acquiree's separate financial statements but need to be recognized under the standards are recorded in the statement of financial position. In particular, this includes internally-generated intangible assets and owned by the acquiree; in addition, any contingent liabilities of the acquiree as at the date of the business combination are recognized (at fair value) as liabilities, regardless of the fact that these may not be recognized as liabilities in separate financial statements under IAS 37.

#### Goodwill

The difference between the consideration paid for the acquired subsidiary (cost of control) and the net assets acquired is recognized by the Group as an intangible asset which cannot be amortized,

provided that such difference is greater than zero. If the value of the goodwill is negative, the procedure to be adopted is as follows:

- an organization that is different from the one that performed the original calculation (or, if none is available, a different person within the organization) recalculates the value of goodwill (does calculations and reviews the valuation, focusing on the undervaluation of liabilities and overvaluation of assets) and makes adjustments as required;
- if the result of the calculation is still a negative value, then such difference is credited to profit or loss in one lump sum as profit on a "bargain purchase" from the Group's perspective; such profit is attributable to the shareholders of the acquirer.

#### Measurement period

Determining the fair value of the assets acquired may take a long time. In accordance with the provisions of IFRS 3, the value of net assets acquired as well as the resulting goodwill or negative goodwill are finalized by the Group within one year from the date of acquisition (measurement period). The value of net assets and goodwill (negative goodwill) is recognized by the Group in the financial statements issued in the measurement period at a value that is based on its best estimate at the time of issue; however, such estimate may change considerably during the measurement period. In accordance with the rules under IFRS 3, these changes are treated by the Group not as corrections, but as adjustments relating to the measurement period. No such change happened in the current year. Note IV.32 contains further details on the acquisitions.

#### Impairment of goodwill

The Group recognizes goodwill when it participates in a business combination as a buyer and the value of assets handed over in order to obtain control (including the value of liabilities accepted from former owners) exceeds the fair value of its net assets concerning the purchased group. The Group assigns it to the cash-generating unit (Cash Generating Unit – CGU) and tests it every year whether the goodwill became impaired. In the course of the impairment test of the goodwill the recoverable amount of the CGU must be compared to the carrying amount of the CGU. If the recoverable amount is smaller than the carrying amount of the CGU then – if there are no clearly damaged assets – the goodwill must be written off first. The goodwill must not be reversed later. The recoverable value of CGU is the greater one of the value in use and the fair value less point-of-sale costs.

#### <u>Treatment of non-controlling interests (NCI)</u>

The net assets (assets and liabilities) of non-controlled interests are recognized by the Parent Company in their entirety. However, only the part of consolidated equity which is held after the acquisition and attributable to the Group is recognized by the Group as equity attributable to the Parent Company.

The value of the net assets of the subsidiaries attributable to non-controlling interests is recognized by the Group separately, in one line, as non-controlling interest. The non-controlling interest is part of the equity not attributable to the owners of the parent company.

Non-controlling interests are recognized by the Group in proportion to net assets (at carrying amount) at each reporting date and are not re-measured at fair value at the end of each reporting period.

#### Changes in the structure of the Group (in respect of existing shares)

In the event that the Group sells a part of its share in a subsidiary, the following procedure must be used:

- if control is retained (the entity remains a subsidiary), then the difference between the change in non-controlling interest and the selling price (compensation) is accounted for in equity (no profit or loss is realized) and is recognized separately as a transaction with owners in the statement of changes in equity;
- if control is lost, then the difference between the value of the derecognized net assets and the selling price (compensation) is recognized in the consolidated financial statements as profit or loss. Any share that is retained is measured at fair value as at the date on which control is lost and shown as associate or financial instruments.

If the Group acquires an additional share in an entity in which it already has a share, and

- if control is not obtained even after the increase in its share, then the Group continues to account for its share in the relevant entity as a financial instrument or associate;
- if control is obtained as a result of the increase in share through the transaction in question, then the Group applies the rules if IFRS 3 to this step, consolidates the assets and liabilities of the relevant entity and recognizes goodwill or negative goodwill according to the provisions of the standard;
- if a share is increased in such a way that the entity associated with the share was already controlled by the Group before the increase, then the Group reduces the amount of non-controlling interests and the difference between this reduction and the compensation received is recognized directly in equity as a transaction of owners; no profit or loss is recognized with respect to these transactions and the value of goodwill (negative goodwill) remains unchanged.

#### **II.5.5** Transactions with owners

No profit or loss or other comprehensive income may be realized with respect to transactions with shareholders of the Parent Company in which the other counterparty is the Group. This rule is applicable to transactions where *the parties involved in the transaction acted in their capacity as members or determined the terms of the transaction with a view to their capacity as members.* Such items are accounted for directly in equity as dividend payment or additional capital contribution (designated as a transaction with owners).

Besides the above the Group recognizes the difference between the value of the share recognized among non-controlling interests and the value of the capital increase in the case of ownership share obtained through contribution among the Transactions with owners.

#### II.5.6 Dividends

At its annual General Meeting, the Parent Company may decide on the payment of dividends. Dividend is paid only on the Company's registered, dematerialized ordinary "A" series shares with a face value of HUF 12.5, recorded with the identifier HU0000155726ISIN – excluding the treasury shares held by the Group, as well as other shares that do not entitle their holders to dividends pursuant to Section 3:298(3) of the Civil Code.

#### II.5.7 Accounting policies relating to the statement of profit or loss

#### Revenues

The Group accounted for its revenues in accordance with the rules of IFRS 15.

IFRS 15 established a unified model for revenues originating from contracts. With the help of the unified five step model the standard determines when and in what amount do revenues have to be recognized. This standard states explicit expectations for the situation when several elements are transferred to the customer at the same time. IFRS 15 describes two methods for timing the recognition of revenue: revenue accounted for at a given time and during a given period. The IFRS 15 standard also creates theoretical rules concerning what happens with the costs in connection with acquiring and providing — not recognized elsewhere — the contract. The standard does not contain revenue recognition rules for the financial instruments; those will be settled in IFRS 9.

According to the IFRS 15 standard, revenue elements shall be accounted for in accordance with the termination of performance obligations. Performance obligations shall be considered as terminated when an entity transfers the control over the goods or services to the buyer. Revenues must be accounted for when the Company realized them — that is, if the Company contractually performed towards its customers and the financial settlement of the claim (the realization of the economic advantage in connection with the transaction by the company) is likely, and the amount of that and the related costs can be adequately (reliably) measured.

#### Items collected on behalf of other entities and to be recharged later, and excluded from revenues

The Group does not recognize items collected on behalf of other entities to be recharged later as part of revenue because the Group has no control over these items. The Group identified the following as such items:

Name	Content of item	
Value added tax	Value added tax within the meaning of Act CXXVII of 2007.	
Energy tax	The tax within the meaning of Act LXXXVIII of 2003 on Energy Tax.	
Excise duty	The tax within the meaning of Act LXVIII of 2016 on Excise Duty.	
Electric power	Distribution fees within the meaning of Item c) of Section 142 (1) of Act LXXXVI	
system usage fees	of 2007 on electricity:	
	the distributor's base fee, the distributor's performance fee, the distributor's	
	traffic fee, the distributor's reactive energy fee, the distributor's loss fee and	
	the distributor's schedule balancing fee.	

XXVI of 2007 on industry, the fee and the related
•
an Hydrocarbon nip contribution to the provisions ing of imported Act XXVI of 2006
one in the same isk arises on the ne in an "agency
nip to t ing Act one isk ne

#### **Customer contracts**

In connection with the customer contracts, the Group applied the 5-step model specified in the standard. In most of the existing contracts, the date of performance is not different from the billing period, therefore, the realization of the revenues is not different from the actual billing. Regarding contracts where several elements are transferred to the buyer at the same time or as recognized revenue for a period, the Group performs the realization of the revenue – the allocation to contractual elements or periods – by taking into consideration the underlying economic content. The following contracts or contractual elements are included in this category:

- General construction-installation contracts: In the case of general construction-installation contracts, revenues are accounted for depending on the stage of completion of the project in question. The determination of the stage of completion shall be performed proportionately to the ratio of any actually occurred costs to the total planned costs. If, in the case of the project as a whole, a loss may be expected, that expected loss must be accounted for immediately. All the estimates concerning the revenues accounted for must be prepared considering all the information that is available at that moment. If the amount of the planned (expected) profit changes in the course of a given project, then it involves the adjustment of the revenues accounted for. If a given project is expected to generate loss, then accounting for the loss in full becomes necessary in the earliest period when the related information becomes available the first time. Estimates concerning the revenues accounted for must be prepared considering all the information available at the time of publishing the report in question.
- The overhaul component of **flat-rate operation and maintenance contracts** (at present, this is relevant only in the intra-Group contract cases): For the appropriate operation of certain

pieces of power plant equipment (e.g. gas turbines, gas engines etc.), overhaul repairs are required at predetermined intervals. If an operation and maintenance contract concluded with an external party contains such a periodical element, the proportion of the related revenue must be separated and shall be realized against the respective costs.

• 'Take-or-pay component in energy retail contracts: Certain energy trade contracts may contain a provision determining that the consumer shall pay the contractual amount for the allocated reserve even if it was not consumed. If it can be safely assumed that the Group is entitled to such revenue and that revenue is realizable (enforceable), then that revenue must be settled. In the case of the Group, according to market experience, no such realizable revenue is available.

According to the opinion of the Group's management, the revenues to be settled do not differ from the invoiced amounts in the case of the following contracts:

- Energy retail transactions: Invoicing (settlement invoice) takes place on the basis of actual consumption.
- Energy wholesale transactions: The settlement takes place according to the contractual terms.
- Energy regulation, energy production: The settlement takes place on the basis of actual production.
- Open-book accounting: The settlement takes place for a given period on the basis of cost elements accepted by the parties.

The Group performs individual assessments and investigations of its buyers' contracts, with the exception of the retail business. Due to the individual character of the contracts, the portfolio method is not applicable, either to the contract portfolio or any part thereof.

Wherever a contract or a contractual element contains a significant financing element which is more favorable than the market practice, with the deferral of payment exceeding one year, then that financial component must be recognized separately. In such cases, only the present value of the invoiced consideration can be accounted for as revenue.

If, in connection with a long-term contract, costs directly related to that contract incur where the return is guaranteed by the contract for the full contractual period, these costs shall be recognized as assets related to that contract and amortized over the term of the contract. Such elements may include various legal, intermediation and contingency fees.

The Group presents any proceeds from leases strictly related to its core activities as revenues.

#### **Expenses related to operation**

In line with the presentation principles of the total cost method, non-finance expenses are to be classified as follows:

- material expenses;
- personnel expenses;
- depreciation and amortization.

If a specific transaction belongs to the scope of a specific IFRS, then its recognition takes place in accordance with that standard

#### Changes in the inventory of assets produced by the Company

The Group develops industrial equipment and facilities as well as control technology equipment, which are presented as assets produced by the Company.

#### Changes in the inventory of stocks produced by the Company

Expenditure allocated to the production of industrial equipment and facilities developed by the Group for third parties is presented as inventories until their delivery. From the perspective of heat and electricity produced by the Group, storage does not apply.

#### Other revenues and expenses

Other income recognized by the Group includes the consideration for sales that cannot be classified as revenue, as well as any income that cannot be considered finance income or an item increasing other comprehensive income. Other expenses include those that are directly related to operations and are not classified as financial expenses or do not reduce other comprehensive income. Other income and other expenses are recognized by the Group in the statement of profit or loss as net figures.

#### GHG emission allowance / revenue from sales of CO2 quota

The Group is allowed to sell its EUA quotas (emission allowances) under certain conditions. The profit on such sales is recognized as other income.

#### Finance income and expenses

The Group accounted for its finance income and expenses in accordance with provisions of IFRS 9.

Dividend income and interest income not eliminated upon consolidation are recognized as finance income. Interest income is accounted for in a pro-rated manner and dividend income may only be recognized if a final decision on dividend payment has been made by the entity disbursing such dividend. Interest expenses are calculated using the effective interest rate method and are classified as financial expenses. Exchange differences on foreign currency items (if not a part of other comprehensive income under IAS 21 — The Effects of Changes in Foreign Exchange Rates) are recognized by the Group in financial income. The Group shows financial income in its statement of profit or loss and other comprehensive income on a net basis.

#### Income tax expenses

The following are recognized as income tax:

- corporate tax (Act LXXXI of 1996 on Corporate Tax and Dividend Tax)
- income tax on energy suppliers (Act LXVIII of 2008 on Enhancing the Competitiveness of District Heating Services)
- local business tax (Act C of 1990 on Local Taxes)
- innovation contribution (Act LXXVI of 2014 on Scientific Research, Development and Innovation)

#### **Offsetting**

In addition to the requirements under IFRS, the impact of a transaction is recognized in the Group's financial statements on a net basis if the nature of the given transaction requires such recognition and the item in question is not relevant to business operations (e.g. sale of a used asset outside business operations).

#### Use of the EBITDA in the ALTEO Group

To facilitate the assessment of profit or loss, the Group management discloses the EBITDA figure with the content defined by the Group. The method of EBITDA calculation is presented below:

**EBITDA** = Net profit or loss +/- the following items:

- + finance income
- + Income taxes

Depreciation, amortization

Impairment of goodwill

where the Group modifies the net profit or loss with the following items:

<u>Finance income</u>: the Group adjusts the net income with all the items in the finance income (effective interest, exchange rate differences, etc.) so the Group fully neutralizes the effect of the finance income when calculating this indicator.

<u>Income taxes</u>: income taxes in the net profit or loss (current and deferred taxes alike) are neutralized by the Group when calculating the indicator.

<u>Depreciation and amortization:</u> the depreciation, amortization of assets belonging under IAS 16, IAS 40 and IAS 38 and assets recognized at the Group as assets and given to operating lease or concession is eliminated when calculating the indicator (they are "given back"). The non-systematic decrease of such assets (typically: impairment) is adjusted by the Group retroactively, similar to depreciation and amortization. (We do not adjust the impairment of other assets, e.g. financial instruments when calculating the indicator.)

#### EPS – earnings per share the shareholders are entitled to

When calculating earnings per share the "net profit or loss concerning the owners of the Parent Company" are divided for the shares in circulation. When calculating the diluted EPS indicator all the diluting factors (e.g. shares bought back, issued options, etc.) shall be considered.

## II.5.8 Accounting policies relating to the statement of financial position and the recognition and measurement of assets and liabilities

#### **Property, plant and equipment**

Only assets which are used in production or for administrative purposes and are used for at least one year after commissioning are classified by the Group as property, plant and equipment (PPE). In terms of their purpose, the Group makes a distinction between production and non-production (other) assets.

The initial carrying amount of an asset comprises all items which are related to the purchase or creation of the given asset, including borrowing costs (for details, see the accounting policy on borrowing costs).

If an asset needs to be removed or demolished at the end of its useful life (or if the given asset is no longer used, it is sold or abandoned), then the costs incurred to retire it (Asset Retirement Obligation or ARO) are added to the initial value of the asset and a provision is recognized in this respect, given that the Group has at least a constructive obligation for the retirement. No provisions are made for ARO is the estimated expense of deconstruction is not significant, that is, it remains under HUF 500,000. Assets that belong together must be reviewed as a group and if the decommissioning costs of a group of assets that belong together is significant in total, then provisions must be made for ARO concerning the group of assets.

The Group estimates the ARO using a percentage coefficient between 0% and 10%. The Group used a discount rate of 8.57% for discounting in 2022.

The discounted liability is increased each year, taking into account the passing of time (unwinding of the discount) and future changes in the estimation of unwinding costs. The increase in the liability arising from the unwinding of the discount is accounted for as interest expense.

The Group uses the component approach, which means that the parts of a physically uniform asset which have different useful lives are treated separately, mainly in the case of production assets.

Fixed assets are measured subsequent to initial recognition using the cost model (initial value reduced by accumulated depreciation and accumulated impairment losses).

The depreciable amount is the initial cost reduced by the residual value. Residual value is determined if its amount is significant. Residual value is equal to the income that can be realized after the asset is decommissioned, reduced by the cost of disposal.

Depreciation is calculated on the basis of the depreciable value for each component.

The Group uses the hours of service for power plant equipment and the straight-line depreciation method for all other assets. The following depreciation rates are used for assets:

Asset group	Extent of depreciation
Land	non-depreciable
Buildings	1 – 6%
Power plant equipment	1-20% / or proportionate to production
Waste utilization equipment	1 – 20%
Non-production machinery	14–33%
Office equipment	14–50%

The Group reviews the useful life of each component and determines whether the asset can be utilized during its remaining useful life and whether the residual value is realistic. If not, then the depreciable amount and/or the residual value are adjusted for the future.

The value of a fixed asset is increased by significant repair projects which involve substantial cost and occur regularly but not every year. These projects are treated by the Group as a component of the given asset and its useful life is aligned with the next (expected) occurrence of such projects.

Income from the sale of a fixed asset is recognized among other items, with the remaining carrying amount of the asset deducted. Expenses arising upon the scrapping of fixed assets are also recognized among other items. Only expenses are accounted for in this case and no income.

For the presentation of Fixed assets, see Chapter IV.9 Fixed assets and intangible assets below.

#### Description of the accounting policy regarding investment property

The Group owns no investment property.

#### Other intangible assets and goodwill

The Group determines whether any of its intangible assets have indefinite useful lives. Goodwill is classified as an asset with an indefinite useful life; such items arise upon consolidation.

The Group performed development activities concerning the production of other intangible assets that meet the recognition requirements of IAS 38 in the year 2017 the first time. In the opinion of the management of the Group, know-how that can generate income may be realized as the result of the development activity. Costs incurred in the course of the development project are recognized among intangible assets. If no asset could be produced as the result of development that meets the relevant requirements of IAS 38, recognition of impairment becomes necessary.

The initial value of intangible assets is determined using the method described in the case of fixed assets.

Intangible assets with indefinite useful lives are not amortized; instead, they are subject to impairment testing in each period or when there is an indication of impairment (see impairment losses).

For all other intangible assets, the existence of any contractual periods which restrict the use of such rights must be considered. In such cases, the depreciation period may not be longer (though it may be shorter) than this period. By default, the term of the contract is accepted as the useful life.

For software and other similar intangible assets, amortization rates of 20% to 33% are used. Subsequent to initial recognition, intangible assets are uniformly measured using the cost model. The residual value of intangible assets is considered zero, unless proven otherwise.

The Group has identified the acquired KÁT eligibility of the acquired KÁT permit holders as an asset The Group amortizes KÁT permits in proportion to production until the expiry of the KÁT permit. The KÁT permit gives the right to the Group to put the production of certain power plants to the state (the state is obligated to buy at a guaranteed price). KÁT permits connected to projects developed internally cannot be recognized with values.

#### **Operation contracts (IFRIC 12)**

Accounting for concession assets according to the IFRIC 12 standard: The Contracts for district heat production, investment and long-term heat supply with the entity under service obligation as of the inclusion in consolidation of the heating power plants of the Group in Kazincbarcika, Tiszaújváros, Ózd, and Budapest Füredi utca are presented in accordance with the IFRIC 12 standard. At the time of purchase, no value was allocated to concession assets in the course of allocating purchase price. Accounting for revenues is performed based on the "Intangible assets" model according to the standard. The Group decided on recognition in view of the expiry of the Long-term Heat Supply Contracts, which expiry is regularly verified at the time the statement of financial position is prepared. If a contract is extended, that event increases the value of the investments made by the Group and of the concession agreement. Amortization of the concession contract is time proportionate, in accordance with the duration of the contract.

#### Rights of use, leases (IFRS 16)

Leases are contractual arrangements where the owner of an asset transfers the right to use that asset in return for a series of payments.

The IFRS 16 "Leases" standard entered into force on January 1, 2019. The Group applies the recognition exceptions provided by IFRS 16 for short-term leases and low value assets (below USD 5,000). No right-of-use asset and associated liability are recognized for leases where the indefinite duration and the related contractual termination conditions, or the absence of a fixed fee element, do not permit such a determination.

The leasing component must be separated in the case of complex sales or supply contracts where one of the contractual elements meets the standard's conditions.

For the initial recognition of a lease, in the case of establishment of the value of the right of use and the obligation, the existing comparative data of the ALTEO Group must be used when determining the market interest rate. If such data are not available, the statistics published by the Central Bank of

Hungary shall be taken into account. The right-of-use asset is amortized taking into account the same useful life as the lease term.

For contracts with a term of more than 12 months and high value, the initial cost of the right-of-use asset is determined by the Group at the discounted present value of payments due for the remaining lease term. For establishing the market interest rate the Company used the statistics published by the Central Bank of Hungary.

Leases and agreements that qualify as leases

The Group records assets and asset groups for which it transfers the right to use such assets and asset groups to other parties based on a contractual relationship and, at the same time, transfers control over such assets or asset groups. The latter means that, for the given asset or asset group

- the entire capacity is used by that other party;
- essentially all of the outputs are obtained by that other party;
- that other party has physical access;
- and the Group is essentially unable to change this situation or any change would be completely irrational from an economic perspective.

In such situations, in accordance with the provisions of IFRS 16 (formerly: IAS 17 and IFRIC 4), the Group does not recognize the underlying asset as an own fixed asset, but instead the contract is treated as a lease (despite the legal form) where the Group acts as a lessor in such cases.

In cases where the given asset group is organized in a separate legal entity, the subsidiary is not consolidated (i.e. individual assets and liabilities are not recognized); instead, the entire arrangement is treated as a lease contract.

Where the Group acts as a lessor, it

- recognizes the related receivable (which will first be the present value of future cash flows);
- splits subsequent cash flows into principal repayment and return using the implicit interest rate applied in the lease (the former reduces the asset, while the latter is recognized in profit or loss);
- and, if required, performs the foreign currency translation of the remaining asset according to the rules of IAS 21.

The return on the lease is recognized by the Group as revenue (in accordance with its content).

#### **Policy on borrowing costs**

In accordance with the provisions of IAS 23, borrowing costs are capitalized by the entity if the borrowing is attributable to a qualifying asset. For dedicated borrowings (those that are assigned to a specific purpose), the amount to be capitalized is determined using the effective interest rate of the borrowing. For general purpose borrowings, the capitalization rate is calculated manually.

The capitalization rate is the average of the effective interest rates of general purpose borrowings weighted by the time elapsed since the date of payment or, if later, the time elapsed since the start of capitalization and the amount of the payment.

An asset (project) is regarded as a qualifying asset (project) in the following cases:

- if a construction contract is involved that is longer than six months;
- if an asset is involved whose construction, preparation or transformation takes longer than six months (regardless of whether the asset in question is created by the Group or third parties).

The value of the given asset is irrelevant for the purpose of classification.

The capitalization of borrowing costs starts when an irrevocable commitment to acquire the asset or implement the project exists or is probable. For assets, this is usually when the cost necessary to build the asset is incurred; for projects, this occurs when the actual work begins or, if planning is also done by the Group, the start of the preparation of the plan subject to the licensing process.

The capitalization of borrowing costs is suspended if work is interrupted for a period of time that is longer than technologically reasonable.

The capitalization of borrowing costs is finished when the asset is ready or when the actual work on the project is completed or, if earlier, the asset created in the course of the project is in use or its use has been approved.

The Group discloses the capitalization rate used for determining the amount of the borrowing costs to be capitalized in the year of their capitalization, in Section IV.9.6.

#### **Accounting for government grants**

As a general rule, grants are recognized by the Group as income. Income is spread out over the periods in which the asset is used. The part that cannot be credited to profit or loss is recognized in liabilities as deferred income. Items to be credited to profit or loss are deducted from the related expenses where possible.

If a grant is related to expenses, then such grant is principally accounted for by reducing expenses. If this is not possible, it is recognized as other income.

Grants may be accounted for if

- it is essentially certain that the Group will meet the requirements for the grant, and
- it is certain that the Grant will be awarded to the Group.

In the event that a grant must be repaid subsequently, a liability is recognized when this becomes known by increasing the value of the asset or the expense.

If any advance is paid against the government grant, it must be recognized among liabilities. In the case of such a grant construct deferred income may only be recognized if the grant settlement is done.

In accordance with the above principle, the Group recognizes assets received without consideration as assets by recording deferred income (liability) against the asset (as a result, emission quotas received from the government without consideration is recognized as assets at their fair value).

#### Assets held for sale and discontinuing operations

Non-current assets whose carrying amount will be recovered principally through an imminent sale transaction rather than through continuing use are classified as assets held for sale. Assets held for sale also include so-called disposal groups which comprise assets and closely related liabilities that are expected to be disposed of subsequently as part of a transaction (e.g. a subsidiary to be sold).

This classification may be used if it is highly probable that the sale in question will be completed within one year from the date of classification and the asset or disposal group is available for immediate sale in its present condition, the activities necessary for the sale to take place are underway and the asset or disposal group is being offered at a reasonable price.

Assets held for sale are separately presented by the Group in its statement of financial position and their value is not included in either non-current or current assets. These assets are not depreciated by the Group and are measured at the lower of their cost on the reporting date and fair value less costs to sell. The resulting difference is recognized by the Group against profit or loss.

If an asset needs to be subsequently reclassified as a non-current asset due to the fact that the conditions of classification are no longer met, then after the reclassification the asset is measured at the lower of the value adjusted by the unrecognized depreciation and the recoverable amount. The resulting difference is recognized in profit or loss.

According to the provisions of the standard, the Group recognizes its discontinuing operations separately, if they are significant. It does not qualify as a discontinuing operation if the legal form of a given activity gets changed but the underlying economic content does not change significantly (e.g. the amount of heat sold earlier as "district heating supplier licensee activity" is sold later as "district heating producer licensee activity").

#### **Inventories**

Inventories are stated in the financial statements at the lower of initial recognition cost and net realizable value. Inventories are classified as inventories expected to be recovered within a year and those expected to be recovered after more than one year. Fuels are assumed to be used up within one year. The Group determines the closing value of inventories based on their average cost and the value of inventories includes all costs which are required for the use of inventories in the intended manner and at the intended location.

## **Emission allowances**

GHG emission allowance

The emission units allocated based on the National Allocation Plan (EUA) are accounted for by the Group as Current assets and assets held for sale. When determining the initial cost of emission units, the price on the date on which the units are credited is taken into account. Emission units are amortized on the basis of verified emission data at the time of use (charging the cost of revenues).

The Group records values maintained for satisfying the return obligation among short-term assets. The values to be returned within one year and received without consideration are shown at cost by the Company.

If the Company holds emission assets for trading purposes or for investment purposes, the Group subjects them to an impairment test at the reporting date. Emission units are tested by the Group for impairment at the end of each calendar year.

Emission allowances are traded on a regulated market. The Group does not participate in market trading actively with its assets received without consideration; nevertheless, it obtains any additional quota required from the market.

#### Rights related to the energy efficiency obligation scheme

According to the provisions of Act LVII of 2015 on Energy Efficiency (Energy Efficiency Act), starting from 1 January 2021, electricity traders are required to introduce programs that result in energy savings for end-users. The party subject to the obligation may fulfil its energy saving obligation either through energy efficiency investments or energy efficiency improvement measures in its own sector of activity or in another sector outside its own sector of activity, as well as through certified energy savings by other obligated parties, energy efficiency service providers that are not obligated parties or other third parties.

The volume (GJ) of the energy saved by another obligor is recognized by the Group in Inventories at cost.

## Accounting for impairment losses other than financial instruments and identifying CGUs

The Group tests its assets and cash-generating units for impairment each year.

The Group specifies its cash-generating units as follows:

- Ancillary services asset group: the most significant CGU comprising several legal entities of the Group (Alteo-Therm Kft., certain assets of Sinergy Energiakereskedő Kft. and Alteo Nyrt.) is the entirety of power plant equipment generating heat and electricity from natural gas under the AVPP.
- Renewable power generation equipment by site (sites of Sunteo Kft., Domaszék 2MW Erőmű Kft., Pannon Szélerőmű Kft., Monsolar Kft, Euro-Green Energy Kft.)
- Inorganic waste management business line (Fe-Group Zrt)

- Electromobility business line (Alte-Go Kft.)
- Business lines with no substantial assets:
  - o Retail trade (ALTEO Energiakereskedő Zrt.)
  - Renewable production management (as part of Sinergy Energiakereskedő Kft.)
  - External operation (certain assets of Alteo Nyrt.)
  - External maintenance (certain assets of Alteo Nyrt.)
  - o Project implementation (certain assets of Alteo Nyrt.)

Testing consists of two stages. The first stage is to examine whether there are signs indicating that the assets in question are impaired. The following may be signs that a given asset is impaired:

- damage;
- decline in income;
- unfavorable changes in market conditions and a decline in demand;
- increase in market interest rates.

Should there be any indication that an asset is impaired, a calculation that allows the recoverable amount of the asset to be determined is performed (this is the second step). The recoverable amount is the higher of the fair value of the asset reduced by the cost of disposal and the present value of the cash flows derived from continuous use. In the absence of more precise estimations, the cost of disposal is deemed to be 10%.

If the value in use of a group of assets cannot be determined as it does not generate any cash flows itself (it is not in use), the test is performed with respect to the cash-generating units (CGUs).

If the value in use can only be determined with respect to the CGUs and impairment needs to be accounted for, impairment losses are split as follows:

- first, damaged assets are impaired;
- second, goodwill is reduced;
- third, the remaining amount of impairment losses are split among fixed assets (PPE) and intangible assets in proportion to their carrying amount prior to impairment.

The value of assets may not drop below their fair value reduced by their individual cost of disposal.

The Group tests the value of goodwill generated in the course of earlier acquisitions on every reporting date for impairment regardless of indications, as provided for in IAS 36. All the goodwill created in the course of previous acquisitions was already impaired.

## **Provisions**

Only existing liabilities which are based on past events and have uncertain value and timing may be recognized as provisions. No provisions may be recognized for liabilities which are not linked to present legal or constructive obligations.

If the existence of a liability cannot be clearly identified, then a provision may only be recognized if its existence is more likely than not (probable obligation). If the probability is lower than this, a contingent liability is disclosed (possible obligation). Such items may not be shown in the statement of financial position; instead, they are presented in the notes to the financial statements.

Provisions are shown as liabilities and are classified as non-current and current liabilities. If the time value of money in respect of a provision is considered material (as it will be due much later), the expected cash flows are discounted. The time value of money is considered material if cash flows are still generated after 3 years or even later.

The following items are typically included in provisions:

- compensation payable in relation to legal cases;
- indemnification or compensation based on an agreement;
- warranty liabilities;
- asset decommissioning liabilities;
- · severance pay and costs arising due to restructuring;
- CO<sub>2</sub> emission costs not covered by a quota.

If a decision needs to be made in respect of a specific obligation, then the value of the provision will be the most likely unique outcome, while the effect of all remaining outcomes must be reasonably taken into account. If the value of the provision needs to be estimated based on a set of data (guarantees, payments concerning a large number of persons), then the fair value (probability-weighted average) of the expected outcomes is used as the value of the provision.

If a contract has been signed by the Group where the costs arising from the contract exceed the benefits derived therefrom, then a provision is recognized for the lower of the legal ramifications of a failure to carry out the contract and the losses arising from executing the contract (onerous contracts).

A restructuring provision (e.g. for severance pay) may be recognized if there is a formal plan for the restructuring which has been approved and communicated to those affected. Provisions may only be recognized for costs associated with discontinued operations. But no provision can be recognized for continuing operations (e.g. cost of retraining or relocation).

Guarantee granted by ALTEO Nyrt. to customers or banks of subsidiaries are covered by the evaluation procedures governing provisions.

No provisions may be recognized for:

- future operating losses;
- "safety purposes" to cover unforeseeable losses;
- write-offs (e.g. for the write-down of receivables and inventories) these reduce the value of the relevant assets.

If there is such a CO<sub>2</sub> emission position at the end of the period that is not covered by a quota, provisions must be recognized for the future liabilities. The amount of the provision needs to be determined considering the market price of the emission unit at the end of the period.

#### **Employee benefits**

The Group provides predominantly short-term employee benefits to its employees. These are recognized by the Group in profit or loss after they have vested.

Employee bonuses and other items of similar nature are shown in the statement of financial position if they result in liabilities, i.e.

- if they are subject to a contractual condition and such condition has been fulfilled (e.g. a given revenue level is reached); in such cases, the item is accounted for not in the period when the Group established that the contractual condition was fulfilled, but in the period when such condition was fulfilled (when the employees rendered the service entitling them to the benefit).
- if such an item is created as a result of a management decision instead of a contractual condition, then the item may be recognized when the decision is communicated to the group affected (constructive obligation).

The Group operates the prescribed contribution retirement benefit plan only as required by law or undertaken voluntarily, and the contribution is calculated on the basis of salaries paid; therefore, such contribution is accounted for at the same time as salaries.

The Group operates in a legal environment in which employees are entitled to paid leave. If for any member of the Group there is a legal possibility or an agreement between the employer and employees which provides that any unused leave may be carried forward to subsequent years, then a liability is recognized against employee benefits with respect to such unused leave accrued by the end of the year.

## **Financial instruments**

Financial instruments are contracts which create financial assets for one party and financial liability or equity instruments for the other party. Financial instruments include financial assets, financial liabilities and equity instruments.

## **Financial assets and liabilities**

Financial assets are classified by the Group as follows:

- Cash and cash equivalents
- Debt
- Equity instrument
- Derivative

#### Cash and cash equivalents

Cash includes petty cash, cash in bank, as long as the Group has unlimited discretion to dispose of such, as well as any other highly liquid deposit and security the original term of which does not exceed three months; overdrafts are regarded as cash equivalents until proven otherwise. These include equity instruments of another entity, contractual rights which entitle the Group to future cash flows as well as those which entitle the Group to exchange financial instruments at potentially favorable conditions. In accordance with its investment policy, the Group does not purchase instruments acquired in order to earn short term profits.

Cash subject to restrictions (current account balances, deposits) are recognized among other financial assets.

#### In the case of debt instruments:

Loans and receivables: this group includes financial assets with fixed (or at least determinable) cash flows that are not quoted in an active market and are not classified into any of the remaining three categories. The Group typically records the following items in this category:

- Loans given and deposits
- Trade receivables
- Advances given
- Other receivables

These assets are held by the Group not for trading purposes, and not for achieving short-term profits based on these instruments. These assets are priced at fair value and the follow-up valuation is performed based on amortized cost. The valuation of the assets is performed individually; at present, the Group has no assets with massive multiplicity or assets with similar characteristics in the case of which the portfolio method could be applied.

#### Equity instruments include shares in other companies

These assets are held by the Group not for trading purposes, and not for achieving short-term profits based on these instruments. These assets are recognized at cost and the follow-up valuation is performed at fair value against profit. The Group performs the necessary impairment tests, using the approved business plans and long-term assumptions as a basis. The carrying amount of the share is not substantially different from its fair value

Derivatives include all instruments whose value is a function of a change in an underlying variable; their initial investment need is negligible and their settlement takes place in the future. The derivatives of the Group are typically derivative transactions.

If the hedge accounting rules are met, they are recognized in Other comprehensive income on the basis of fair value.

Financial liabilities must be classified into the following groups:

<u>Financial liabilities measured at fair value through profit or loss</u>: derivatives and forward contracts acquired for trading purposes are included by the Group in this category. The Group does not typically engage in such transactions. If hedge accounting rules are applied, the valuation of interest rate swaps and forward foreign exchange contracts is recognized in Other comprehensive income.

Other financial liabilities: all other financial liabilities are classified into this category. Typical items include:

- trade payables;
- · credit, loan and lease liabilities
- bond payables;
- advances received from customers.

<u>Issued instruments</u> that represent an interest in the residual assets of the Group and no repayment obligation is attached thereto are classified by the Group as equity instruments.

With regard to the financial asset and liability instruments, the Group classifies instruments as part of the initial valuation. The Group measures its financial asset and liability instruments at amortized cost. Transaction costs are capitalized by the Group.

In the case of a follow-up valuation based on amortized cost, the rules applicable to follow-up valuation of financial instruments are:

#### Items not resulting in interest expense or interest income

For initial measurement these items are measured at fair value. Fair value is the present value of the expected future cash flows. Where the time value of money is material, the item is discounted. For subsequent measurement purposes these items are measured at amortized cost.

The value of a receivable is reduced by write-offs if such receivable is not settled after 180 days from its due date or there is any other indication at the reporting date which requires impairment to be recognized. Receivables that have been overdue for more than one year may only be shown in the financial statements with a value assigned to them if there is an agreement on deferred payment or rescheduled payment and the debtor has provided collateral. This rule is not applicable to tax assets. Collective assessment is used for calculation of impairment in case of large portfolios of individually insignificant assets based on statistical data.

In the case of liabilities, rules concerning delay are, accordingly, not applicable. An item may not be reclassified as a long-term liability merely because the Group has failed to meet its payment obligation. Only an irrevocable contractual commitment may provide a basis for reclassification. Items which are repayable on demand (those that have no fixed maturity) are classified as short-term liabilities.

#### Items resulting in interest expense or interest income

These items are measured at amortized initial recognition cost. The principles for calculating amortized initial recognition cost are as follows: the Group determines the cash flows relating to the given borrowing or receivable. In addition to principal and interest rate payments, these cash flows also include all items directly associated with the given movement of cash (e.g. disbursement commission, contracting fee, fee for the certification of the contract by a public notary, etc.) and the interest rate (effective interest rate) at which the net present value of the cash flows will be zero, is determined. The interest expense for the period is calculated using this effective interest rate. Changes in interest rates for a floating rate instrument may be accounted for only with respect to the future. If impairment needs to be recognized with respect to such an asset (receivable), the last applicable interest rate is used by the Group as the effective interest rate.

The Group also issues bonds through public placement in order to fund its operations. Liabilities resulting from the bonds are recognized using the effective interest method, i.e. the effective interest rate is determined on the basis of all bond-related cash flows. For zero coupon bonds, the difference between the issue price and the redemption price is regarded by the Group as interest.

The Group derecognizes financial assets when substantially all of the risks and rewards of ownership of the asset are permanently transferred to another entity or the asset is repaid or expired.

Financial liabilities are derecognized when they are discharged (e.g. settled) or when they no longer need to be met for any other reason (e.g. expired or ended).

## **Definition of fair value**

IFRS 13 defines fair value as the price that would be received to sell an asset or paid to transfer a liability in an orderly transaction between market participants at the measurement date.

The fair value of financial instruments is the quoted market price at the end of the reporting period minus transaction costs. If no quoted price is available, the fair value of the instrument is determined using pricing models or discounted cash flow techniques. When using discounted cash flow techniques, the estimated future cash flow is based on the economic estimates of the Group, and the discount rate is a market rate that is effective, on the reporting date, for a given instrument under similar terms and conditions. When using pricing models, data are based on market valuations performed at the end of the reporting period.

IFRS 13 sets up a fair value hierarchy which categorizes the inputs used in the valuation techniques used to determine fair value into three levels:

- Level 1: Level 1 inputs are quoted prices in active markets for identical assets or liabilities (publicly available) that the Group can access at the measurement date.
- Level 2: Level 2 inputs are inputs other than quoted market prices included that are observable for the asset or liability, either directly or indirectly.
- Level 3: Level 3 inputs are unobservable inputs for the asset or liability. The estimation of the fair value of derivatives not traded on a regulated market is based on the amount that the

Group would obtain, under regular business conditions, upon the termination of the contract at the end of the reporting period, taking into consideration the effective market conditions and the current creditworthiness of the parties.

The Group measures the fair value of assets and liabilities based on the Level 3 inputs of the fair value hierarchy.

## **Expected impairment (ECL) model**

IFRS 9 introduced the expected impairment model. The basis of determination is the expected impairment, as opposed to the objective, incurred (already happened) impairment. The expected impairment model brings the time of recognizing (occurrence) of impairments closer. The accepted model includes the simplified method that allows it for the entity to apply rules other than the complex ones in connection with certain financial assets (e.g.: trade receivables and similar instruments).

The expected credit loss model (ECL) is applied in light of non-payment experienced. The extent of the impairments relating to electricity is low in the retail business line, due to the receivable management processes developed in the past years. The Group performed the segmentation of its revenues and studied the recovery of billings on this basis.

In the current year the Company reviewed the rates to be used in the model and determined the ECL based on publicly available databases. These items are presented in detail in Section IV.18.

#### **Hedge accounting**

The Group has adopted the hedge accounting provisions of IFRS 9.

(i) Hedge transactions

In the case of cash flow hedge transactions, in accordance with IFRS 9, the difference in fair value, as of the reporting date, arising on hedge instruments satisfying hedging objectives is recognized in other comprehensive income, in the Equity hedge reserve line. The concerned part of the cash-flow hedge reserve is recognized in the statement of profit or loss when the hedged cash flow (e.g. interest) occurs or when the hedge fails to meet the hedging objective of the Group.

To qualify for hedge accounting, the relevant transaction must be formally designated and it must be assessed whether the hedge is effective. Effectiveness exists only when and as long as the aggregate effect of the hedge instrument and changes in the hedged item is within the range set by the Group.

#### **Share-based payments**

The Group motivates certain senior employees with share option benefits within the framework of an ESOP organization. The internal value of the share options in question must be accounted for as expense under the vesting period in accordance with the provisions of IFRS 2 against personnel expenses.

Upon the management's decision, the Group grants Shares to employees who have become entitled to these on the basis of the Group's recognition system. Such amounts granted as a reward are recognized in profit or loss on the date when the reward can be exercised. The benefit is to be distributed in the form of shares on a later date. The conversion of the amount of the benefit into shares takes place on the date of the grant of the shares based on the market value of the shares.

#### Current income tax expense and deferred taxes

The actual income tax for the current year is calculated by the Group in accordance with the tax laws that the given member is subject to and is recognized in current liabilities (or current receivables, as the case may be). In addition, deferred taxes are also estimated for each entity and are shown in long-term liabilities or non-current assets. Deferred taxes are calculated using the balance sheet method. Deferred tax assets are recognized only if it is certain that the item in question will be realized (reversed). Deferred taxes are determined using the tax rate effective at the expected date of reversal.

#### Description of the accounting policy regarding fair value measurement

Fair value measurement cases are described in detail in the pervious sections of II.5.8. Fair value disclosure procedures may be called for in the case of the following assets and liabilities:

- assets held for sale, discontinued operations
- financial instruments held for trade /sale
- assets obtained through business combination
- assets other than financial instruments (CGU)
- derivative transactions

### Description of the accounting policy regarding the impairment of assets

Asset impairment cases are described in detail in the pervious sections of II.5.8. The recognition of impairment may be called for in the case of the following assets and liabilities:

- goodwill
- property, plant and equipment
- other intangible assets
- inventories, emission allowances
- receivables and financial instruments
- CGUs

## II.5.9 General accounting policies relating to cash flows

The Group's statement of cash flows is based on the indirect method for cash flows from operating activities. Cash flows from investing activities and cash flows from financing activities are calculated using the direct method. Overdrafts are regarded as cash equivalents until proven otherwise.

#### **Foreign currencies**

Transactions denominated in foreign currencies

The Group presents its consolidated financial statements in HUF. Each entity within the Group determines its functional currency. The functional currency is the currency which reflects the operation of the entity in question the most accurately.

The points to consider are as follows:

- which is the currency in which the majority of the entity's income is derived;
- which is the currency in which the entity's costs are incurred;
- which is the main financing currency.

The above considerations are listed in order of importance.

An entity may incur exchange differences on translation only with respect to a foreign currency.

Each of the Group's entities classifies its assets and liabilities as monetary and non-monetary items. Monetary items include those whose settlement or inflow involves the movement of cash, and also include cash itself. Items relating to receivables or liabilities which do not involve the movement of cash (e.g. advances given for services or inventories) do not qualify as monetary items.

At the reporting date, monetary items denominated in foreign currency are revalued to the spot rate effective at the reporting date. For the purpose of translation, all entities use the exchange rate for the reporting date published by the Central Bank of Hungary.

#### Significance, faults and fault effects

According to the rules of the IFRS an item qualifies as significant if omission or false presentation of the item can influence the decisions of users made based on the financial statements. Considering significance the Company uses the value limit of the fault with a significant amount as defined in Act C of 2000 on Accounting.

An item is always significant if the total amount (regardless of sign) of faults and fault effects increasing or decreasing profits, equity, discovered in the year of discovering the fault, in the course of the series of reviews – concerning the same year – exceeds 2 percent of the Company's statement of financial position total of the financial year under review. If 2% of the statement of financial position total exceeds HUF 150 million, then the limit of significance is HUF 150 million. At the same time the management of the Company reserves the right to qualify an item of smaller amount significant, depending on the evaluation of the extent and nature of the omission or false presentation under the given circumstances. When evaluating an item the size and nature of the item in question or the combination of the two is the decisive factor.

With regards to their content, the faults can be omissions or false presentations in the financial statements of the entity for one or more previous periods, originating from not using or improper

usage of reliable information. Such faults can be mathematical faults, faults in the application of the accounting policy, disregarding or incorrect interpretation of facts and the effects of fraud.

Earlier periodical faults shall be corrected with retroactive re-establishment, except if the effects or cumulative effects of the fault concerning individual periods are impossible to determine. Impossibility occurs if the Company cannot correct a fault or cannot apply a new rule retroactively even after doing everything that can be reasonably expected for the right application. The causes of impossibility can be for example uncertainties of calculations due to the lack of available data.

## III Critical estimates used in preparing the financial statements and other sources of uncertainty

#### III.1 Critical accounting assumptions and estimates

Changes in accounting estimates is done by assessing the modification of the carrying amount of an asset or liability or the amount of the periodical use of the asset, performed based on the evaluation of the present situation of the assets and liabilities and the related expected future profits and commitments. Changes in accounting estimates are caused by new information or new developments, so, accordingly, these do not qualify as corrections. The changes in accounting estimates affect the report in the course of the preparation of which the future estimate was made (with no retroactive effect).

The Group generally measures its assets on a historical cost basis, except for cases where a given item should be measured at fair value under the IFRSs. In the financial statements the trading financial instruments, the derivatives and in certain situations the assets held for sale had to be evaluated at fair value.

In preparing its financial statements, the Group made critical estimates in connection with the following topics which, as a result, are sources of uncertainty.

Estimates concerning the depreciation of the fixed assets (e.g.: useful life)

The useful lives and residual values of fixed assets and the related decommissioning liability can be determined using estimates. Due to the high value of fixed assets, even slight changes in such estimates can have a considerable effect. The fair value of assets acquired in the course of business combinations is determined on a discounted cash flow basis, which requires several complex assumptions. Subsequent changes in estimated amounts can have a direct impact on profit or loss.

Permits disclosed in relation to an earlier business combination (KÁT) represent a significant asset value. This permit makes it possible for the Group to sell certain previously produced energy to the state. Although reception is guaranteed; however, the related prices may change and also the extension of this permit and the requirements depend on factors outside the Group's control. The permits were evaluated based on the presently available data, but the evaluation can change due to the above uncertainties.

The management of the Group uses estimates when preparing the financial statements. The estimates are always based on the best information available at that time.

The following significant items are determined using estimates.

Allocating the purchase price to assets in the case of acquisitions. The estimate concerning the distribution of the purchase price may change during the year of the measurement period if any new information arises.

The useful life of Power Plant equipment was determined considering the present market and regulatory environment. Possible negative changes in these factors may lead to impairment.

The present market and regulatory environment was also considered when determining the provision for the asset retirement obligation.

Revenues and profit or loss recognized in connection with the construction-installation projects were determined based on the present circumstances.

- The recovery of deferred tax assets recognized was accounted for based on the present market environment and tax legal regulations. Changes in any of these factors may modify actual recovery.
- Estimates concerning the creation of provisions (e.g.: methodology of calculation, indicators for determining provisions)
- Estimates concerning the evaluation of inventories and receivables The management's judgement in calculating the impairment of trade receivables is a critical decision which directly impacts profit or loss.

Estimates concerning fair value

In the case of an obligation arising from a conditional purchase price, the management estimates applied influence the size of the obligation.

Tax assets and liabilities in the statement of financial position Deferred tax assets were recorded due to considerable deferred losses and are expected to be recovered according to the Group's plans; however, changes in the legal environment may result in a significant change in the value of such assets.

Changes or observations giving rise to the review of accounting estimates:

- Changes in laws,
- Changes in the economic environment,
- Changes in the operation or procedures of the companies.

The interest rate used for discounting could not be determined using actual market data; consequently, alternative methods had to be employed.

Many of the Group's assets can be tested for impairment at CGU level. Identifying CGUs requires complex professional judgement. In addition, when determining the recoverable value of CGUs, the Group's management is forced to rely on forecasts for the future which are uncertain by nature. The estimation of the recoverable value involves significant amounts even at the level of the financial statements.

The Group's profit or loss is heavily dependent on the global market price of energy carriers and indirectly on the exchange rates of the USD and the Euro in which the price of such commodities is denominated. The natural gas purchases of power plants are denominated in a currency other than the functional currency. The Group enters into forward contracts in order to hedge foreign exchange exposures. Similarly, the Group enters into hedge transactions to protect itself from changes in the price of energy carriers themselves.

For the electricity trade division, purchases are also made predominantly in EUR, while sales contracts are denominated mostly in HUF. The Group enters into hedging transactions and, where possible, uses foreign-currency-indexed customer price formulas in order to manage foreign exchange exposure.

Power plant units of the ALTEO Group:

- heating power plants (ALTEO-Therm Kft.),
- wind turbines (EGE Kft. Pannon Szélerőmű Kft.),
- hydropower plants (Sinergy Kft.)
- solar power plants (Domaszék 2MW Naperőmű Kft., Monsolar Kft. Sunteo Kft.)

The energy production of power plants relying on renewable energy sources depends on the weather, therefore, changes in certain elements of the weather (sunshine, wind force, temperature, water yield) can also have a significant impact on the efficiency of the units in question.

Certain entities in the Group are involved in the district heating production business.

Much of the capacities of certain power plants of the Group are devoted to one or two clients. Power plants where the Group has not signed long-term supply contracts with clients are exposed to the risk of clients being lost.

The Group's operation and profitability depends on the government regulation of the market, especially on the taxation policy adopted by the state.

The Group presents in detail the risks relating to its operation in Notes No III.3 and III.4.

## III.2 Changes in accounting policies, potential impact of IFRSs and IFRICs not yet effective as at the reporting date of the financial statements and earlier application

The Group's accounting policies applied earlier did not change, with the exception of the listed items.

New accounting policies as of January 1, 2022

# The following standards and interpretations (and their respective amendments) became effective during the 2022 fiscal year

New and amended standards and interpretations published by IASB and accepted by the EU that become effective from this reporting period:

New and amended standards – to be applied for the financial years starting from January 01, 2022:	Effective date	EU endorsement	ALTEO Group
Annual IFRS developments: 2018-2020 cycle	01/01/2022	approved	none
Conceptual framework for financial reporting (amendments to IFRS 3)	01/01/2022	approved	none
IAS 37 Provisions, contingent liabilities and contingent assets (Amendment - Onerous contracts - Cost of contract performance)	01/01/2022	approved	none
IAS 16 Property, plant and equipment (Amendment - Revenue before use)	01/01/2022	approved	none

#### Amendments to the existing Standards issued by IASB and adopted by the EU but not yet effective

At the date of authorization of these financial statements the following standards issued by IASB and adopted by the EU and amendments to the existing standards and interpretations were in issue but not yet effective.

The implementation of these amendments, new standards and interpretations would not influence the financial statements of the Company in a significant manner.

Application for subsequent business years:	Effective date	EU endorsement	ALTEO Group
IFRS 17 Insurance Contracts (issued on May 18, 2017, endorsed by the EU)	01/01/2023	approved	there will be no effect
Disclosure of material accounting policy information amending IAS 1 and IAS 8, and IFRS Practice Statement 2 $$	01/01/2023	approved	there will be no effect
Definition of accounting estimates amending IAS 8	01/01/2023	approved	there will be no effect
Amendment of IAS 12 Income Taxes	01/01/2023	approved	there will be no effect
IFRS 16 Leases (Amendment - Liabilities under leaseback)	01/01/2024	approved	there will be no effect
IAS 1 Presentation of financial statements (Amendment - Classification of liabilities as short or long-term)	01/01/2024	approved	there will be no effect
IAS 1 Presentation of financial statements (Amendment - Short-term liabilities with Covenants)	01/01/2024	approved	there will be no effect

The IFRSs adopted by the EU currently do not significantly differ from the regulations adopted by the International Accounting Standards Board (IASB), with the exception of the new standards listed below, any amendments of the existing standards and new interpretations that were not yet adopted by the EU by the disclosure date of the financial statements.

The implementation of these amendments, new standards and interpretations would not influence the financial statements of the Group in a significant manner.

#### III.3 Risk matrix

The management of the Group considered and assessed the specific risk factors associated with the ALTEO Group and the securities issued by the Company as well as the potential risks involved in making an informed investment decision, based on the probability of the occurrence of such risks and the

anticipated extent of their negative impact. These Financial Statements only contain the risk factors that were assessed as material by the Company. The Company provides the results of the materiality analysis using a qualitative scale, indicating a "low", "medium" or "high" risk level next to each risk factor. The risk factors have been ordered within their respective categories based on their materiality.

## Risk categories:

## A/ Macroeconomic and legal system related risks

type	number	Risk	2022	2021	change
Α	1	Risks stemming from the legal system	high	high	none
Α	2	Macroeconomic factors	medium	medium	none
Α	3	Taxation	high	medium	yes
Α	4	Risks related to the United Kingdom leaving the European Union (Brexit)	none	low	yes
Α	5	State of danger in Hungary	high	n/a	yes
Α	6	Energy emergency	high	n/a	yes

## B/ Risks specific to the market and the industry

type	number	Risk	2022	2021	change
В	7	Energy market regulation	high	high	none
В	8	Regulated prices	high	high	none
В	9	Electricity balancing reserve capacity system risks	high	high	none
В	10	Changes to network connection rules	high	n/a	yes
В	11	Government grants	high	high	none
В	12	CO <sub>2</sub> emission market, CO <sub>2</sub> quota allocation system and CO <sub>2</sub> quota prices	medium	medium	none
В	13	Changes in technology	medium	medium	none
В	14	Competitive situation	medium	medium	none
В	15	Funding risk	high	medium	yes
В	16	Foreign exchange rate changes	medium	low	yes
В	17	Impact of international market developments on domestic trade	medium	medium	none
В	18	Risk of changing natural gas, electricity and heat energy price margins	medium	medium	none
В	19	Environmental legislation	medium	medium	none
В	20	Risks related to the spread of COVID-19	medium	high	yes
В	21	Illness of the workforce	low	n/a	yes
В	22	War risks	medium	high	yes

#### C/ Risks specific to the ALTEO Group:

C 23 Risks arising from operating the Virtual Power Plant high high none C 24 Political risks high medium yes C 25 Dependence on weather high high none C 26 The impact of weather on heat use high none C 27 Risks of growth high medium yes C 27 Risks of growth high medium yes C 28 Risks stemming from acquisitions, buying out projects and companies medium medium none C 29 Risks related to power plant project development and green-field investment medium medium none C 30 Large-scale, customized projects C 31 Energy trade risks C 32 Operating risks Medium medium medium none C 33 Fuel risk C 33 Operating risks Medium medium medium none C 34 Renewing and/or refinancing outstanding debts Medium medium medium none C 33 Information technology systems Medium medium medium medium none C 33 Shoholesale partner risks Medium medium medium none C 33 Shoholesale partner risks Medium medium medium none C 33 Shoholesale partner risks Medium medium medium none C 33 Shoholesale partner risks Medium medium medium none C 34 Wholesale partner risks Medium medium medium none C 37 Dependence on third-party suppliers Medium medium medium none C 38 Shoyer risk Medium medium medium none C 39 The risk of key managers and/or employees leaving the Company Medium medium medium none C 40 The risk of introducing and using new power plant technologies Medium medium none C 41 Authority risk No N	type	number	Risk	2022	2021	change
C 25 Dependence on weather high none C 26 The impact of weather on heat use high n/a yes C 27 Risks of growth high medium yes Risks stemming from acquisitions, buying out projects and companies medium medium none C 28 Risks stemming from acquisitions, buying out projects and companies medium medium none C 29 Risks related to power plant project development and green-field investment medium medium none C 30 targe-scale, customized projects medium medium medium none C 31 Energy trade risks high medium medium medium none C 32 Operating risks medium medium medium none C 33 Fuel risk medium medium none C 34 Renewing and/or refinancing outstanding debts medium medium none C 35 Information technology systems medium medium none C 36 Wholesale partner risks medium medium none C 37 Dependence on third-party suppliers medium medium none C 38 Buyer risk medium medium none C 39 The risk of key managers and/or employees leaving the Company medium medium none C 40 The risk of introducing and using new power plant technologies medium medium none C 41 Authority risk low low low none C 42 Key licenses and qualifications low low low none C 43 group low low none C 44 Risks related to the RPM business medium none low low none C 44 Risks related to the RPM business medium low low low none C 44 Risks related to the RPM business medium low low none C 44 Risks related to the RPM business medium low low none C 45 Options to purchase certain means of production low low none C 46 Business relationships associated with the Owners' Group low low none C 47 The risk of being categorized as a de facto group of companies low low none C 49 Environmental risks low low none C 50 Risk of bankruptcy and liquidation proceedings Any discrepancies between the data in the consolidated and IFRS reports and the S 1 data in the reports prepared in line with the Hungarian Accounting Standards (HAS) low low none	С	23	Risks arising from operating the Virtual Power Plant	high	high	none
C 26 The impact of weather on heat use high n/a yes C 27 Risks of growth high medium yes Risks stemming from acquisitions, buying out projects and companies medium medium none Risks related to power plant project development and green-field investment medium medium none Risks related to power plant project development and green-field investment medium medium none Risks related to power plant project development and green-field investment medium medium none Risks related to power plant project development and green-field investment medium medium none Risks related to power plant project development and green-field investment medium medium none Risks related to power plant project development and green-field investment medium medium none Risks related to power plant project development and green-field investment medium medium none Risks related to power plant project development and green-field investment medium medium none Risks related to power plant project development and green-field investment medium medium none Risks related to power plant project seaving the Company medium medium none Risks related to the RPM business medium medium none Risks related to the RPM business medium none Risks relate	С	24	Political risks	high	medium	yes
C 27 Risks of growth C 28 Risks stemming from acquisitions, buying out projects and companies C 28 Risks stemming from acquisitions, buying out projects and companies C 29 Risks related to power plant project development and green-field investment C 30 Large-scale, customized projects     medium medium none C 31 Energy trade risks     high medium yes C 32 Operating risks     medium medium none C 33 Fuel risk     medium medium none C 34 Renewing and/or refinancing outstanding debts     medium medium medium none C 35 Information technology systems     medium medium medium none C 36 Wholesale partner risks     medium medium medium none C 37 Dependence on third-party suppliers     medium medium medium none C 38 Buyer risk     medium medium medium none C 39 The risk of key managers and/or employees leaving the Company medium medium none C 40 The risk of introducing and using new power plant technologies     medium medium medium none C 41 Authority risk     low low none C 42 Key licenses and qualifications     The risk of not fulfilling the obligations associated with operating its own balancing G 43 group     low low none C 44 Risks related to the RPM business     medium none C 45 Options to purchase certain means of production     The risk of being categorized as a de facto group of companies     low low none C 48 Taxation C 49 Environmental risks     low low none C 49 Environmental risks     low low none C 49 Environmental risks     low low none Any discrepancies between the data in the consolidated and IFRS reports and the data in the reports prepared in line with the Hungarian Accounting Standards (HAS)	С	25	Dependence on weather	high	high	none
C 28 Risks stemming from acquisitions, buying out projects and companies medium medium none C 29 Risks related to power plant project development and green-field investment medium medium none C 30 Large-scale, customized projects medium medium none C 31 Energy trade risks high medium yes C 32 Operating risks medium medium none C 33 Fuel risk Renewing and/or refinancing outstanding debts medium medium none C 34 Renewing and/or refinancing outstanding debts medium medium none C 35 Information technology systems medium medium medium none C 36 Wholesale partner risks medium medium medium none C 37 Dependence on third-party suppliers medium medium medium none C 38 Buyer risk medium medium medium none C 39 The risk of key managers and/or employees leaving the Company medium medium none C 40 The risk of introducing and using new power plant technologies medium medium none C 41 Authority risk low low low low none C 42 Key licenses and qualifications The risk of not fulfilling the obligations associated with operating its own balancing C 43 group low low none C 44 Risks related to the RPM business medium none C 45 Options to purchase certain means of production low low low none C 46 Business relationships associated with the Owners' Group low low none C 47 The risk of being categorized as a de facto group of companies low low low none C 48 Taxation low low none C 50 Risk of bankruptcy and liquidation proceedings Any discrepancies between the data in the consolidated and IFRS reports and the data in the reports prepared in line with the Hungarian Accounting Standards (HAS) low low none	С	26	The impact of weather on heat use	high	n/a	yes
C 29 Risks related to power plant project development and green-field investment medium medium none C 30 Large-scale, customized projects medium medium medium none C 31 Energy trade risks high medium yes C 32 Operating risks medium medium none C 33 Fuel risk medium medium medium none C 33 Fuel risk medium medium medium none C 34 Renewing and/or refinancing outstanding debts medium medium medium none C 35 Information technology systems medium medium medium none C 36 Wholesale partner risks medium medium medium none C 37 Dependence on third-party suppliers medium medium medium none C 38 Buyer risk medium medium medium none C 39 The risk of key managers and/or employees leaving the Company medium medium none C 40 The risk of introducing and using new power plant technologies medium medium none C 41 Authority risk low low none C 42 Key licenses and qualifications low low none The risk of not fulfilling the obligations associated with operating its own balancing C 43 Gytions to purchase certain means of production low low none C 44 Risks related to the RPM business medium none C 45 Options to purchase certain means of production low low none C 46 Business relationships associated with the Owners' Group low low none C 47 The risk of being categorized as a de facto group of companies low low none C 48 Taxation low low none C 49 Environmental risks	С	27	Risks of growth	high	medium	yes
C 30 Large-scale, customized projects medium medium none C 31 Energy trade risks high medium yes C 32 Operating risks medium medium none C 33 Fuel risk medium medium medium none C 34 Renewing and/or refinancing outstanding debts medium medium medium none C 35 Information technology systems medium medium medium none C 36 Wholesale partner risks medium medium none C 37 Dependence on third-party suppliers medium medium medium none C 38 Buyer risk medium medium medium none C 39 The risk of key managers and/or employees leaving the Company medium medium none C 40 The risk of introducing and using new power plant technologies medium medium none C 41 Authority risk low low low none C 42 Key licenses and qualifications low low none The risk of not fulfilling the obligations associated with operating its own balancing C 43 group low low none C 44 Risks related to the RPM business medium none C 45 Options to purchase certain means of production low low none C 46 Business relationships associated with the Owners' Group low low none C 47 The risk of being categorized as a de facto group of companies low low none C 48 Taxation low low none C 49 Environmental risks low low none C 50 Risk of bankruptcy and liquidation proceedings Any discrepancies between the data in the consolidated and IFRS reports and the	С	28	Risks stemming from acquisitions, buying out projects and companies	medium	medium	none
C 31 Energy trade risks high medium yes C 32 Operating risks medium medium none C 33 Fuel risk medium medium none C 34 Renewing and/or refinancing outstanding debts medium medium none C 35 Information technology systems medium medium none C 36 Wholesale partner risks medium medium none C 37 Dependence on third-party suppliers medium medium none C 38 Buyer risk medium medium none C 39 The risk of key managers and/or employees leaving the Company medium medium none C 40 The risk of introducing and using new power plant technologies medium medium none C 41 Authority risk low low low none C 42 Key licenses and qualifications low low none C 43 group low low none C 44 Risks related to the RPM business medium none C 45 Options to purchase certain means of production low low low none C 46 Business relationships associated with the Owners' Group low low none C 47 The risk of being categorized as a de facto group of companies low low low none C 49 Environmental risks low low low none C 49 Environmental risks low low low none C 50 Risk of bankruptcy and liquidation proceedings low low low none C 51 data in the reports prepared in line with the Hungarian Accounting Standards (HAS) low low none	С	29	Risks related to power plant project development and green-field investment	medium	medium	none
C 32 Operating risks medium medium none C 33 Fuel risk medium medium medium none C 34 Renewing and/or refinancing outstanding debts medium medium none C 35 Information technology systems medium medium none C 36 Wholesale partner risks medium medium none C 37 Dependence on third-party suppliers medium medium none C 38 Buyer risk medium medium none C 39 The risk of key managers and/or employees leaving the Company medium medium none C 40 The risk of introducing and using new power plant technologies medium medium none C 41 Authority risk low low low none C 42 Key licenses and qualifications The risk of not fulfilling the obligations associated with operating its own balancing C 43 group low low none C 44 Risks related to the RPM business medium n/a yes C 45 Options to purchase certain means of production low low none C 46 Business relationships associated with the Owners' Group low low none C 48 Taxation low low none C 49 Environmental risks low low low none C 50 Risk of bankruptcy and liquidation proceedings low low low none C 50 Risk of bankruptcy and liquidation proceedings Any discrepancies between the data in the consolidated and IFRS reports and the	С	30	Large-scale, customized projects	medium	medium	none
C 33 Fuel risk medium medium none C 34 Renewing and/or refinancing outstanding debts medium medium medium none C 35 Information technology systems medium medium medium none C 36 Wholesale partner risks medium medium medium none C 37 Dependence on third-party suppliers medium medium medium none C 38 Buyer risk medium medium medium none C 39 The risk of key managers and/or employees leaving the Company medium medium none C 40 The risk of introducing and using new power plant technologies medium medium none C 41 Authority risk low low low none C 42 Key licenses and qualifications The risk of not fulfilling the obligations associated with operating its own balancing C 43 group low low none C 44 Risks related to the RPM business medium n/a yes C 45 Options to purchase certain means of production low low none C 46 Business relationships associated with the Owners' Group low low none C 47 The risk of being categorized as a de facto group of companies low low none C 49 Environmental risks low low none C 50 Risk of bankruptcy and liquidation proceedings low low low none Any discrepancies between the data in the consolidated and IFRS reports and the	С	31	Energy trade risks	high	medium	yes
C 34 Renewing and/or refinancing outstanding debts medium medium none C 35 Information technology systems medium medium medium none C 36 Wholesale partner risks medium medium medium none C 37 Dependence on third-party suppliers medium medium medium none C 38 Buyer risk medium medium medium none C 39 The risk of key managers and/or employees leaving the Company medium medium none C 40 The risk of introducing and using new power plant technologies medium medium none C 41 Authority risk low low low none C 42 Key licenses and qualifications low low none The risk of not fulfilling the obligations associated with operating its own balancing C 43 group low low none C 44 Risks related to the RPM business medium n/a yes C 45 Options to purchase certain means of production low low low none C 46 Business relationships associated with the Owners' Group low low none C 47 The risk of being categorized as a de facto group of companies low low none C 48 Taxation low low none C 49 Environmental risks low low low none C 50 Risk of bankruptcy and liquidation proceedings low low low none Any discrepancies between the data in the consolidated and IFRS reports and the	С	32	Operating risks	medium	medium	none
C 35 Information technology systems medium medium none C 36 Wholesale partner risks medium medium none C 37 Dependence on third-party suppliers medium medium none C 38 Buyer risk medium medium none C 39 The risk of key managers and/or employees leaving the Company medium medium none C 40 The risk of introducing and using new power plant technologies medium medium none C 41 Authority risk low low low none C 42 Key licenses and qualifications low low none The risk of not fulfilling the obligations associated with operating its own balancing C 43 group low low none C 44 Risks related to the RPM business medium n/a yes C 45 Options to purchase certain means of production low low none C 46 Business relationships associated with the Owners' Group low low none C 47 The risk of being categorized as a de facto group of companies low low none C 49 Environmental risks low none C 50 Risk of bankruptcy and liquidation proceedings low low low none C 51 data in the reports prepared in line with the Hungarian Accounting Standards (HAS) low low none	С	33	Fuel risk	medium	medium	none
C 36 Wholesale partner risks medium medium none C 37 Dependence on third-party suppliers medium medium none C 38 Buyer risk medium medium none C 39 The risk of key managers and/or employees leaving the Company medium medium none C 40 The risk of introducing and using new power plant technologies medium medium none C 41 Authority risk low low low none C 42 Key licenses and qualifications low low none The risk of not fulfilling the obligations associated with operating its own balancing group low low none C 43 group low low none C 44 Risks related to the RPM business medium n/a yes C 45 Options to purchase certain means of production low low none C 46 Business relationships associated with the Owners' Group low low none C 47 The risk of being categorized as a de facto group of companies low low none C 49 Environmental risks low low none C 50 Risk of bankruptcy and liquidation proceedings low low low none Any discrepancies between the data in the consolidated and IFRS reports and the data in the reports prepared in line with the Hungarian Accounting Standards (HAS) low low none	С	34	Renewing and/or refinancing outstanding debts	medium	medium	none
C 37 Dependence on third-party suppliers medium medium none C 38 Buyer risk medium medium none C 39 The risk of key managers and/or employees leaving the Company medium medium none C 40 The risk of introducing and using new power plant technologies medium medium none C 41 Authority risk low low none C 42 Key licenses and qualifications low low none The risk of not fulfilling the obligations associated with operating its own balancing group low low none C 44 Risks related to the RPM business medium n/a yes C 45 Options to purchase certain means of production low low none C 46 Business relationships associated with the Owners' Group low low none C 47 The risk of being categorized as a de facto group of companies low low none C 49 Environmental risks low low none C 50 Risk of bankruptcy and liquidation proceedings low low none Any discrepancies between the data in the consolidated and IFRS reports and the data in the reports prepared in line with the Hungarian Accounting Standards (HAS) low low none	С	35	Information technology systems	medium	medium	none
C 38 Buyer risk medium medium none C 39 The risk of key managers and/or employees leaving the Company medium medium none C 40 The risk of introducing and using new power plant technologies medium medium none C 41 Authority risk low low none C 42 Key licenses and qualifications low low none The risk of not fulfilling the obligations associated with operating its own balancing C 43 group low low none C 44 Risks related to the RPM business medium n/a yes C 45 Options to purchase certain means of production low low none C 46 Business relationships associated with the Owners' Group low low none C 47 The risk of being categorized as a de facto group of companies low low none C 48 Taxation low low none C 50 Risk of bankruptcy and liquidation proceedings low low none Any discrepancies between the data in the consolidated and IFRS reports and the C 51 data in the reports prepared in line with the Hungarian Accounting Standards (HAS) low low none	С	36	Wholesale partner risks	medium	medium	none
C 39 The risk of key managers and/or employees leaving the Company medium mone C 40 The risk of introducing and using new power plant technologies medium medium none C 41 Authority risk low low none C 42 Key licenses and qualifications low low none The risk of not fulfilling the obligations associated with operating its own balancing C 43 group low low none C 44 Risks related to the RPM business medium n/a yes C 45 Options to purchase certain means of production low low none C 46 Business relationships associated with the Owners' Group low low none C 47 The risk of being categorized as a de facto group of companies low low none C 48 Taxation low low none C 49 Environmental risks low low none C 50 Risk of bankruptcy and liquidation proceedings low low none C 51 data in the reports prepared in line with the Hungarian Accounting Standards (HAS) low low none	С	37	Dependence on third-party suppliers	medium	medium	none
C 40 The risk of introducing and using new power plant technologies medium mone C 41 Authority risk low low none C 42 Key licenses and qualifications low low none The risk of not fulfilling the obligations associated with operating its own balancing C 43 group low low none C 44 Risks related to the RPM business medium n/a yes C 45 Options to purchase certain means of production low low none C 46 Business relationships associated with the Owners' Group low low none C 47 The risk of being categorized as a de facto group of companies low low none C 48 Taxation low low none C 49 Environmental risks low low none C 50 Risk of bankruptcy and liquidation proceedings low low none C 51 data in the reports prepared in line with the Hungarian Accounting Standards (HAS) low low none	С	38	Buyer risk	medium	medium	none
C 41 Authority risk low low none C 42 Key licenses and qualifications low low none The risk of not fulfilling the obligations associated with operating its own balancing G 43 group low low none C 44 Risks related to the RPM business medium n/a yes C 45 Options to purchase certain means of production low low none C 46 Business relationships associated with the Owners' Group low low none C 47 The risk of being categorized as a de facto group of companies low low none C 48 Taxation low low none C 49 Environmental risks low low none C 50 Risk of bankruptcy and liquidation proceedings low low none Any discrepancies between the data in the consolidated and IFRS reports and the C 51 data in the reports prepared in line with the Hungarian Accounting Standards (HAS) low low none	С	39	The risk of key managers and/or employees leaving the Company	medium	medium	none
C 42 Key licenses and qualifications The risk of not fulfilling the obligations associated with operating its own balancing group  C 43 group  C 44 Risks related to the RPM business  C 45 Options to purchase certain means of production  C 46 Business relationships associated with the Owners' Group  C 47 The risk of being categorized as a de facto group of companies  C 48 Taxation  C 49 Environmental risks  C 50 Risk of bankruptcy and liquidation proceedings  Any discrepancies between the data in the consolidated and IFRS reports and the  C 51 data in the reports prepared in line with the Hungarian Accounting Standards (HAS)  Iow Iow none	С	40	The risk of introducing and using new power plant technologies	medium	medium	none
The risk of not fulfilling the obligations associated with operating its own balancing group low none  C 44 Risks related to the RPM business medium n/a yes  C 45 Options to purchase certain means of production low low none  C 46 Business relationships associated with the Owners' Group low low none  C 47 The risk of being categorized as a de facto group of companies low low none  C 48 Taxation low low none  C 49 Environmental risks low low none  C 50 Risk of bankruptcy and liquidation proceedings low low none  Any discrepancies between the data in the consolidated and IFRS reports and the  C 51 data in the reports prepared in line with the Hungarian Accounting Standards (HAS) low low none	С	41	Authority risk	low	low	none
C 43 group low none C 44 Risks related to the RPM business medium n/a yes C 45 Options to purchase certain means of production low low none C 46 Business relationships associated with the Owners' Group low low none C 47 The risk of being categorized as a de facto group of companies low low none C 48 Taxation low low none C 49 Environmental risks low low none C 50 Risk of bankruptcy and liquidation proceedings low low none Any discrepancies between the data in the consolidated and IFRS reports and the C 51 data in the reports prepared in line with the Hungarian Accounting Standards (HAS) low low none	С	42	Key licenses and qualifications	low	low	none
C 44 Risks related to the RPM business medium n/a yes  C 45 Options to purchase certain means of production low low none  C 46 Business relationships associated with the Owners' Group low low none  C 47 The risk of being categorized as a de facto group of companies low low none  C 48 Taxation low low none  C 49 Environmental risks low low none  C 50 Risk of bankruptcy and liquidation proceedings low low none  Any discrepancies between the data in the consolidated and IFRS reports and the  C 51 data in the reports prepared in line with the Hungarian Accounting Standards (HAS) low low none			The risk of not fulfilling the obligations associated with operating its own balancing			
C 45 Options to purchase certain means of production low none C 46 Business relationships associated with the Owners' Group low low none C 47 The risk of being categorized as a de facto group of companies low low none C 48 Taxation low low none C 49 Environmental risks low low none C 50 Risk of bankruptcy and liquidation proceedings low low none Any discrepancies between the data in the consolidated and IFRS reports and the C 51 data in the reports prepared in line with the Hungarian Accounting Standards (HAS) low low none	С	43	group	low	low	none
C 46 Business relationships associated with the Owners' Group Iow Iow none C 47 The risk of being categorized as a de facto group of companies Iow Iow none C 48 Taxation Iow Iow none C 49 Environmental risks Iow Iow none C 50 Risk of bankruptcy and liquidation proceedings Iow Iow none Any discrepancies between the data in the consolidated and IFRS reports and the C 51 data in the reports prepared in line with the Hungarian Accounting Standards (HAS) Iow Iow none	С	44	Risks related to the RPM business	medium	n/a	yes
C 47 The risk of being categorized as a de facto group of companies low low none C 48 Taxation low low none C 49 Environmental risks low low none C 50 Risk of bankruptcy and liquidation proceedings low low none Any discrepancies between the data in the consolidated and IFRS reports and the C 51 data in the reports prepared in line with the Hungarian Accounting Standards (HAS) low low none	С	45	Options to purchase certain means of production	low	low	none
C 48 Taxation low none C 49 Environmental risks low low none C 50 Risk of bankruptcy and liquidation proceedings low low none Any discrepancies between the data in the consolidated and IFRS reports and the C 51 data in the reports prepared in line with the Hungarian Accounting Standards (HAS) low low none	С	46	Business relationships associated with the Owners' Group	low	low	none
C 49 Environmental risks low none C 50 Risk of bankruptcy and liquidation proceedings low low none Any discrepancies between the data in the consolidated and IFRS reports and the C 51 data in the reports prepared in line with the Hungarian Accounting Standards (HAS) low low none	С	47	The risk of being categorized as a de facto group of companies	low	low	none
C 50 Risk of bankruptcy and liquidation proceedings low none  Any discrepancies between the data in the consolidated and IFRS reports and the  C 51 data in the reports prepared in line with the Hungarian Accounting Standards (HAS) low none	С	48	Taxation	low	low	none
Any discrepancies between the data in the consolidated and IFRS reports and the C 51 data in the reports prepared in line with the Hungarian Accounting Standards (HAS) low low none	С	49	Environmental risks	low	low	none
C 51 data in the reports prepared in line with the Hungarian Accounting Standards (HAS) low low none	С	50	Risk of bankruptcy and liquidation proceedings	low	low	none
			Any discrepancies between the data in the consolidated and IFRS reports and the			
C 52 The risk of entering new geographical markets low low none	С	51	data in the reports prepared in line with the Hungarian Accounting Standards (HAS)	low	low	none
	С	52	The risk of entering new geographical markets	low	low	none

## Type of changes:

Updating and clarification of text and wording in the items below.

The quantitative effects of risks are presented in Sections III.3.16 and III.4.

A/ Macroeconomic and legal system related risk factors

## III.3.1 Risks stemming from the legal system

The legal system can be considered relatively underdeveloped in Hungary—where the ALTEO Group currently pursues its activities—and in the Company's various strategic target countries. According to conventional wisdom throughout these countries, laws change quite frequently, authority and court decisions are, on occasion, contradictory or inconsistent or difficult to construe. These circumstances can make it difficult for the Company to perform its tasks in a manner fully compliant with legal regulations, and this can expose the Company to arbitration, litigious, non-litigious and other risks of legal nature that affect its profitability.

#### III.3.2 Macroeconomic factors

The ALTEO Group's operations and profitability stands exposed to macroeconomic developments in Hungary and the countries of the European Union, particularly to how economic growth and industrial

production, as well as the financial position of general government shapes up. Certain negative developments in the macroeconomic environment may have adverse effects on the profitability of specific the ALTEO Group activities.

#### III.3.3 Taxation

The current taxation, contributions and duties payment regulations applicable to the ALTEO Group are subject to change in the future, meaning that it is particularly impossible to rule out potential increases in the rate of the special tax imposed on energy generators and energy traders, moreover that new taxes with adverse effects on enterprises active in the electricity sector could be imposed, any of which would, in turn, increase the ALTEO Group's tax liability. Applicable tax regulations are open to frequent and major changes, even with retroactive effect, and that could impact the ALTEO Group's sales revenue and profitability alike.

### III.3.4 State of danger in Hungary

In view of the armed conflict and humanitarian disaster in the Ukraine, and in order to avert their consequences in Hungary, the Government has declared a state of danger for the whole territory of Hungary with effect from May 25, 2022. It is not known when the armed conflict in the Ukraine will end and how long the resulting state of danger in Hungary will persist.

During the period of the special legal order, the Hungarian Government by taking over the legislative powers of the National Assembly may govern by decree, suspend or amend certain laws, and therefore the legislative environment may change frequently and in less predictable fashion. The energy sector, in which ALTEO Group is active, is considered to be of strategic importance and may, therefore, be particularly exposed to the uncertainties of state of danger-related legislation, and the Hungarian government may also place ALTEO Group under its supervision, thereby taking over the powers of ALTEO's supreme decision-making body. Such state of danger-related changes, uncertainties and measures may affect ALTEO Group's operations, revenues and profitability.

## III.3.5 Energy emergency

Several countries in the European Union have declared a first (early warning) or second (alert) level crisis situation in the first half of 2022 under their natural gas supply emergency plans, and the Hungarian Government declared an energy emergency on July 15, 2022, primarily due to the shortage of energy carriers in Europe as a result of the Russian-Ukrainian war and its consequences.

The energy emergency and its possible escalation may trigger processes other than normal market operation and may lead to restrictions and state intervention in the energy sector. Such processes and interventions may adversely affect the operations and profitability of ALTEO Group.

### III.3.6 Risks related to the United Kingdom leaving the European Union (Brexit)

The risk is not considered relevant to the Company's operations. Further description and further monitoring of the risk has been discontinued.

## B. Risks specific to the market and the industry

### III.3.7 Energy market regulation

The operation and profitability of the ALTEO Group greatly depend on the energy market regulations in Hungary and in the European Union, as well as on the application of such regulations, including in particular laws, authority and court practice, Hungarian and international processes, trade and operational regulations, as well as other applicable regulations relating to electricity generation, electricity trade, the market of ancillary services in the electricity industry, the utilization of renewable energy sources, energy and heat produced in cogeneration power plants, district heat generation and district heating services, natural gas trade, as well as allowance allocation and trade.

## III.3.8 Regulated prices

The various affiliates of the ALTEO Group engage in activity whose price is determined or capped through laws or authority regulations (including in particular the HEPURA, ministries and municipalities). These prices, which are prescribed by law or set by an authority, and any modifications in the material scope of official price regulation may have a significant impact on the profitability and competitiveness of the Company, as well as its various Subsidiaries.

### III.3.9 Electricity balancing reserve capacity system risks

The financial position of gas-fired power plants is significantly influenced by the pricing and accessibility of the balancing reserve capacity and energy markets of the electricity system. If, for any reason, access to these markets becomes limited with respect to **production** units within the sphere of business interests of the ALTEO Group, including a drop in service volumes attributable to a substantial fall in market prices, this may have an adverse impact on the business activity and profitability of the ALTEO Group. Considering that ALTEO Group is present on the balancing energy markets as a service provider as well as a buyer of services, a change in pricing in such markets may have a significant effect on the capacity of the Company to generate financial income.

## III.3.10 Changes to network connection rules

The financial position of gas-fired power plants is significantly influenced by the pricing and accessibility of the balancing reserve capacity and energy markets of the electricity system. If, for any reason, access to these markets becomes limited with respect to production units within the sphere of business interests of the ALTEO Group, including a drop in service volumes attributable to a substantial fall in market prices, this may have an adverse impact on the business activity and profitability of the ALTEO Group. Considering that ALTEO Group is present on the balancing energy markets as a service provider as well as a buyer of services, a change in pricing in such markets may have a significant effect on the capacity of the Company to generate financial income.

## III.3.11 Government grants

ALTEO Group's operation and profitability could depend on the amount of state subsidies applicable to the utilization of renewable energy sources and cogenerated energy in Hungary and the countries

of the European Union, as well as those for investment projects and operation, moreover on any future changes in government grants.

The European Commission has issued new guidelines for assessing the compatibility of all state aid subject to notification granted or planned to be granted from January 27, 2022 onwards in the fields of climate, environmental protection and energy (CEEAG). In the CEEAG, the Commission proposes that EU Member States amend their existing environmental and energy support schemes to comply with the CEEAG by December 31, 2023. Changes in state subsidy regimes, and especially in the KÁT and METÁR regulations, or a possible cancellation of applicable grants may have a significant impact on the operation, profitability, market position and competitiveness of the Company.

### III.3.12 CO2 emission market, CO2 quota allocation system and CO2 quota prices

The fourth EU ETS trading period (2021–2030) began on 1 January 2021. During this period, in addition to emission allowances received free of charge, emitters can acquire emission allowances solely at auctions or through secondary commercial channels. In the period between 2021 and 2030, specific power plants of ALTEO Group are going to be allocated, free of charge, an emission unit allowance that will decrease every year, based on the National Implementing Measure published by the Ministry for Technology and Industry and approved by the European Commission. A significant change compared to the third trading period is that in the fourth trading period, the free allocation available for a given year is largely determined by the level of activity of installations to be certified each year, as well as its changes. In the event of a 15% change in the activity level compared to the base period, the predetermined quota levels will need to be adjusted and approved by the European Commission in order for allocations to better reflect the actual activity of the installations.

Changes in the legal environmental and allocation system rules to achieve the climate policy targets, and the change in the price of emission allowances can have a considerable impact on the operating costs and economic results of ALTEO Group.

#### III.3.13 Changes in technology

Technological innovations can significantly improve the efficiency of the energy industry, especially in the area of renewable energy production. Technological development can not only reshape the technologies the ALTEO Group uses, but, in certain cases, might even completely eliminate their use. If ALTEO Group has no appropriate experience with or access (on account of patent protection or due to other grounds) to solutions and technologies that become prominent, this may lead to ALTEO Group losing market share, and a decrease in its revenues and profitability. There is no way to guarantee that the ALTEO Group will always be in a position to choose and procure, then operate—in a most profitable way—the most efficient technology.

#### **III.3.14** Competitive situation

There are multiple companies both in Europe and Hungary that have significant positions and experience, as well as advanced technologies, major capacities and financial strength—among them

state or municipal government owned and controlled ones—that compete on the ALTEO Group's various markets or may start competing with the ALTEO Group in the future. Should it become more intensive in the future, competition may necessitate unforeseen improvements and investments, furthermore, might also have a negative effect on the price of the ALTEO Group's services or increase the Group's costs, which may have an adverse effect on the ALTEO Group's bottom line, as measured on a consolidated basis.

#### **III.3.15** Funding risk

Preparing for and implementing investments and developments in the energy segment are capital-intensive processes requiring substantial funding. Changes in certain factors (including the general economic environment, credit markets, bank interest rates and foreign exchange [FX] rates) may increase ALTEO Group's financing needs and/or the costs of funding, make the accessing and repayment of funding more difficult, and cause delays in the same or even render it outright impossible, and this is understood to also include financing schemes already established on the date of this Information Memorandum.

ALTEO Group's bank loans have variable interest rates and are linked to reference interest rates, such as BUBOR. An unfavorable change in the interest rates could have an adverse effect on the profitability of the ALTEO Group. The ALTEO Group enters into interest rate swap (IRS) transactions to mitigate its interest rate exposure. Such transactions are concluded after due consideration of the respective economic environment, and facility-related terms and conditions. These transactions allow for reducing risk, however, the ALTEO Group is not able to completely eliminate negative risks stemming from variable interest rates.

ALTEO's current indebtedness in bonds fully comprises HUF-denominated, fixed annual interestbearing bonds.

The increase in energy prices and their growing volatility are increasing the deposit and bank guarantee requirements associated with the conclusion and maintenance of forward products. Additionally, late payments embodied in much shorter trade payment dates and the larger trade receivable portfolio arising from higher specific prices may increase the working capital financing needs of ALTEO Group members. As a result, ALTEO Group must use a much larger proportion of its financial assets to finance the increased deposit and bank guarantee and working capital needs than in previous years, which may divert funds from otherwise attractive investment opportunities. The time factor of these financing needs is uncertain, and it is not possible to predict when they will start and end.

#### III.3.16 Foreign exchange rate changes

The part of ALTEO Group's sales revenue generated in HUF and, on the expenditure side, not covered with FX-revenue, to be settled in FX or subject to foreign exchange rates, the Group may incur gain or loss, due to the changes in HUF and FX prices. As a consequence, any change in foreign exchange rates that is unfavorable for the ALTEO Group might have a negative effect on the business activity and

profitability of the ALTEO Group. ALTEO Group manages this exposure through hedging of the mentioned items, however, even so the resulting risks cannot be completely excluded.

The quantitative effect of exchange rate changes on the receivables and payables of the Group is shown in the table below:

Financial instrument	EUR	Effect of 5% change in exchange rate (HUF thousand)
Assets:		
Long-term deposits or loans given	1 770 118	35 424
Trade receivables	4 062 080	81 292
Other financial assets	4 715 370	94 366
Other receivables and accruals	11 279 366	225 728
Cash and cash equivalents	11 085 610	221 851
Liabilities:		
Finance lease liabilities	(755 901)	(15 127)
Advances received	(3 498 896)	(70 022)
Trade payables	(7 174 646)	(143 583)
Other long-term liabilities	(255 000)	(5 103)

#### III.3.17 Impact of international market developments on domestic trade

Market prices seen on foreign commodity exchanges have a major influence on energy prices in Hungary, even though these prices move, to a significant degree, on the basis of economic processes, as well as supply/demand conditions outside Hungary. The significant volatility of energy prices may force market players to reduce their risk exposure, which could lead to less favorable conditions for ALTEO Group, which in turn may have a negative impact on the Group's profitability.

## III.3.18 Risk of changing natural gas, electricity and heat energy price margins

Any changes in the difference between (margin on) the (procurement) price of natural gas and the price of electricity and/or heat that is sold influence the financial position of natural gas-fired power plants significantly. Were this margin to drop significantly, it could have a negative effect on the business and profitability of the ALTEO Group.

## III.3.19 Environmental legislation

Any unfavorable changes in the environmental legislation applicable to the ALTEO Group may generate surplus costs or additional investment requirements for the ALTEO Group.

#### III.3.20 Risks related to the spread of COVID-19

To the best of its knowledge, ALTEO Group does not have any direct customers or suppliers for its revenue-generating activities or services who are domiciled in countries that are under quarantine due to the COVID-19 virus as at the date of publication of this Basic Information Memorandum. However, COVID-19 may affect those markets where ALTEO Group is also active, and so it may have an indirect

impact on ALTEO Group's operations and profitability. The management of ALTEO Group is not in a position to assess the risks from the potential outcomes of COVID-19 in the entire supply chain or the risks indirectly affecting the Company.

The direct personnel of ALTEO Group and the workforce of its subcontractors and suppliers involved in each ongoing project may be affected by the spread of the COVID-19 virus and the measures taken or to be taken during the same. Illnesses can have a negative impact on ALTEO Group's work processes, the timing of ongoing projects and may also have detrimental effects on the labor market. The state of danger imposed in Hungary may have a negative impact on the profitability and liquidity on the clients and consumers of ALTEO Group and may also result in the decline of their demand for energy and willingness to invest, which may have a detrimental effect also on ALTEO Group's profit. ALTEO Group has taken the necessary measures to address the risks related to the protection of its employees' health and has set up a Pandemic Executive Board, and adopted a Pandemic Plan.

ALTEO Group's management continuously monitors events related to the COVID-19 virus and is prepared to take the necessary measures. At the same time, the effects of the COVID-19 virus and pandemic could be unpredictable and far reaching and thus, despite the preparedness of ALTEO Group, could have a negative impact on the business activity and profitability of ALTEO Group.

#### III.3.21 Illness of the workforce

In addition to COVID-19, there is a risk that ALTEO Group's direct staff and the workforce of its subcontractors and suppliers involved in certain ongoing projects may be affected by a contagious virus, bacteria, fungus, parasite or radiation-related illness, which could have a negative impact on ALTEO Group's work processes, the scheduling of ongoing projects and have adverse labor market consequences.

#### III.3.22 War risks

The ongoing war between Russia and Ukraine, and other wars and armed conflicts in general, can disrupt supply chains, affect procurement prices, cause delays or even the complete inability to implement investment projects and adversely affect labor market processes. Changes in these factors could result in additional costs, additional investment requirements or the failure of investment projects for ALTEO Group, and their scheduling is uncertain and cannot be predicted. As such, wars and armed conflicts may have a negative impact on the business and profitability of the ALTEO Group.

## C. Risks specific to the ALTEO Group:

#### III.3.23 Risks arising from operating the Virtual Power Plant

The income generating capacity of the ALTEO Virtual Power Plant and related production units within the sphere of business interests of the ALTEO Group is highly dependent on the availability and pricing of balancing reserve capacity and energy markets in the electricity system. If, for any reason, access to these markets becomes limited with respect to the ALTEO Virtual Power Plant, including a drop in

service volume attributable to a substantial fall in market prices or to regulatory changes, this may have a highly adverse impact on the business activity and profitability of ALTEO Group.

#### III.3.24 Political risks

The ALTEO Group provides some of its services to institutions which are owned by municipalities or are under the influence of municipalities or certain statutory corporations. Furthermore, the agreements made with such institutions have a major effect on the operation of certain members and projects of the ALTEO Group. The considerations governing the motivation of bodies having influence over such institutions may differ from the considerations of a rational, profit-oriented market player, which is a risk in terms of contract performance. Such risks arise primarily relating to the district heating generation activities of ALTEO-Therm (which performs district heating generation activities as well) at its Sopron, Kazincbarcika, Tiszaújváros and Zugló sites.

The occurrence of events that may be classified as political risks may have an adverse impact on the exposed Subsidiaries of ALTEO Group and, overall, the profitability of the ALTEO Group.

## III.3.25 Weather-dependent energy production

Part of the ALTEO Group's energy production capacities (e.g. wind turbines, solar power plants, hydropower plants) and the energy demand of certain buyers (e.g. heat demands) depend on the weather, therefore, changes in weather may significantly affect the profitability of the ALTEO Group. In the case of weather-dependent energy production, no major change can be expected in the average annual output, but within a year and between years, differences may occur. In the case of a weather-dependent change in energy demand, even longer-term trends of changes may develop (such as milder winters).

In the case of weather-dependent energy production, the Company relies on meteorological forecasts to estimate (schedule) the quantity of electricity that can potentially be generated. If the weather is not as predicted, there will be changes in the amount of electricity produced as compared to the plans (Day-Ahead or Intra-Day schedules), which may cause a significant loss for the ALTEO Group. See also Electricity balancing reserve capacity system risks.

The Company's strategy is to keep on developing weather-dependent, renewable energy production projects, and that might increase the dependence on weather in the future.

## III.3.26 The impact of weather on heat use

Various ALTEO Group Subsidiaries produce and sell heat and district heating. The needs of heat and district heating customers can be significantly affected by the weather and outside temperatures. Some of the heat supply and district heating sales agreements concluded by the Subsidiaries do not stipulate a mandatory minimum offtake quantity. In these cases, unplanned weather conditions may affect the revenues from the sale of heat and district heating and the adequacy of the hedging transactions entered into by ALTEO Group. Consequently, the impact of the weather on heat use may adversely affect the business activity and profitability of the ALTEO Group.

## III.3.27 Risks of growth

The ALTEO Group is in the phase of business growth, coupled with the growth of employee staffing, the number and value of the facilities and tools. The ALTEO Group is planning to expand further both in terms of business activities and geographical areas. There is no guarantee that the Company strategy will be successful and the Company will be able to manage this growth efficiently and successfully.

With contributions from its Subsidiaries, as per the present Information Memorandum, the Company is preparing several project implementations. In addition to the Company's intention, these project implementations depend on a number of other external factors. It cannot be guaranteed that these projects will be actually implemented, or will be implemented in accordance with the present Information Memorandum, furthermore, the implementation of other future projects may precede or substitute projects known as at the date of the present Information Memorandum.

Any of the potential risk events associated with growth may result in stagnation of the Company's growth or even operation at a loss.

#### III.3.28 Risks stemming from acquisitions, buying out projects and companies

The ALTEO Group wishes to implement its business plans partially via acquisition of already existing projects and/or buying out companies. Although acquisition targets always undergo detailed screening before the transaction, we cannot exclude the possibility of such financial, legal or technical events occurring in relation to an acquired project or company that may have an adverse effect on the business and profitability of the ALTEO Group.

Any of the potential risk events associated with the acquisition strategy may result in stagnation of the Company's growth or even operation at a loss.

#### III.3.29 Risks related to power plant project development and green-field investment

In ALTEO Group's business plans, licensing and implementation of green-field energy investments plays an important role. Although the ALTEO Group draws up careful technical, legal and profitability plans when preparing for project implementation, there is always a possibility that the authorization of specific projects becomes unreasonably long or impossible. During implementation phases, the ALTEO Group strives to contract main and subcontractors that offer appropriate guarantees and references, but even so, the possibility of disputes arising between the parties cannot be excluded in these phases.

Any of the potential risk events associated with green-field investments or development projects in power plants may result in stagnation of the ALTEO Group's growth or even operation at a loss.

#### III.3.30 Large-scale, customized projects

In line with the characteristics of the industry, a significant share of ALTEO Group's revenues comes from large-scale, customized projects. Consequently, completing or not implementing just a few projects may already make a big difference in terms of the Company's future revenues and profitability. These large-scale projects are frequently long-term (may take even several years), require

a long-term allocation of significant resources and are, in several cases, implemented using subcontractors. An eventual failure of or loss on such large-scale investments may have a significant negative impact on ALTEO Group's profitability.

#### III.3.31 Energy trade risks

Changes in the demand on electricity and natural gas markets may have a profound impact on the revenues, profitability and strategic expansion plans of the ALTEO Group.

During ALTEO Group's energy trading activities, portfolio planning is done on the basis of data service from consumers and the Group's calculations. A planning error or incorrect data report may lead to an inappropriate procurement strategy, where a subsequent correction can cause losses to the ALTEO Group.

The Company seeks to cover 100% of the annual consumer demand, in shorter periods, however, open positions may remain due to natural seasonality, which are mainly closed on the spot and balancing energy markets. Prices on the spot and balancing energy markets cannot be planned in advance, any change in these markets may impact the profitability of the ALTEO Group.

Natural gas and electricity volumes are mainly contracted through low-risk wholesale partners and, to a lesser extent, through exchanges. Trading is continuous, and therefore the prices of products change on a daily basis, given that the trading in exchange-traded products is continuous. Day-by-day price movements, sometimes with significant changes, may represent a risk in the case of longer-term consumer proposals, however such risk is mitigated by the Company by issuing indicative quotes (not binding for the trader). Even though the ALTEO Group performs its retail trade activities on the basis of a risk management procedure adopted by the Board of Directors; a potential erroneous transaction may have a significant negative effect on the profitability of the ALTEO Group.

The income generating capacity of the ALTEO Virtual Power Plant and related production units within the sphere of business interests of the ALTEO Group is highly exposed to trading on various futures and spot markets. The hedging of electricity positions for planned heat and electricity sales takes place on the wholesale markets, while the short-term adjustment of positions and certain contractual electricity sales obligations on the spot markets (HUPX DAM and IDM). If the electricity generation positions to be taken and hedged are incorrectly determined, their adjustment may affect the profitability of the ALTEO Group due to changes in the market price environment. Furthermore, the loss of access to spot markets due to mismanaged collateral needs could also have a significant impact on the finance income of the ALTEO Group.

ALTEO Group has a strategic fuel purchase contract, where the amount of the financial guarantee is greatly exposed to the changes in the market price of the given fuel. In the event of an adverse price movement, additional collateral may be required, which could have a negative impact on the financial position of the ALTEO Group.

#### III.3.32 Operating risks

The economic performance of the ALTEO Group depends on the proper operation of its projects, which may be influenced by several factors, such as:

- costs of general and unexpected maintenance or renewals;
- unplanned outage or shutdown due to malfunction of the equipment;
- natural disasters (fire, flood, earthquake, storm and other natural disasters);
- change in operative parameters;
- change in operating costs;
- eventual errors during operations; and
- dependence on third-party operators.

The energy generating Subsidiaries of the ALTEO Group (with the exception of Pannon Szélerőmű Kft.) have in place "all risk" type property insurance policies for machinery breakdown and outage, as well certain natural disasters. These provide cover for damages traceable to such causes and also apply to liability insurance policies as well, where a cover is provided for third-party damage caused by energy generating activities. However, it is not excluded that a loss event is partially or entirely outside the scope of the risk assumed by the insurer, and so, the insurant—either as the injured party or the responsible party—may be obliged to bear the damage.

The occurrence of any operational risks may have a highly adverse impact on the perception and profitability of the ALTEO Group.

#### III.3.33 Fuel risk

The price of strategic fuels used by the ALTEO Group follows market processes. The possibility that the price of the fuel procured by the ALTEO Group will increase in the future, cannot be ruled out, which can have a negative effect on the Group's profitability.

For ALTEO Group's power plants burning hydrocarbons, the key types of fuel (primarily natural gas) are procured from third-party suppliers. The natural gas transport agreements made by the ALTEO Group are in line with the practices used by the entire industry. Despite that, there is no guarantee that the fuel required for fueling the power plants will always be available, and it is especially difficult to plan with fuel supply in the case of external events. The natural gas transport agreements made by the ALTEO Group are also in line with the practices used by the entire industry and these may include an offtake (a.k.a. "take-or-pay") obligation, for the respective period, with a certain tolerance band. In the event of a significant drop in natural gas consumption, the incurrence of a penalty by the ALTEO Group due to gas not taken over cannot be completely ruled out, and such an occurrence would have an adverse impact on the profitability of the ALTEO Group.

## III.3.34 Renewing and/or refinancing outstanding debts

In addition to loans granted by financial institutions, ALTEO Group uses in part bonds – issued by ALTEO either in a private or public offering – to fund its financing needs. As at the date of this Information Memorandum, the ALTEO Group holds a bond portfolio with a face value of HUF 12,400 million.

Negative changes and risks in the business prospects of the ALTEO Group, in the general financing environment, in the interest environment or in the general capital market atmosphere may have a negative effect on the renewal of bond debt and the refinancing of the ALTEO Group's outstanding loans would be possible only with significantly worse conditions or it might even become impossible. These circumstances may have a negative effect on future financing and on the financial situation of the ALTEO Group.

#### III.3.35 Information technology systems

The activity of the ALTEO Group (in particular, the supervision of the power plants) depends on the information technology systems. The inadequate operation or security of the ALTEO Group's information technology (IT) systems may have adverse consequences for the business and profitability of the ALTEO Group.

#### III.3.36 Wholesale partner risks

If the partner in a wholesale transaction does not deliver or accept the contracted amount of energy, or cannot pay for the energy delivered, such failed transactions may lead to short- or long-term losses for the Company. Although the ALTEO Group exercises utmost care in selecting its partners, any failure by them to meet their obligations would have a negative impact on the profitability of the ALTEO Group.

### III.3.37 Dependence on third-party suppliers

During the implementation of energy investments, the ALTEO Group greatly depends on the suppliers, manufacturers of certain equipment, as well as on the implementers and subcontractors, and that may have an impact on the implementation of the investments. The ALTEO Group does not always have full control over the equipment, installations and materials. If, for any reason, manufacturers or suppliers fail to deliver the equipment ordered by the ALTEO Group at the right time, for the right price and in the right quality, delays may occur in the implementation of investments and additional costs may arise, which may have an adverse impact on the profitability of the ALTEO Group.

## III.3.38 Buyer risk

A significant share of the ALTEO Group's revenues comes from a small number of buyers making large purchases. Consequently, winning or losing a client contract may already make a big difference in terms of the Company's future revenues and profitability.

As a consequence of having significant buyers, the ALTEO Group is exposed to non-payment risk. If an important buyer of the ALTEO Group fails to pay or pays lately, that might cause a significant loss to the ALTEO Group.

The ALTEO Group has fixed-term contracts with its significant buyers, suppliers and financing partners. There is no guarantee that after the expiry of these contracts, the parties can reach an agreement regarding the extension of these contracts. Even fixed-term contracts offer no guarantee against their termination before the end of their specified term due to some unexpected or exceptional event.

ALTEO Group sells electricity and provides district heating services for certain public institution users. Upon request from such users, the relevant Subsidiary is obliged to provide an exemption from termination due to late payment (a moratorium), for a specified period, subject to the conditions laid down by law. Costs occurred due to the moratorium must be borne by the relevant Subsidiary.

## III.3.39 The risk of introducing and using new power plant technologies

In accordance with its business plans, the ALTEO Group may introduce into the portfolio certain technologies that were not included in their power plant portfolio until now. Although the ALTEO Group implements only proven technologies holding a number of references, if the performance of a given technology is lower than previously projected, it may cause a loss to the ALTEO Group.

## III.3.40 The risk of key managers and/or employees leaving the Company

The performance and success of the ALTEO Group greatly depends on the experience and availability of its managers and key employees. The departure of executives and key employees from Company could have a negative impact on the ALTEO Group's operation and profitability.

### III.3.41 Official decisions

In addition to the tax authority, several other authorities (such as the Central Bank of Hungary and HEPURA) are entitled to check the proper functioning of the rules at the ALTEO Group. The ALTEO Group does everything that can reasonably be expected of it to ensure the compliance of its operation with the requirements stipulated by the law or the authorities. Nevertheless, the possibility that future inspections and audits by the authorities will result in statements leading to substantial expenses for the ALTEO Group, or that the competent authorities will impose certain sanctions (such as penalty, suspension of operation or withdrawal of the license required for operation) against some companies of the ALTEO Group cannot be excluded, which may have an adverse impact on the perception and profitability of the Company.

#### III.3.42 Key licenses and qualifications

For performing their activities, members of the ALTEO Group need numerous permits and licenses (e.g. electricity trading license, natural gas trading license, small power plant consolidated permit, district heating production license, KÁT permit, as well as environmental and water rights licenses). If these certificates, qualifications and licenses are revoked or not extended, the business of the ALTEO

Group would be profoundly limited. Therefore, this could have a significant negative impact on the Group's profitability.

## III.3.43 The risk of not fulfilling the obligations associated with operating its own balancing group

As part of electricity trading activity, the various ALTEO Group Subsidiaries operate a balancing group of their own, an accounting organization with the membership of electricity users and electricity producers in contractual relationship with the various ALTEO Group Subsidiaries, and perform their related tasks specified in the laws and electricity supply regulations. The various ALTEO Group Subsidiaries themselves have all licenses, financial securities, assets and resources required for operating the balancing group, but in the case of a malfunctioning or a shortage, they may not be able to perform their duties as the entities responsible for the balancing group, therefore, they would have to bear all relevant damages and fines.

The various ALTEO Group Subsidiaries are involved in a balancing group cooperation with several balancing group managers. Should these balancing group managers suspend or terminate their activities, the transfer of their tasks may imply significant costs for the ALTEO Group and, if the transfer of the tasks performed by the balancing group managers cannot be settled immediately, without problems, then, even a significant amount of surcharge payment obligation may result from it.

#### III.3.44 Risks related to the RPM business

In relation to the RPM Business, short-term (~1 year) contracts are typically concluded. Within the framework of this business, certain Subsidiaries of the ALTEO Group also perform scheduling group representative functions, which includes them being responsible for the submission of schedules on time and in compliance with legal and other regulations. If the schedules deviate from the actual production profile, such deviation generates balancing energy costs for the ALTEO Group. Such costs may reduce the profitability of the RPM Business, which may even become loss-making.

### III.3.45 Options to purchase certain means of production

Third parties have options to purchase certain means of production of the ALTEO Group. If the relevant contracts are not amended or new service contracts are not signed, these assets will not contribute to the Company's revenues and profits after the time when they are sold. Apart from that, the Company may suffer losses from such sale transactions. In its business plans, the Company anticipates the expiration of these contracts and the loss of ownership of the means of production; any contract renewals or the retention or more favorable sale of ownership will result in additional profits compared to the plans.

On the basis of the investment and long-term heat supply contracts concluded between the legal predecessors of ALTEO-Therm Kft. and the local municipalities of Kazincbarcika, Ózd and Tiszaújváros, the municipalities are entitled to buy these heating power plants upon the expiry of such contracts, at the value specified in the accounting records. The Tiszaújváros contract has been extended until 2035, while the Kazincbarcika and Ózd contract until 2032 and 2030, respectively. Under a purchase

option contract between MOL Petrochemicals Co. Ltd. and Sinergy on the Tisza-WTP business quota, MOL Petrochemicals Co. Ltd. is entitled to purchase, until June 30, 2027 at the latest, the Tisza-WTP business quota at a price calculated according to the methodology specified in the contract.

Under a long-term contract concluded by Zugló-Therm, legal predecessor of ALTEO-Therm and FŐTÁV Zrt on purchasing and selling heat energy, as well as an agreement establishing a purchase option, concluded at the same time, upon expiry of that contract (expected by May 31, 2030) or in the case of termination by Zugló-Therm, FŐTÁV Zrt is entitled to buy the gas engine block heating power plant established by Zugló-Therm for an amount of EUR 1, further to its decision adopted at its discretion. If FŐTÁV Zrt. fails to exercise its purchase option, and the parties are unable to reach an agreement on the future of the heating power plant, ALTEO-Therm will be obliged to demolish it at its own expense and restore the property used by it for this purpose to its original condition.

## III.3.46 Business relationships associated with the Owners' Group

The ALTEO Group is part of the Owners' Group, and there are several business relationships between the two groups. A portion of the ALTEO Group's revenues and services used comes from the Ownership Group. There is no guarantee that in the case of an eventual future change in the ownership structure of the Company or of these businesses the relationship of the ALTEO Group with these businesses remains unchanged. The termination of these buyer, financing and supplier relationships may have a negative effect on the profitability of the ALTEO Group and limit its options to access funding in the future.

## III.3.47 The risk of being categorized as a de facto group of companies

The ALTEO Group includes several Subsidiaries. In the case of ALTEO Group, in the absence of a uniform business policy or, in the case of certain Subsidiaries, the lack of other conditions, no control agreement was concluded and ALTEO Group does not qualify as a recognized company group. At the same time, it cannot be excluded that based on the request of a legal entity with an interest of legal nature, the court will oblige the member companies of ALTEO Group to enter into a subordination agreement and to initiate the registration of the company group with the Court of Registration, or categorize ALTEO Group as an actual company group even in the lack of a court registration. In a situation like that, if a subsidiary was liquidated, the Company would be obligated to honor its debt repayment obligations toward the creditors, except if it can prove that the insolvency was not the consequence of the company group's integrated business policy.

#### III.3.48 Taxation

The ALTEO Group does everything that can reasonably be expected of it to ensure that its operation is in compliance with the regulations, but it cannot be excluded that a future tax audit will result in substantial expenses in the form of a tax liability payable by the Company or its subsidiaries. The findings of the audits performed by the National Tax Authority at the Group in 2022 did not result in any noteworthy changes in the tax positions of the Company, and the Company met all obligations imposed on it on the basis of those findings.

In certain acquisition contracts, the parties to the contract acting as sellers to the ALTEO Group accepted a full guarantee for the period of tax law limitation for the reimbursement of the tax debts of the target companies for the periods prior to their joining the ALTEO Group. Nevertheless, there is no guarantee that any claims for reimbursement against the sellers may be fully enforceable, which may result in a loss for the ALTEO Group.

#### III.3.49 Environmental risks

During their activities the ALTEO Group's companies use materials and apply technologies that could be harmful to the environment if used inappropriately, not complying with the laws or the applicable licenses. Members of the ALTEO Group have the necessary environmental licenses and policies in place, and their expert staff do their job with special care as required by the nature of this business. But there could be extraordinary events which may entail invoking the environmental remediation obligation of the affected company or imposing a fine, or may lead to enforcing claims against the affected company. The ALTEO Group's insurance policies may not provide any cover or full cover for damages and costs resulting from such events, which may result in a loss for ALTEO Group.

## III.3.50 Risk of bankruptcy and liquidation proceedings

If the court requires bankruptcy proceedings to be instituted against the Company, the Company will be granted a payment extension. Pursuant to Section 10(4) of the Bankruptcy Act, the term of payment is extended until 00:00 a.m. on the second business day following the 120<sup>th</sup> day from the publication of the decision on the bankruptcy proceedings. Under certain conditions, the extension may be prolonged for up to 365 days from the start date of the bankruptcy proceedings. In the event of liquidation proceedings, the Bond claims of Bondholders will be satisfied as other receivables pursuant to Section 57(e) of the Bankruptcy Act. Any bankruptcy or liquidation proceedings initiated against the Company would have a significantly adverse impact on the rate of Bonds and the probability of their full repayment.

## III.3.51 Any discrepancies between the data in the consolidated and IFRS reports and the data in the reports prepared in line with the Hungarian Accounting Standards (HAS)

The Company and its Subsidiaries prepare individual reports in line with HAS for each financial year. However, beginning with the financial year of 2010, the Company prepares a consolidated financial statement according to the IFRS standards. Furthermore, since 2017, the Company prepares even its separate financial statement in line with the IFRS standards. Valuation and presentation principles applied in the reports of subsidiaries and of the Company prepared according to the HAS requirements are different from those applied in the consolidated financial statement. Due to the differences in the accounting systems, the information content of the simple aggregation of the separate HAS financial statements and that of the consolidated IFRS financial statement are independent and separate.

## III.3.52 The risk of entering new geographical markets

The ALTEO Group might implement acquisitions and green-field investments overseas as well, therefore, any unfavorable changes in the macroeconomic, business, regulatory and/or legal environment of the

target countries may have an adverse effect on the financial performance of the projects obtained through acquisition or implemented through green-field investments and consequently, on the profitability of the ALTEO Group.

## III.4 Financial risks and their management

Over and above the listing of risks in Section III.3, in this section the Group presents its risks related to financial asset and receivables, the way they are managed, and it analyzes its risk management objectives in the current period.

## III.4.1 Recovery risk and its management

The policy and procedures in effect have the objective of laying down the framework and fundamental principles of the trade debtors and debt collection for the Group so as to minimize credit risk from late payment or non-payment of customers, as well as to continuously monitor risks and to provide financial assistance to sales processes, in line with the Group's sales strategy and risk-bearing capacity. The Group has classified its products and services into the following risk categories: The Group employs various systems of collateral tailored to categories of products and services, see table.

Assessed risk categories	Group Risk characteristics of the category,
managed collectively	risk management procedures
Retail trade in natural gas	In establishing a customer portfolio, diversification by industry and
and electricity	company size reduces risk.
	Before establishing trade relations, our partners undergo a customer
	rating based on internal and external information, and the rating is reviewed annually.
	For covering pure customer credit risk, the preferred types of
	collaterals include credit insurance, bank guarantees, cash and
	deposits. In 2022 we entered into an agreement with a credit insurer
	to insure receivables; furthermore, for the time being we have
	switched to lower-risk bidding arrangements, meaning advance
	payment and stock exchange indexed offers.
	We monitor our receivables on a daily basis.
	In the event of default, the act regulating the electricity sector allows,
	as the last resort, partners to be excluded from consumption.
District heating	Customers are typically municipality-owned heat suppliers; they are
	monitored continuously. In addition to maintaining the level of trade
	receivables, we continuously consult with Customers to ensure
	recovery.
Business and project	Customers are subjected to a pre-qualification assessment; non-
development	payment related risk is managed by requiring financial performance
	guarantees (bank guarantee, security deposit).
Large corporate clients	Customers possess the critical infrastructure of the Hungarian
(energy services)	corporate sector; they are mostly listed companies operating in
	a transparent manner. Customers are monitored continuously.

Assessed risk categories	Group Risk characteristics of the category,		
managed collectively	risk management procedures		
Wholesale trade in	The settlement of sales through the power exchange is assured by		
electricity	the regulations of the exchange. Trading partners (may) use		
	performance guarantees vis-à-vis each other.		
System Operator	The risk rating of the system operator is the same as that of		
(MAVIR Zrt.) – KÁT	Hungary. All the generators in Hungary that sell in the KÁT system		
	are required to be members solely of this balancing group;		
	the consideration for their production is covered by the fee		
	component allocated to non-retail users as specified in Section 13/A		
	of the Electricity Act. The system has been operating for over one		
	decade without any financial problems.		
System Operator	With regard to the collection of the consideration payable for those		
(MAVIR Zrt.) – ancillary	services, see the comments on KÁT above.		
services			
Lease receivables	The value of the receivables is guaranteed by the title of the assets		
	concerned.		

In 2020, the restrictions on business operation and on the working of sectors due to the COVID-19 pandemic resulted in an increased client risk; as a result, the Group identified an increasing risk value. The risk factors that increased in 2020 were continued to be taken into account and quantified in the course of the review of the ECL model in 2022. During the current year, it was not necessary to draw down bank guarantees or any other collateral pledged by clients.

The details of the Group's receivables and the expected losses relating to such receivables are presented in Sections IV.14; IV.17 and IV.19.

## III.4.2 Liquidity risk and its management

The Group makes liquidity plans, in which it examines liquidity positions and, having analyzed the plans, ensures in advance, in due time, that sufficient liquidity is maintained.

- The Group has a cash pool system settled through banks, available to its members, which is successful in managing cash use and demand within the Group at different times and in different amounts.
- Furthermore, the Group has shared bank liquidity facilities, the availability of which assures sufficient and flexible liquidity options for the Group.
- The 10-year bonds issued in 2019 and 2020 changed the composition of the sources of the liquid cash assets available to the Group; the shift of liabilities towards long term has considerably improved short- and medium-term liquidity.

The future cash flows of the borrowings and bonds, and also the credit terms are explained in detail in Sections IV.21 and IV.22.

The maturity dates of the Group's financial instruments are the following:

Financial instances and		Maturity		
Financial instruments	within 1 year	2-5 years	more than 5 years	
Assets:				
Long-term deposits or loans given	-	969 602	-	
Trade receivables	24 562 537	-	-	
Other financial assets	8 500 254	-	-	
Other receivables and accruals	12 057 221	-	-	
Income tax receivables	193 124	-	-	
Liabilities:				
Debts on the issue of bonds	-	-	12 658 274	
Loans and borrowings	7 185 732	2 165 951	4 504 100	
Finance lease liabilities	391 600	955 463	893 134	
Advances received	1 499 254	-	-	
Trade payables	11 282 617	-	-	
Other long-term liabilities	-	944 980	293 036	
Other short-term liabilities and accruals	24 885 619	-	-	
Income tax liabilities	1 046 918	-	-	

### III.4.3 Interest rate risk and its management

The Group is financed through fixed-interest bonds and variable-interest project loans.

- To fix the interest rates of project loans, the Group has entered into interest rate swaps, in which it agrees to exchange the variable cash flows, for a predefined period, to fixed cash flows with respect to the principal amount. The effects of these swaps are considered by the Group to be cash flow hedges.
- The Group regards hedging transactions to be efficient as they were concluded with the lending bank, adjusted to the terms of the loans in question.

There is no interest rate risk in the case of loans hedged by interest rate hedging transactions.

In the case of the Group's loan not hedged by interest rate hedging transactions, a 5% change in BUBOR results in the following changes in interest expenses per day:

Interest rate risk	HUF thousand	BUBOR change +/- 5%
Short-term parent company loan not hedged by interest rate hedging transactions	6 000 000	822

### III.4.4 Foreign exchange risk and its management

The Group's exposure to foreign exchange risk arises when the income from and expenses of transactions are denominated in different currencies. The Group has no significant hidden foreign exchange risks (embedded derivatives) regarding its activities.

Risk to be managed	Hedge transaction	Objective
Change in the exchange rate of	Hedging of the net foreign	The target is 95%.
electricity purchase and sale in	exchange position (EUR) through	
the retail trade	forward contracts (mostly to buy)	
Change of the components of	Foreign exchange forward	Total hedging of the FX
district heat production (gas,	transactions to hedge the EUR	exposure of the regulated
CO <sub>2</sub> ) relative to the regulated	consideration for energy carriers	heat price
(fixed) exchange rate	required for heat production	

### III.4.5 Risk arising from changes in energy product prices and its management

Due to its scope of activities, the Group is considerably exposed to the variations in the prices of energy carriers, but such risk is managed by appropriate pricing and by hedging transactions.

Risk to be managed	Hedge transaction	Objective
(hedged transaction)		
Volume and price components	Entering into forward gas	Maximum hedging for the gas
of the gas necessary for the	hedging transactions when the	price specified in the decree
production of district heating	HEPURA district heating rate is	regulating the district heating
subject to regulated price	established	price, as well as for the
		necessary volumes
Market-priced heat generation	Use of price formulas to reflect	Sustainable heat generation
	the inputs necessary for the	through optimizing the co-
	heat generated (gas) as well as	generation of electricity
	other features of production	

## III.4.6 Description of hedge relationships – objectives and procedures relevant for hedges and hedging policy

IFRS 9 provides for the terms of hedge accounting, and the Group complies with the requirements set out in IFRS 9: the Group keeps a register of the hedged items and hedging instruments, the hedging relationships have been identified, the hedging relationships exist and are effective.

- With respect to the volume and price risk of energy products, the Group has set up plans and risk management models regarding the various business segments. These models calculate the type and value of the necessary hedge transactions in accordance with the contracts and plans in effect. Hedge transactions are concluded on that basis.
- In the case of district heating, due to the non-obligatory volume purchase, the Group continuously assesses the relationship of hedged items and hedging instruments relating to the production of heat. The volume to be hedged is based on historic data of several years as well as on consumption forecasts. In the current period, the relationship was effective, with no relationships discontinued.
- In the case of FX risk, the Group covers the foreign exchange risk of its future purchases to be settled in a foreign currency in the next 12 months by concluding hedging transactions. The maturity date of the hedging transactions is as close to the date of expected payment as possible.
- The Group regards interest rate hedging (IRS) transactions to be efficient as they were concluded with the lending bank, adjusted to the terms of the loans in question.

## III.4.7 Managing capital

By transforming its capital structure, the Group intends to retain its capacity to operate continuously in order to provide profit for its shareholders and maintain an optimal capital structure for the sake of reducing the cost of capital. In order to preserve or adjust capital structure, the Board of Directors proposes to the General Meeting the amount of dividends to be paid to shareholders, and acting within

its authorization received from the General Meeting, it decides, in connection with the capital structure or at its discretion, on capital increase and issuing new shares, or submits a proposal to that effect to the General Meeting.

The Group complies with the statutory capital requirements applicable to it. In performing a review of that, the Group observes the requirements of Act V of 2013 on the Civil Code (of Hungary). The table below shows equity and its ratio relative to issued capital:

	Year ending on	Year ending on
Equity to issued capital ratio	12/31/2022	12/31/2021
	HUF thousand	HUF thousand
Issued capital	249 066	242 235
Equity	26 687 862	19 009 318
Equity to issued capital ratio	107.15	78.47

## IV Notes to the statement of profit or loss and other comprehensive income

### IV.1 Revenue

Revenues	12/31/2022 HUF thousand 12 months	12/31/2021 HUF thousand 12 months
Electricity production*	28 850 234	10 855 720
Heatsales	26 117 359	5 850 254
Electric power trade*	19 482 859	11 545 232
Electricity capacity charge*	17 249 264	8 227 237
Gas trade	4 257 203	3 892 114
Operation and maintenance (O&M)	3 624 369	2 853 248
Energy industry service fees and projects	1 338 169	631 399
Waste management	1 257 917	232 917
Trade commission revenues	574 203	37 075
E-mobility service	183 011	51 967
Other revenues	66 134	47 058
Operating lease income	26 331	25 085
Finance lease income	-	142
Total	103 027 053	44 249 448

Revenue contains returns attributable to the Group's core activity.

\*In the 2021 statement the electrical energy revenue of Sinergy Energiakereskedő Kft. from sales to third parties of electricity produced within the Group was recognized among the revenues of electricity trading. The activity of Sinergy Energiakereskedő Kft. consists in electricity production and the sale of electricity capacity; therefore for the sake of comparability, the revenue from electricity sales to third

parties, in the amount of HUF 4,241,090 thousand, is recognized in Revenue from electricity generation.

The electricity capacity charge, in the amount of HUF 8,227,237 thousand, has been removed from the revenues of electricity production, and is recognized by the Group separately in this statement.

#### **Activities of the Group:**

<u>Electricity production:</u> In the course of production, the Group produces the energy sold through its own power plants. The operations of the Virtual Power Plant are recognized among the revenues of production, including the full management of scheduling services, HEPURA and MAVIR data reporting and administration, and real-time production monitoring activities for our contracted partners' power generation units.

<u>Electricity capacity charge</u>: in order to maintain balance in the system, the Hungarian system operator (MAVIR) procures various types of balancing reserve capacities (FCR, aFRR, mFRR) from market actors with the appropriate authorization; the capacity charge is the consideration. The consideration for the ability of the Group's generation facilities to alter such reserved, accredited load is recognized here.

<u>Electricity and gas trade</u>: the retail activity of the purchase and resale of electricity and gas to final consumers. The commercial segment purchases energy from within the Group and also from other trading partners.

<u>Heat sales</u>: In the course of production, the Group produces the heat energy in its own power plants, and sells it to district heating companies under long-term contracts.

<u>Operation and maintenance (O&M):</u> The Group carries out operation and maintenance activities related to power plants and energy generating equipment.

<u>Implementation of energy industry projects:</u> For energy industry project activities, revenue is presented by stage of completion.

<u>Waste management:</u> the revenue of the waste management activity launched in 2019 is presented here.

<u>E-mobility service:</u> operation of licensed charging equipment and e-mobility services for residential and corporate customers

<u>Operating lease income:</u> The Group gives certain parts of its properties at the sites of Alteo-Therm Kft. in Sopron and Győr to operating lease (based on lease agreements). Lease contracts are concluded for

an indefinite term. The Group does not have any separate dedicated assets for leasing purposes; however, it leases some of its own assets. The Group does not sublease its leased assets.

<u>Finance lease income</u>: The lease interest rate in contracts classified as long-term leases in accordance with the rules of IFRS16 is presented here.

<u>Other revenues</u>: accounting services provided to third parties and revenues that are not classifiable in other activities are recognized as other revenues.

Other activities in the business period requiring special principles of presentation:

- In the current year the Group had no discontinuing operations.
- The Group did not have interest, royalty or dividend, which should be recognized as revenue.

Turnover items not recognized in the revenue:

The Group leaves out taxes, fees recovered on behalf of the state or some other party from
its revenues and recognizes them as items decreasing expenses (consolidates revenues and
expenses). For an itemized list, see Section II.5.7

### IV.2 Material expenses

Material expenses include items attributable to the Group's core activity only, as they are not considered expenses connected to discontinued activities.

	12/31/2022	12/31/2021
Material expenses	<b>HUF thousand</b>	HUF thousand
	12 months	12 months
Energy carrier - electricity	(35 313 433)	(10 094 979)
Energy carrier - gas	(28 777 446)	(10 683 258)
Material and service needs of maintenance and projects	(2 977 519)	(2 380 998)
Expert services (counselling, auditing, IT)	(896 233)	(633 639)
Waste management services	(851 883)	(178 417)
Bank expenses, insurance	(343 191)	(271 792)
Agent's commission	(253 828)	(573 071)
Rent (office, machinery, vehicles, data cables, IT)	(191 870)	(133 293)
Other	(188 092)	(126 421)
Other fuels and water	(184 934)	(129 604)
Administration and office costs	(162 183)	(100 641)
HSE, ISO, environmental protection	(154 431)	(162 441)
Marketing	(83 859)	(107 125)
Fees paid to authorities, duties	(63 674)	(41 258)
Cost of E-mobility service	(6 253)	(7 507)
Total	(70 448 829)	(25 624 444)

# **IV.3** Personnel expenses

The personnel expenses line contains the wages, other disbursements of the Group and the related benefit expenses.

Personnel expenses	12/31/2022 HUF thousand 12 months	12/31/2021 HUF thousand 12 months
Wages	(4 065 501)	(2 960 051)
Other personnel expenses	(452 972)	(417 830)
IFRS 2 remuneration	(830 840)	(261 274)
Employee reward program	-	(2 460)
Contributions	(602 336)	(550 622)
Total	(5 951 649)	(4 192 237)

<u>Share-based payment expenses:</u> The profit effects on the shares granted to the employees as benefit are also recognized as part of the personnel expenses. For more details on related presentations see Section IV.35.

### Information concerning employees

Average statistical headcount	2022	2021
ALTEO Nyrt.	291	270
FE-Group Invest Zrt.	92	N/A

The closing headcount of the Group on 12/31/2022 was 413 people.

### IV.4 Other revenues and expenses, net

Profit or loss from other revenues and expenses	12/31/2022 HUF thousand 12 months	12/31/2021 HUF thousand 12 months
Other expenses:	(6,880,773)	(2,035,658)
CO <sub>2</sub> expenses	(2,385,689)	(1,275,960)
Parafiscal contributions, fees, payment obligations	(2,057,062)	(52,534)
Fines, compensation, default interest paid	(1,808,019)	(414,747)
Impairment of inventories and receivables	(310,138)	(119,856)
METÁR overcompensation	(258,134)	(56,446)
Provisions released (recognized)	(36,856)	(39,791)
Grants, released receivables	(32,952)	(9,639)
Scrapping of fixed and intangible assets	(2,298)	(12,612)
Sale of fixed and intangible assets	2,995	(557)
EEOS quota expense (and release)	7,380	(53,516)
Other revenues:	115,911	240,053
Subsidies and grants received	65,960	68,696
Fines, compensation, default interest received	20,453	24,118
Income from (expenses of) loss events	17,618	141,216
Other settlements	11,880	6,023
Total	(6,764,862)	(1,795,605)

- CO2 expenditure includes the current year's expenditure on CO2 emission allowances related to electricity production.
- The tax payable by the Group as balance reserve capacity provider stipulated in Section 3/A of Government Decree 197/2022. (VI. 4.) on windfall taxes is recognized among tax-type expenses. The tax base is the (financially realized) revenue received as consideration for the service. In 2022 the tax rate was 13% of the tax base. In 2023 the rate of that tax will be 10%.
- Fines paid include the surcharge fees imposed by MAVIR relating to the regulation of renewable power plants.
- Impairment of inventories and receivables includes the depreciation of inventories to their market value and the individual impairment, and impairment recognized based on the ECL model for receivables
- METÁR overcompensation includes the amounts claimed by the MAVIR Group under the rules of the support system.
- Detailed description of the information concerning the preparation and release of provisions is in Note II.5.7.
- It contains the pro rata temporis amount of grants received from the grants awarded for the establishment of the assets. (Energy storage renovation in Füredi u. in Felsődobsza and industrial development grant for the development of the Waste Management business)
- The most significant items among the items in the Fines, compensation, default interest received line were penalties, contract termination penalties received for non-performance of the schedule keeping obligation related to energy production and trade, and the amount of refunds relating to the KÁT system.
- The difference of the obligation of the Group and release of the same for the year 2022 under the Energy Efficiency Obligation Scheme has been recognized as an EEOS quota expense (and release)
- Other items include income and expenses not categorized elsewhere, such as settlements on partner and tax current accounts, rounding differences, levies not classified as income tax and derecognition of time-barred liabilities.

### IV.5 Capitalized own production

	12/31/2022	12/31/2021
Capitalized own production	<b>HUF thousand</b>	HUF thousand
	12 months	12 months
Capitalized production from material expenses	-	6 175
Capitalized production from personnel expenses	358 915	236 651
Total	358 915	242 826

Personnel and other material expenses directly related to the investments made within the group are recognized in capitalized own performances.

# IV.6 Finance income, expenditures, net

Within finance income and expenses, the main element in exchange differences was the unrealized exchange loss at year-end. Exchange differences incurred on the foreign currency transactions of the Group.

The impairment of the loan granted to Energigas Kft. (third party) and the amount of damages paid by the Group for terminated electricity trading contracts were recognized in other financial accounts.

	12/31/2022	12/31/2021
Net financial income	HUF thousand	HUF thousand
	12 months	12 months
Finance income	3 010 721	384 928
Received/receivable interest	547 319	53 175
Exchange rate gains	2 463 402	331 546
Other finance income	-	207
Financial expenses	(3 947 452)	(2 255 979)
Interests paid/payable	(1 594 711)	(1 025 152)
Indemnification for terminated contract	(1 313)	(1 005 894)
Exchange rate losses	(2 337 542)	(212 188)
Other financial expenses	(13 886)	(12 745)
Net finance income	(936 731)	(1871051)
Net interest expenses	(1 047 392)	(971 977)
Net exchange rate profit or loss	125 860	119 358
Other financial settlements	(15 199)	(1 018 432)
Total	(936 731)	(1 871 051)

### IV.7 Taxes

### IV.7.1 Taxes in the profit or loss – types of tax expenses

The Group's members pay tax under Hungarian tax law. Taxes presented as tax expense:

Taxes	12/31/2022 HUF thousand 12 months	12/31/2021 HUF thousand 12 months
Local business tax expenditure	(1 052 567)	(604 793)
Innovation contribution expenditure	(156 413)	(94 514)
Corporate tax expenses	(185 572)	(214 997)
Special tax of energy producers	(411 300)	(103 158)
Deferred tax expenses	(1 107 592)	(197 356)
Total	(2 913 444)	(1 214 818)

### IV.7.2 Income taxes in the statement of financial position

Income tax receivables in the statement of financial position:

Income taxes in the statement of financial position	Year ending on 12/31/2022 HUF thousand	Year ending on 12/31/2021 HUF thousand
Corporate tax overpayment	187 384	1 365
Innovation contribution overpayment	32	6 307
Local business tax overpayment	5 708	22 548
Income tax receivables	193 124	30 220

Income tax liabilities in the statement of financial position:

Income taxes in the statement of financial position	Year ending on 12/31/2022 HUF thousand	Year ending on 12/31/2021 HUF thousand
Corporate tax liability	172 560	108 971
Innovation contribution liability	103 871	51 438
Energy suppliers' income tax liability	331 062	59 193
Local business tax liability	439 425	187 557
Income tax liabilities	1 046 918	407 159

### IV.7.3 Taxation information

Presentation of Tax Group members

As of January 1, 2019, the following companies formed a Corporate Tax Group, to which further companies joined as of January 1, 2022. Members of the Company's Tax Group:

### As of 1/1/2022

### Head of group:

Sinergy Energiakereskedő Kft.

#### Members:

Alte-A Kft.

Alte-Go Kft.

Alteo Energiakereskedő Zrt.

ALTEO-Depónia Kft.

Alteo-Therm Kft.

Domaszék 2MW Kft.

Euro-Green Energy Kft.

Monsolar Kft.

Pannon Szélerőmű Kft.

Sinergy Energiaszolgáltató, Beruházó és Tanácsadó Kft.

Sunteo Kft.

# List of tax audits

The tax authorities carried out the following audits concerning the Group:

Taxable entity	Type of 2022 review, tax type, period
Alteo Energiaszolgáltató Nyrt.	2020 comprehensive audit (concluded)
Alteo Energiakereskedő Zrt.	2020 comprehensive audit (concluded)
Alteo-Therm Kft.	September 2022 Pre-VAT disbursement audit
Alteo-Therm Kft.	October 2022 Pre-VAT disbursement audit (concluded)
FE-Group Zrt.	2021 Q4 compliance audit (in progress)
FE-Group Zrt.	2022 Q2 compliance audit (in progress)
Sinergy Energiakereskedő Kft.	2017 comprehensive audit (concluded)
Sinergy Energiakereskedő Kft.	2020 comprehensive audit (concluded)
Sinergy Energiakereskedő Kft.	March 2022 Pre-VAT disbursement audit (concluded)
Sinergy Energiakereskedő Kft.	April 2022 Pre-VAT disbursement audit (concluded)
Sinergy Energiakereskedő Kft.	May 2022 Pre-VAT disbursement audit (concluded)
Sinergy Energiakereskedő Kft.	July 2022 Pre-VAT disbursement audit (concluded)
Sinergy Energiaszolgáltató, Beruházó és Tanácsadó Kft.	2018 comprehensive audit (concluded)
Tisza-WTP Kft.	2019-2020 comprehensive audit (concluded)

The Tax Authority communicated no findings regarding the audits completed.

# IV.7.4 Taxes in the profit or loss – income tax calculations

	12/31/2022	12/31/2021
Elaboration of the tax base	HUF thousand	HUF thousand
	12 months	12 months
IFRS profit or loss before taxes	15 756 735	7 072 268
Effect of differences	2 024 641	1 553 962
HAS profit or loss before taxes	17 781 376	8 626 230
Increasing items	4 521 703	4 996 511
Total provisions recognized	112 147	23 193
Planned and extraordinary depreciation charge recognized in the tax year		
pursuant to the Accounting Act	3 146 073	2 863 451
Costs and expenses not related to business activity	-	-
Fines established in final decisions or obligations arising from legal		
consequences, recognized as expenses	1 779	2 938
Amount of impairment recognized regarding receivables	143 772	142 351
Receivables released (except to the benefit of a private individual)	163 999	60 518
Difference of expenses and income recognized regarding the impairment of		
shares in controlled foreign companies, foreign exchange loss or de-		
recognition	-	-
Difference of expenses and income recognized regarding the impairment		
notified shares, foreign exchange loss or de-recognition	-	-
Other	123 093	84 074
Amount of Share based payment to employees for equity instruments		
recognized against profit or loss before taxes, and the specified sum of the		
ESOP organization relating to equity instruments	830 840	1 819 986
Decreasing items	20 259 599	11 205 556
Amount written off from the loss carried forward (negative tax base) from		
previous years	847 101	1 586 487
Provision recognized in the tax year due to the use of provisions	1 200	37 000
Depreciation recognized in accordance with the tax legislation	2 675 676	1 950 990
Amount of development reserve recognized as allocated reserve on the last		
day of the tax year	13 660 786	3 150 000
but not more than the amount of the profit or loss before taxes	2 502 000	1 930 000
Impairment reversed regarding receivables in the tax year, irrecoverable		
portion of the cost of receivables	24	34 079
Determined amount of grant, benefit	17 435	-
Credit recognized as other revenue in connection with tax donation	3 096	-
Other	-	313
Amount of individual local business taxes, innovation contributions under		
the IFRSs	515 272	-
Amount of Share based payment to employees for equity instruments		
recognized against profit or loss before taxes, and the specified sum of the		
ESOP organization relating to equity instruments	297 983	2 540 369
Negative tax base of the Group	(260 973)	(23 682)
Tax base	2 043 480	2 417 185
Tax (9%)	183 913	217 547
Benefit (reducing taxes)	-	(11 368)
Difference due to group corporate tax	(150)	(2 160)
Tax pursuant to the Corporate Tax Act	(183 763)	(204 019)
Support for sports and arts entitling to tax benefit	-	-
Acquisition corporate tax difference	5 559	-
Amendment of corporate tax for previous years	(7 365)	(10 979)
Effect of corporate tax on profit or loss	(185 572)	(214 998)

Elaboration of the tax base	12/31/2022 HUF thousand 12 months	12/31/2021 HUF thousand 12 months
Deferred tax due to changes in the statement of financial position:		
Recognition of deferred tax assets (tax gain)	31 990	71 395
De-recognition of deferred tax assets (tax loss)	(71 395)	(132 811)
Recognition of deferred tax liability (tax loss)	(2 248 154)	(1 487 761)
De-recognition of deferred tax liability (tax gain)	1 487 761	866 550
Deferred taxes recognized in Other comprehensive income:		
Deferred taxes recognized in Other comprehensive income	204 651	524 812
Deferred taxes derecognized in Other comprehensive income	(524 812)	(39 541)
Acquired deferred tax liability	12 367	-
Effect of deferred taxes on profit or loss	(1 107 592)	(197 356)
of which recognized in Comprehensive income:	(799 798)	(682 627)
of which recognized in Other comprehensive income:	(320 161)	485 271
Local business tax expenditure	(1 052 567)	(604 793)
Innovation contribution expenditure	(156 413)	(94 514)
Special tax of energy producers	(411 300)	(103 158)
Effect of income taxes on profit or loss	(2 913 444)	(1 214 819)

### IV.7.5 Information regarding taxes other than income tax

Pursuant to Section 3/A of Government Decree 197/2022. (VI. 4.) on windfall taxes, the tax is payable by the balance reserve capacity provider. The tax base is the (financially realized) revenue received as consideration for the service. In 2022 the tax rate was 13% of the tax base. In 2023 the rate of that tax will be 10%.

The Group recognized its windfall tax expenditures among Other expenses.

## IV.8 Deferred taxes

Deferred tax assets and liabilities were calculated by the Group for each taxpayer. The change in deferred taxes was recognized by the Group in the statement of profit or loss.

Deferred tax changes	Year ending on 12/31/2022 HUF thousand	Year ending on 12/31/2021 HUF thousand
Deferred tax asset		
opening assets	71 395	132 811
increase	31 990	71 395
decrease	(71 395)	(132 811)
	31 990	71 395
Deferred tax liability		
opening liability	1 487 761	866 550
acquired	12 367	-
increase	2 235 787	1 487 761
decrease	(1 487 761)	(866 550)
	2 248 154	1 487 761
Deferred taxes in other comprehensive income		
opening assets	524 812	39 541
increase	-	-
decrease	(320 161)	485 271
	204 651	524 812

Elaboration of deferred taxes	Year	ending on 12/3	1/2022 HUF thou	sand	Year	ending on 12/3	1/2021 HUF thou	sand
	Tax value	Accounting value	Deferred tax asset base	Deferred tax liability base	Tax value	Accounting value	Deferred tax base	Deferred tax liability base
Property, plant and equipment	20 851 849	27 843 737	-	(6 991 888)	20 598 006	25 738 088	-	(5 140 082
Other intangible assets	782 555	2 417 675	-	(1 635 120)	691 801	2 516 820	-	(1 825 019
Operation contract assets	-	925 860	-	(925 860)	-	1 052 216	-	(1 052 216
Rights of use	1 031 186	2 016 580	-	(985 394)	1 006 221	1 766 502	-	(760 281
Goodwill	735 913	735 913	-	-				
Deferred tax assets	31 990	31 990	-	-	71 395	71 395	-	-
Long-term deposits or loans given	781 285	969 602	188 317	-	47 551	225 651	178 100	-
Long-term participation in associate	100	100	-	-	100	100	-	
assets held for sale	-	-	-	-	-	-	-	
Inventories	1 779 133	1 779 133	-	-	1 076 779	1 076 779	-	
Trade receivables	23 895 617	24 562 537	666 920	-	4 064 680	4 425 345	360 665	
Short-term lease assets	-	-	-	-	-	-	-	
Emission allowances	1 521 340	1 521 340	-	-	2 336 075	2 336 075	-	
EEOS rights	-	-	-	-	59 450	59 450	-	
Other financial assets	6 550 518	8 500 254		(1 949 736)	2 795 893	8 627 136		(5 831 24
Other receivables and accruals	15 372 464	15 400 439	27 975	-	9 097 176	9 155 718	58 542	
Income tax receivables	57 133	193 124	(135 991)	-	30 220	30 220	-	
Cash and cash equivalents	16 465 328	16 465 328	-	-	3 679 253	3 679 253	-	
Losses carried forward	-	-	-	-	-	-	-	
Issued capital	249 066	249 066	-	-	242 235	242 235	-	
Share premium reserves	6 510 002	6 573 148	63 146	-	5 889 229	5 889 229	-	
Reserve for share-based payments	(1 459 544)	(1 459 544)	-	-	(688 513)	(688 513)	-	
Retained earnings	19 300 478	19 300 478	-	-	8 281 398	8 281 398	-	
Transactions with owners	-	-	-	-	(32 222)	(32 222)	-	
Hedge reserve	2 069 245	2 069 245	-	-	5 306 431	5 306 431	-	
Conversion reserve	-	-	-	-	-	-	-	
Allocated reserves	16 117 856	-		(16 117 856)	3 592 318	-	-	(3 592 31
Non-controlling interest	(44 531)	(44 531)	-		10 031	10 031	-	
Long-term loans and borrowings	6 710 880	6 670 051		(40 829)	6 629 712	6 583 098	-	(46 61
Debts on the issue of bonds	12 658 274	12 658 274	-		12 658 274	12 658 274	-	
Finance lease liabilities	704 260	1 848 597	1 144 337	-	785 542	1 687 704	902 162	
Deferred tax liabilities	2 248 154	2 248 154	-		1 487 761	1 487 761	-	
Provisions	-	1 247 765	1 247 765	-	-	944 136	944 136	
Deferred income	805 775	805 775	-		593 865	593 865	-	
Other long-term liabilities	591 259	1 238 016	646 757	-	536 090	536 090	-	
Short-term liabilities	49 988 592	49 959 118	(29 474)	-	17 259 460	12 261 231	1 771	
Short-term loans and borrowings	7 185 732	7 185 732	-	-	419 778	419 778	-	
Short-term bond payables	-	-	-	-	2 312 138	2 312 138	-	
Short-term finance lease liabilities	391 600	391 600	-	-	237 744	237 744	-	
Advances received	1 499 254	1 499 254	-	-	3 989	8 989	-	
Trade payables	15 528 500	15 528 500	-	-	4 546 498	4 546 498	-	
Other financial liabilities	-	324 160	-	(324 160)	-	-	-	
Other short-term liabilities and accruals	23 823 122	23 982 954	159 832		9 211 696	9 328 196	116 500	
Income tax liabilities	1 056 599	1 046 918	(9 681)	-	407 246	407 888	642	***************************************
eferred tax position of balance sheet items			3 969 903	(28 970 843)			2 562 518	(18 247 77
fferences not qualifying as returning			-	-			-	
t deferred tax position of consolidation units			355 447	(24 979 484)			793 291	(16 530 67
Of which part of the comprehensive income:				(2 273 896)			-	(5 831 24
ferred tax assets (9%)	9%		31 990		9%		71 396	
Of which: part of the comprehensive income:	9%		-		9%		-	
ferred tax liability (9%)	9%			2 248 154	9%			1 487 76:
Of which: part of the comprehensive income:	9%			204 651	9%			524 817

### IV.9 Fixed assets and intangible assets

#### IV.9.1 Table on the movement of assets

Cost of assets	Property, plant and equipment	Goodwill	Other intangible assets	Operation contract assets	Rights of use	Total
January 1, 2021	33 258 814	-	4 774 833	1 881 298	1 299 692	41 214 637
Acquisition/put to use	2 631 923	-	634 370	-	919 007	4 185 300
Sale	(16 082)	-	-	-	-	(16 082)
Scrapping	(9 765)	-	-	-	(29 603)	(39 368)
December 31, 2021	35 864 890	-	5 409 203	1 881 298	2 189 096	45 344 487
Acquisition/put to use	2 860 783	735 913	687 646	-	567 874	4 852 216
Acquisition	2 871 752	-	-	-	-	2 871 752
Reclassification	(1 200)	-	1 200	-	-	-
De-recognition, sale	(792)	-	-	-	-	(792)
De-recognition due to lease amendment	-	-	-	-	(14 401)	(14 401)
De-recognition, scrapping	(5 009)	-	-	(60 836)	(21 514)	(87 359)
December 31, 2022	41 590 424	735 913	6 098 049	1 820 462	2 721 055	52 965 903

Accumulated depreciation and amortization of assets	Property, plant and equipment	Goodwill		Other intangible assets	Operation contract assets	Rights of use	Total
January 1, 2021	(7 735 522)		-	(1 737 564)	(668 311)	(236 077)	(10 377 474)
De-recognition, sale	7 124		-	-	-	-	7 124
De-recognition, scrapping	7 066		-	-	-	29 092	36 158
Depreciation and amortization	(2 405 470)		-	(1 154 819)	(160 771)	(215 609)	(3 936 669)
December 31, 2021	(10 126 802)		-	(2 892 383)	(829 082)	(422 594)	(14 270 861)
Acquisition	(1 318 652)		-	-	-	-	(1 318 652)
De-recognition, sale	520		-	-	-	-	520
De-recognition due to lease amendment	-		-	-	-	2 658	2 658
De-recognition, scrapping	2 961		-	-	60 836	20 586	84 383
Depreciation and amortization	(2 304 714)		-	(787 991)	(126 356)	(305 125)	(3 524 186)
December 31, 2022	(13 746 687)		-	(3 680 374)	(894 602)	(704 475)	(19 026 138)

Net value of assets	Property, plant and equipment	Goodwill	Other intangible assets	Operation contract assets	Rights of use	Total
12.31.2020	25 523 292	-	3 037 269	1 212 987	1 063 615	30 837 163
12.31.2021	25 738 088	-	2 516 820	1 052 216	1 766 502	31 073 626
12.31.2022	27 843 737	735 913	2 417 675	925 860	2 016 580	33 939 765

### IV.9.2 Valuation of assets:

- For the accounting policy on the valuation of assets, see in the chapter on Accounting policies relating to the statement of financial position and the recognition and measurement of assets and liabilities and the recognition and measurement of assets and liabilities.
- Intangible assets include no assets with indefinite lifecycles. The Group does not possess assets regarding which it would employ the revaluation model.
- The acquisition of Edelyn Solar Kft. by the Group was closed with the recognition of goodwill, see Company IV.32 Presentations on acquisitions of companies. The Company tested the recoverable amount of the goodwill.
- Discounts applied to decommissioning reserve (2022: 8.57%; 2021: 8.57%
- The management of the Group performs the necessary tests for CGUs as at each reporting date to determine whether the recognized value can be considered recoverable.
- In the current year, the Group did not recognize or derecognize impairment for its individual assets or CGUs.
- The classification of certain assets into cash-generating units changed in 2022. WINDEO Kft. merged into EURO GREEN ENERGY Kft. by absorption, and thus the power generation equipment of Windeo was moved from the AVPP to the Renewable energy generating assets.

#### IV.9.3 Depreciation and amortization in the current period

	12/31/2022	12/31/2021
Depreciation and amortization	<b>HUF thousand</b>	<b>HUF thousand</b>
	12 months	12 months
Recognized depreciation, amortization	(3 527 162)	(3 936 669)

## IV.9.4 Asset types

### Property, plant and equipment

	Year ending on	Year ending on
Property, plant and equipment	12/31/2022	12/31/2021
	HUF thousand	<b>HUF thousand</b>
Power plant properties	3 738 748	3 510 227
Energy generation equipment:		
Gas engine, heat cogeneration	4 995 840	4 255 642
Energy storage block	2 052 261	1 612 278
Solar panel farm	4 718 485	4 875 333
Wind turbine	7 491 167	7 949 233
Hydropower Plant	621 862	693 971
Auxiliary systems	1 867 609	1 874 118
E-charger	50 382	35 268
Waste utilization equipment	1 082 105	-
Machines, transport equipment	198 814	-
Control engineering assets	644 436	534 507
Other assets	382 028	397 511
Total	27 843 737	25 738 088

The Group created the above assets using its own capacity as main contractor, engineering, maintenance, business, legal and economic advisor. The table above excludes the increase in intangible assets related to the investments (KÁT, R&D, Concession).

The contractual assets as per IFRS 15 recognized among intangible assets are presented in detail in Section IV.11.

In the Other assets item, the Group recognizes its office and IT equipment.

# Recoverable value test of goodwill

Goodwill	Year ending on 12/31/2022 HUF thousand	Year ending on 12/31/2021 HUF thousand
Goodwill Edelyn Solar Kft.	735 913	-
Total	735 913	-

The recoverable value of Edelyn Solar Kft. was based on the calculation prepared for the construction of the power plant park and, subsequently, the cash flow generation capability of the energy production of the assets. As evidenced by the planned cash flows of the project up to 2049, the

investment value is expected to be recovered based on the tests for the time of acquisition and for the reporting date.

Recoverable value	2022
Present value of discounted cash flows (HUF thousand)	2 918 007
Cash flow production projected for first year	2024
WACC	10,67%
Growth rate	3,00%
Investment value (HUF thousand)	735 913

The recoverable value of CGUs is determined based on the discounted cash flows. Pre-tax discount rates of 10.67-11.36% were used to discount the cash flows of CGUs. The recoverable value exceeds the carrying amount for each CGU. From the goodwill impairment test and the sensitivity analysis the management concluded that no impairment needed to be recognized for the CGUs.

### Other intangible assets

Carrying amount of other intangible assets	Year ending on 12/31/2022	Year ending on 12/31/2021
	HUF thousand	<b>HUF thousand</b>
Other legal instrument	695 397	411 765
KÁT instrument	660 838	1 178 579
Internally developed control software	393 563	83 641
R&D intellectual property	307 270	354 426
Contractual asset (IFRS15)	181 959	155 327
Purchased software	170 769	325 050
Trade license	7 300	7 384
License, connection charge	579	648
Total	2 417 675	2 516 820

# **Operation contracts (IFRIC 12 concessions)**

Carrying amount of operation contracts	Year ending on 12/31/2022	Year ending on 12/31/2021
	HUF thousand	HUF thousand
Tisza-WTP operation contract	51 537	62 583
Tiszaújváros Heating Power Plant operation (IFRIC12)	60 579	66 086
Füredi út Heating Power Plant operation (IFRIC12)	813 744	923 547
Total	925 860	1 052 216

### Rights of use (IFRS 16 presentation, the Group as Lessee)

Carrying amount of rights of use	Year ending on 12/31/2022	Year ending on 12/31/2021
	HUF thousand	HUF thousand
Land lease Windeo Kft. (merged into EGE Kft. in 2022)	-	9 271
Land lease EGE Kft.	243 439	148 987
Land lease Pannon Szélerőmű Kft.	80 628	90 791
Ground rent Zugló Power Plant	314 162	356 758
Lease of power plant asset Felsődobsza/Gibárt	142 586	154 474
Land lease FE-Group Zrt.	166 706	-
Rental of machinery, equipment FE-Group Zrt.	37 873	-
Office, assembly hall rental Alteo Nyrt.	786 011	775 035
Vehicle rental Alteo Nyrt.	245 175	231 186
Total	2 016 580	1 766 502

- There is no right of use where the Group would sublease the underlying asset.
- Rights of use are written off in a straight-line manner over the term of the contract granting the right.
- The Group does not keep any separate assets for leasing purposes. Rent income is presented in Section IV.1.
- The 1,532.29 m2 of office space rented in the Globe 3 Office Building is recognized under rights of use in IFRS 16. The office lease has a term of 5+5 years with a cost of HUF 808,720 thousand in the Company's books.
- The assembly hall constructed for Maintenance in Polgár is recognized under rights of use in IFRS 16.
- IFRS 16 right-of-use assets identified in the course of the acquisition of FE-Group Invest Zrt.: rent of industrial area, lease agreements for vehicles and machinery
- Lease liability is presented in Sections IV.10 and IV.23.

#### IV.9.5 Construction of assets in the current period

The Group performed the following priority power plant investments:

Investments	Value (in HUF thousand)
Overhaul and renovation of gas engines in heating power plants	867 709
Electric boiler Sopron	588 001
Overhaul and renovation of wind turbines	185 491
Gibárt Hydropower Plant additional works	92 148

### IV.9.6 Capitalization of borrowing costs

In 2022, the Group did not take out any loans for which additional costs were capitalized.

### IV.9.7 Environmental effects statement

The Group does not possess assets which are expected to cause environmental damage that the Group would be required to neutralize.

#### IV.9.8 Assets as borrowing collaterals

For power plants financed using borrowings, a lien is attached to the assets and the capital contribution of the entity owning the asset under the loan contract. For a full asset hedging presentation, see Section IV.22.2.

#### IV.9.9 Assets, repurchase and reverse repurchase agreements

The Group does not possess assets subject to repurchase agreements.

#### IV.10 Lease assets

#### IV.10.1 Finance lease (Group as Lessor)

The Group presents the contract of BC Therm Kft. (by 05/31/2021) and Tisza-WTP Kft. concluded with customers as a finance lease.

Presentation of finance lease activities, considered terms and results of evaluations performed on specific contracts:

- ✓ no other, unidentified future conditions may be linked to guaranteed residual values
- ✓ there are no contingent fees
- ✓ the lessee has a call option on the assets
- ✓ the asset meets special customer needs and is not available to entities other than the buyer
- ✓ during the period of use, the contract is terminated with the transfer of title in the asset, which happens by exercising the option

#### Lease asset values

In 2020, among lease assets, the lease value of BC-Therm Kft. was presented. Our outstanding lease receivable in connection with BC-Therm Kft. was settled in 2021. The Group sold its 100% business quota in the subsidiary in 2021.

With regard to Tisza WTP Kft., the Group is entitled to no lease income; the value of the lease receivable is zero.

#### **IV.10.2 Operating leases**

The Group grant operating lease on certain property parts of its sites in Győr and Sopron; the agreements are for an indefinite period. These items form part of the Group revenue. The Group keeps no separate assets for leasing purposes; i.e. it leases exclusively some of its own assets under such arrangement. See Section IV.1.

Expected lease revenues in 2023-2027:

Operating lease income	Thousand HUF
2023	26 594
2024	26 860
2025	27 129
2026	27 400
2027	27 674

### IV.11 Loans given and deposits

Long-term deposits or loans given	Year ending on 12/31/2022	Year ending on 12/31/2021
	HUF thousand	HUF thousand
Loans given	188 317	174 188
Clearing house deposit	958 966	215 283
Employee loan	22 144	14 280
Recognized impairment of loans given	(161 444)	(161 444)
Recognized ECL for long-term loans	(38 381)	(16 656)
tal	969 602	225 651

- None of the <u>loans given</u> is measured at fair value.
- <u>Clearing house deposits</u> are KELER deposits related to the power exchange presence of Sinergy Energiakereskedő Kft. and Alteo Energiakereskedő Zrt.
- Employee loan see Section IV.36 (related parties) interest: Central bank base rate + 5%, term:
   5 years, capital repayment was made
- The items relating to the ECL impairment are presented in detail in Section IV.19 Application of the expected loss model (ECL) to financial assets.

### IV.12 Long-term participation in affiliated companies

Long-term participation in associate	Year ending on 12/31/2022 HUF thousand	Year ending on 12/31/2021 HUF thousand
Energigas Kft. share	100	100
Total	100	100

Long-term participation is represented by the 1% business quota in Energigas Kft. (HUF 100 thousand). The fair value of the asset is identical to its initial recognition cost, so this value change was not recognized in connection with this investment.

#### **IV.13** Inventories

Inventories	Year ending on 12/31/2022 HUF thousand	Year ending on 12/31/2021 HUF thousand
Projects	857 486	540 288
Spare parts, operating materials	684 579	533 618
Inventories of waste management	282 761	-
Fuels	40 036	23 634
Impairment loss of inventories	(85 729)	(20 761)
tal	1 779 133	1 076 779

#### Inventory types:

- Project inventories: Inventories related to projects are the value of materials and services not received by the buyer on the reporting date.
- Spare parts, operating materials: These include the stock of spare parts relating to the maintenance of power plant equipment and, inter alia, work clothing, empties and auxiliary materials.
- Inventories of waste management: goods not yet sold as the end product of waste processing
- Fuels: Inventories include the fuels (fuel oil) used by power plants.
- *Impairment of inventories*: difference of the inventory value and fair market value of waste management as identified during acquisition.
- In 2022 no reversal was recorded for impairment recognized in prior periods.
- *Valuation of inventories*: inventories are evaluated by the Group on a case by case basis, with the average price method.

#### IV.14 Trade receivables

The trade receivables of the Group are the reporting date balances of the items of energy production and energy services, trade and project development contracts recognized by the buyers but not yet financially settled.

receivables	Year ending on 12/31/2022 HUF thousand	Year ending on 12/31/2021 HUF thousand
Gross value of trade receivables	25 229 457	4 786 010
Impairment	(666 920)	(360 665)
Total	24 562 537	4 425 345

Trade impairment losses	Year ending on 12/31/2022 HUF thousand	Year ending on 12/31/2021 HUF thousand
Opening balance	276 210	276 210
Impairment recognized	306 255	84 455
Closing balance	666 920	360 665

- The impairment of receivables and write-offs are accounted for in other expenses.
- Buyers are qualified on a case by case basis.
- A significant part of trade receivables is unsecured because they are not covered by deposits, bank guarantees, etc.
- The trade receivables of the retail trade business line are secured
- The Group has guarantees from buyers of construction projects. No guarantees had to be enforced during the presentation periods.
- The maximum credit risk is equal to the carrying amount of trade receivables.

• The items relating to the ECL impairment applied to financial assets are presented in detail in Section IV.19.

The Group's largest buyers are:

In 2022	Sales revenues %*	In 2021
MAVIR Zrt.	18,26%	MAVIR Zrt.
Lego Manufacturing Kft.	10,66%	Lego Manufacturing Kft.
Barcika Szolg Vagyonkezelő és Szolgáltató Kft.	8,32%	ALPIQ Energy SE
MET Austria Energy Trade GmbH	9,90%	Barcika Szolg Vagyonkezelő és Szolgáltató Kft.
BKM Nonprofit Zrt.	6,45%	TVK-Erőmű Kft.

<sup>\*</sup>Ratio of revenues realized in 2022 to total revenue

Presentation of trade receivables as per due dates (2022):

Trade receivables	Year ending on 12/31/2022 HUF thousand	Year ending on 12/31/2021 HUF thousand
Not overdue:		
1 to 30 days	12 450 099	3 058 627
31 to 60 days	12 121 216	830 492
61 to 90 days	236 483	774 378
91 to 180 days	9 916	-
Past due trade receivables:		
1 to 30 days	235 219	74 811
31 to 60 days	35 720	36 201
61 to 90 days	17 265	617
91 to 180 days	106 985	752
180 to 365 days	2 047	277
over 365 days	14 507	9 854
Total	25 229 457	4 786 009

# IV.15 Emission allowances

Emission allowances	Year ending on 12/31/2022 HUF thousand	Year ending on 12/31/2021 HUF thousand
Emission allowances CO2 quota	1 366 340	2 336 075
EEOS quota	155 000	59 450
Total	1 521 340	2 395 525

CO2 quota	Quantity (of shares)	Value HUF thousand
12.31.2021	1 366 340	2 336 075
Quota taken over without charge	14 806	478 386
Purchased quota	16 000	513 586
Quota returned without charge	(126 050)	(1 961 707)
12.31.2022	1 271 096	1 366 340

EEOS quota	Quantity (GJ)	Value HUF thousand
12.31.2021	2 569	59 450
Purchased quota	4 550	95 550
12.31.2022	7 119	155 000

#### IV.16 Other financial assets

Other financial assets	Year ending on 12/31/2022 HUF thousand	Year ending on 12/31/2021 HUF thousand
Derivative transactions	2 598 056	5 831 243
Deposits and security deposits	4 971 658	1 872 525
Separate bank accounts	930 540	923 368
Total	8 500 254	8 627 136

The receivable balance of <u>derivative transactions</u> includes the non-realized profit balance of hedging transactions (EUR/HUF FX forward, interest rate swaps, gas forward) at the end of the year.

The aggregate values for derivative transactions and the valuation procedure for the transactions are set out in subsection IV.20.4.

<u>Deposits and security deposits</u> are financial assets pledged as collateral for gas forward transactions and electricity trading transactions with the Group's trading partners.

<u>Separate bank accounts</u> contain cash, the use of which is limited in time or is conditional. These are financial assets set aside for debt servicing, on the one hand, and financial assets set aside in a bank account to cover future gas purchase transactions, on the other. These assets are not treated as cash or cash equivalents in the financial statements. The financial assets in the separate bank accounts involve variable interest credits.

#### IV.17 Other receivables and accruals

Other receivables and accruals	Year ending on 12/31/2022 HUF thousand	Year ending on 12/31/2021 HUF thousand
Accrued revenues	6 258 939	6 463 569
Gas contracts-related advances	4 429 303	-
Other receivables	557 648	2 489 744
Accrued expenses	562 183	196 021
Advances paid (related to projects)	246 601	52 271
Projects - Receivables due from customers	29 041	-
Receivables from employees	1 481	4 592
ECLimpairment	(27 975)	(50 479)
Total	12 057 221	9 155 718

- Advances relating to gas contracts include the advances paid or payable under the gas supply agreement between the Group and MET Magyarország Zrt.
- Advances given are related to the construction-installation projects in progress.
- The amount <u>due from the clients of the projects</u> is presented in detail in Section IV.31 Accounting for project development contracts under IFRS15.
- Other receivables include certain tax assets and VAT reclaims at the end of the period.

Other receivables are not past due, or are not considered doubtful by the management. The items relating to the ECL impairment applied to financial assets are presented in detail in Section IV.19 Application of the expected loss model (ECL) to financial assets.

### IV.18 Cash and cash equivalents

Financial assets	Year ending on 12/31/2022 HUF thousand	Year ending on 12/31/2021 HUF thousand
Bank accounts – HUF	12 027 652	1 534 732
Bank accounts – foreign currency	4 437 015	2 144 521
Cash in hand	661	-
Total	16 465 328	3 679 253

Cash only includes the balances of items which can be converted to cash and used three months from acquiring. In 2022 the Group exploited the high interest rate conditions, and tied up its free cash as short-term deposits. The fixed deposits earned market interest rates.

### IV.19 Application of the expected loss model (ECL) to financial assets

The management of the Group has performed the risk analysis of its financial assets (ECL modeling). Risks of financial assets are presented in Section III.4. Taking into account the risks presented, financial assets are classified into the following categories:

Category	Definition	Application of ECL
Performing	The partner is trustworthy and non-payments	Recognition of 12-month
	did not occur in the past. All related items are	expected credit loss.
	considered performing.	
Doubtful	Delay exceeding 60 and 365 days by an	Recognition of full lifetime
	external partner but no direct evidence of risk	expected credit loss.
	of non-payment.	
Non-performing	Item past due for 365+ days in the case of an	Recognition of full lifetime
	external partner.	expected credit loss.

Impairment recognized for the financial assets of the Group by classification category (and not by the statement of financial position) are presented in the ECL amount column:

Application of the expected loss model to financial assets	External credit rating	Internal credit rating	ECL%	Gross value	ECL amount	Net amount
Customers - with large corporate background	N/A	Performing	3,38%	1 968 550	(66 616)	1 901 934
Customers - public sector	N/A	Performing	1,60%	18 243 955	(291 903)	17 952 052
Customers - retail energy trade	N/A	Performing	3,54%	1 282 280	(45 341)	1 236 939
Customers - energy production	N/A	Performing	0,84%	1 890 354	(15 879)	1 874 475
Customer - scheduling service	N/A	Performing	1,70%	1 335 904	(22 764)	1 313 140
Customer - other	N/A	Performing	1,68%	170 521	(2 865)	167 656
Long-term Ioan Third party	N/A	Performing	1,68%	22 414	(266)	22 148
Customer - waste management	N/A	Performing	3,38%	130 816	(4 426)	126 390
Deposits, security deposits given	N/A	Performing	1,20%	5 992 481	(68 285)	5 924 196
Advances given	N/A	Performing	1,20%	230 837	(2 770)	228 067
Other receivables	N/A	Performing	1,20%	91 931	(1 103)	90 828
Customer - employees	N/A	Performing	1,47%	273	(4)	269
Affiliate receivables Wallis	N/A	Performing	3,38%	246 834	(8 193)	238 641
Customer - Condominium	N/A	non-performing	100,00%	823	(823)	-
Long-term loan Third party	N/A	non-performing	100,00%	188 317	(188 317)	-
Customer - Energigas	N/A	non-performing	100,00%	189 354	(189 354)	-
proceedings in process	N/A	non-performing	100,00%	19 411	(19 411)	-
Other receivables	N/A	non-performing	100,00%	25 200	(25 200)	-

In current year's valuation, the management of the Group uses the data available in public databases to determine ECL rates. In the opinion of the Group's management, the overall credit risk in the market of the partners and segments showed a 0 to 0.03% improvement in the recent period.

### IV.20 Equity

IV.20.1 Issued capital and own shares

	Year ending on	Year ending on
Issued capital	12/31/2022	12/31/2021
	<b>HUF thousand</b>	<b>HUF thousand</b>
opening	242 235	232 972
Implementation of employee share award through shares	16	48
Purchase of own shares	-	(3 118)
Capital increase through private placement	6 815	-
Employee Share Ownership Program implementation	-	7 221
Own shares transferred to ESOP	-	5 112
closing	249 066	242 235

Issued capital includes the face value of the shares issued (in circulation).

As of the reporting date, all issued shares are from one series (series A).

The face value is HUF 12.5 per share.

### Number of treasury shares in 2022:

Date	Event	Number of shares
12.31.2020	Closing balance	748 546
1.29.2021	Transfer of employee share ownership program	(3 837)
4.13.2021	Excercise of ESOP option	(577 644)
4.13.2021	Purchase of own shares	249 422
12.21.2021	Share transfer to ESOP	(409 000)
12.31.2021	Closing balance	7 487
2.4.2022	Transfer of employee share ownership program	(1 267)
12.31.2021	Closing balance	6 220

#### Shares traded:

- In 2022 Alteo Nyrt. implemented an increase of capital through private placement. 545,200 shares were created in the course of the capital increase.
- On December 31, 2022, the Group held 6,220 own shares.
- The Company reports its registered capital less the value of the redeemed own shares in the Issued capital line.
- There are no other agreements between owners or with other parties which would require the Company to issue new ordinary shares or repurchase existing ones.

#### **IV.20.2** Share premium reserves

Share premium reserves	Year ending on 12/31/2022 HUF thousand	Year ending on 12/31/2021 HUF thousand
opening	5 375 369	4 962 084
Implementation of employee share award through shares	2 645	4 252
Purchase of own shares	-	(290 601)
Capital increase through private placement	1 129 927	-
Employee Share Ownership Program implementation	-	267 160
Employee Share Ownership Program option value	-	62 819
Own shares transferred to ESOP Capital movements related to the Employee Share Ownership Program (ESOP)	-	(5 112)
Cash transferred to ESOP I.	-	(100 000)
Non-controlled ESOP participation	-	575 020
Receivable from ESOP	2 063	6 618
Dividend paid to ESOP	63 145	-
Transfer between capital element	-	(106 871)
closing	6 573 148	5 375 369

The following items are recognized among transactions with owners in the current year:

- the above-par part of the 1,267 shares transferred to the employee reward program
- the above-par part of the 545,200 shares created through private placement.
- the part of the cash transferred to the ESOP Organization used for operation.

IV.20.3 Share-based payments reserve, share-based benefits

Share-based payments reserve	Year ending on 12/31/2022	Year ending on 12/31/2021
	HUF thousand	HUF thousand
opening	(206 875)	62 819
Cash transferred to ESOP I.	(300 000)	-
Cash transferred to ESOP II.	(1 136 742)	-
Non-controlled ESOP participation	-	(575 020)
Dividend paid to ESOP	-	(62 819)
Recognition of share benefits against profit or loss	184 073	261 274
Transfer between capital element	-	106 871
closing	(1 459 544)	(206 875)

The ESOPs are described in detail in Section IV.35 *Presentation of share-based and equity settled benefit schemes*.

### IV.20.4 Hedge reserve

The fair value of future transactions existing on the reporting date is presented by the Group based on hedging combinations and achieved hedging objectives in other comprehensive income and equity.

Hedge reserve	Year ending on Y 12/31/2022	ear ending on 12/31/2021
	HUF thousand	HUF thousand
opening	5 306 431	399 801
Hedge reserve	(3 237 186)	4 906 630
closing	2 069 245	5 306 431

The hedge reserve has the following movement in its balance:

Name	Year ending on 12/31/2022 HUF thousand	Year ending on 12/31/2021 HUF thousand
Opening	5 306 431	399 801
Remeasurement in other comprehensive income	1 892 853	5 605 251
Transactions turned ineffective	-	-
Reclassification to the statement on profit or loss	(5 130 039)	(698 621)
Total	2 069 245	5 306 431
of which, derivative position recognized against OCI of which, deferred tax recognized against OCI	2 273 896 (204 651)	5 831 243 (524 812)
Reclassification to income tax	(507 367)	(69 094)
Reclassification to financial expenses	457 241	(24 686)
Reclassification to other expenses	-	-
Reclassification to material expenses	5 180 165	792 401
Reclassification to the statement on profit or loss	5 130 039	698 621

- The amounts recognized in Other comprehensive income reflect the fair value of open transactions on the reporting date.
- The profitability of the transactions closed during the current period has been maintained.

• Profitable transactions recorded at opening value and closed during the current period have been reclassified to comprehensive income.

The effect of Other comprehensive income on the equity in 2022:

Other comprehensive income (after income tax)	Year ending on 12/31/2022 HUF thousand	Year ending on 12/31/2021 HUF thousand
Remeasurement in other comprehensive income	1 892 853	5 605 251
Transactions turned ineffective	-	-
Reclassification to the statement on profit or loss	(5 130 039)	(698 621)
Of which the owner of the Parent Company is entitled to:	(3 237 186)	4 906 630
From which the non-controlling interest is entitled to:	-	-

The Group evaluated its existing hedging positions; the balances of the various types as of reporting date are shown in the table below:

Exposure	Interest rate- BUBOR	Foreign exchange rate - EUR/HUF	Foreign exchange rate - price of gas	Total	Effect of deferred taxes	Total with deferred tax effect
Nature of the risks being hedged	Increase in the BUBOR rate	EUR/HUF rate increase	Rate of gas increase			
Description of the hedging activity	Transactions to fix the interest rates	Future purchases	Purchasing products in the future			
Description of the financial instruments designated as hedging instruments	Interest rate swap derivative	Forward deals	Asian swap deals, options			
OCI on 12/31/2021	514 592	136 486	5 180 165	5 831 243	(524 812)	
De-recognition against net profit or loss	(320 755)	(136 486)	(5 180 165)	(5 637 406)	507 367	(5 130 039)
De-recognition due to revaluation	(193 837)	-	-	(193 837)	17 445	(176 392)
Revaluation of CF hedge positions	1 806 911	(312 172)	779 157	2 273 896	(204 651)	2 069 245
OCI as at 12/31/2022	1 806 911	(312 172)	779 157	2 273 896	(204 651)	
Value recognized against profit/loss in 2022:						(3 237 186)

### **IV.20.5** Retained earnings

Retained earnings	Year ending on 12/31/2022	Year ending on 12/31/2021
	HUF thousand	HUF thousand
opening	8 282 127	2 882 216
Dividend payment (approval)	(1 996 146)	(455 275)
Receivable from ESOP	(2 874)	-
Aggregate amount of rounding difference	(2)	2
Comprehensive income	12 887 893	5 855 184
closing	19 170 998	8 282 127

The retained earnings show the part of the profit from the profit of the Group after taxes attributable to the ownership share of ALTEO Nyrt.

# IV.20.6 Non-controlling interest

Profit or loss attributable to non-controlling interests	12/31/2022 HUF thousand 12 months	12/31/2021 HUF thousand 12 months
Profit or loss of ECO First Kft. in the current period	(11 845)	6 797
Alteo Nyrt. Participation %	66,67%	66,67%
Attributable to ALTEO Nyrt. Participation	(7 897)	4 531
Attributable to non-controlling interests	(3 948)	2 266
Current period profit/loss of FE-Group Zrt.	(163 268)	N/A
Alteo Nyrt. Participation %	75,10%	N/A
Attributable to ALTEO Nyrt. Participation	(122 614)	N/A
Attributable to non-controlling interests	(40 654)	N/A
Of which the owners of the Parent Company are entitle	(130 511)	4 531
Of which the minority interest is entitled to:	(44 602)	2 266

Non-controlling interest	Year ending on 12/31/2022 HUF thousand	Year ending on 12/31/2021 HUF thousand
opening	10 031	7 765
Profit or loss of Eco First Kft. in the current period		
attributable to non-controlling interests	(3 948)	2 266
Profit or loss of FE-Group Zrt. in the current period		
attributable to non-controlling interests	(40 654)	-
Fe-Group Zrt. acquisition		
Equity of non-controlling interest	119 520	-
closing	84 949	10 031

In 2022 the Group purchased 75.1% of Fe-Group Invest Zrt. The Group considers its non-controlling interests to be immaterial.

### IV.21 Debts on the issue of bonds

For the purpose of uniform presentation, the detailed terms of the bonds are listed in the notes entitled Terms of borrowings in Section IV.36.

Nominal liabilities also include interest accrued on bonds, as well as principal.

Debts on the issue of bonds	Interest terms	Issue value HUF thousand	Face value	Currency	Maturity date	Nominal liabilities 12/31/2022 (HUF thousand)	Nominal liabilities 12/31/2021 (HUF thousand)
ALTEO Nyrt. NKP1 2029	Interest payment per annum	8 818 285	8 600 000	HUF	10.28.2029	8 600 000	8 600 000
ALTEO Nyrt. "2022/II" bond	end of maturity	1 505 905	1 693 630	HUF	6.7.2022	-	1 663 087
ALTEO Nyrt. "2022/I" bond	end of maturity	498 526	650 000	HUF	1.10.2022	-	649 051
Alteo Nyrt. NKP1 2031	Interest payment per annum	3 912 499	3 800 000	HUF	10.8.2031	3 800 000	3 800 000
Bond cash flow	2022	2023	2024	2025	2026	2027	up to 2031
ALTEO Nyrt. NKP1 2029	(270 900)	(270 900)	(270 900)	(270 900)	(270 900)	(270 900)	(9 141 800)
ALTEO Nyrt. "2022/II" bond	(1 505 905)	-	-	-	-	-	-
ALTEO Nyrt. "2022/I" bond	(498 526)	-	-		-	-	-
Alteo Nyrt. NKP1 2031	(93 100)	(93 100)	(93 100)	(93 100)	(93 100)	(93 100)	(4 172 400)

Bonds	Year ending on 12/31/2022 HUF thousand	Year ending on 12/31/2021 HUF thousand
opening principal and interest	14 970 412	14 889 000
ALTEO Nyrt. NKP1 2029	8 762 151	8 776 449
ALTEO Nyrt. "2022/II" bond	1 663 087	1 594 617
ALTEO Nyrt. "2022/I" bond	649 051	615 361
Alteo Nyrt. NKP1 2031	3 896 123	3 902 573
Interest recognized in the current period	368 101	439 476
ALTEO Nyrt. NKP1 2029	252 324	252 844
ALTEO Nyrt. "2022/II" bond	30 543	68 470
ALTEO Nyrt. "2022/I" bond	949	33 690
Alteo Nyrt. NKP1 2031	84 285	84 472
Principal and interest payments in the current period	(2 707 630)	(364 000)
ALTEO Nyrt. NKP1 2029	(270 900)	(270 900)
ALTEO Nyrt. "2022/II" bond	(1 693 630)	-
ALTEO Nyrt. "2022/I" bond	(650 000)	-
Alteo Nyrt. NKP1 2031	(93 100)	(93 100)
Closing principal and interest	12 630 883	14 964 476
Recognized interest rate change of short-term liabilities	(27 391)	(5 936)
Debts on the issue of bonds	12 658 274	12 658 274
Short-term bond payables		2 312 138
	12 658 274	14 970 412

<u>ALTEO NKP/2029</u> On October 24, 2019, the parent company within the Group issued bonds designated as "ALTEO NKP/2029" with a total face value of HUF 8.6 billion. The average issue value of the bonds was 102.5382% of the face value. The bonds have a fixed rate coupon of 3.15% and the maturity is 10 years. The bonds were admitted to listing on the regulated market on January 24, 2020.

<u>ALTEO 2022/I</u> On January 10, 2017 the parent company within the Group issued dematerialized zero coupon bonds with a maturity of 5 years by private placement under the designation "ALTEO 2022/I". The total face value of the issue is HUF 650,000,000, the issue value is 76.6963% of the face value. The total nominal value of the bond was repaid on January 10, 2022.

ALTEO 2022/II On June 7, 2019 the parent company within the Group issued dematerialized zero coupon bonds with a maturity of 3 years by private placement under the designation "ALTEO 2022/II". The total face value of the issue is HUF 1,693,630,000, the issue value is 88.9158% of the face value. The bonds were admitted to listing on the regulated market on November 22, 2019. The total nominal value of the bond was repaid on June 7, 2022.

<u>ALTEO NKP1/2031A</u> On October 8, 2020, the parent company within the Group issued bonds designated as "ALTEO NKP1/2031" with a total face value of HUF 3.8 billion. The average issue value of the bonds was 102.9605% of the face value. The bonds have a fixed rate coupon of 2.45% and the maturity is 11 years.

#### **IV.22** Borrowings

### IV.22.1 Long-term loans and their collaterals

The terms of the borrowings and loans are presented in the table in Note IV.36. Loans and borrowings used to finance the Group:

Credits (in HUF)	Financing party	Frequency of repayments	Amounts paid (HUF thousand)	Maturity date	Liabilities to banks (HUF thousand) 12/31/2022	Capitalized lending cost 2022	Liability disclosed in the statement of financial position (HUF thousand) 12/31/2022	Liability disclosed in the statement of financial position (HUF thousand) 12/31/2021
Principal and interest liabilities								
Monsolar Kft.	MKB	six-monthly	656 575	3.31.2034	560 606	(4 282)	556 323	591 564
Monsolar Kft. (legal predecessor: IT-Solar K	MKB	six-monthly	656 575	3.31.2034	579 714	(4 294)	575 420	591 535
Domaszék Kft.	OTP	quarterly	601 000	6.30.2034	500 800	(9 404)	491 396	522 952
Sunteo Kft. (legal predecessor: Péberény K	K&H	quarterly	2 147 328	6.30.2035	1 868 863	(11 097)	1 857 766	1 945 881
Sunteo Kft. (legal predecessor: FSZ Energia	K&H	quarterly	1 449 748	9.30.2035	1 270 957	-	1 270 957	1 328 341
Sunteo Kft. (legal predecessor: True Energy	K&H	quarterly	1 459 872	9.30.2035	1 280 067	-	1 280 067	1 337 777
Sinergy Kft.	K&H	quarterly	744 000	6.30.2034	669 005	(11 751)	657 254	684 826
Fe-Group Zrt.	RFF	quarterly	500 000	6.30.2030	467 000	-	467 000	N/A
Fe-Group Zrt.	CIB	at maturity	600 000	11.30.2023	600 000	-	600 000	N/A
Liabilities to banks in the statement of financial	position				7 797 012	(40 828)	7 756 183	7 002 876
Principal and interest liabilities								
ALTEO Nyrt. parent company loan	Wallis	at maturity	6 000 000	4.23.2023	6 000 000	-	6 000 000	N/A
Fe-Group Zrt. member's loan	Blue Planet Foundatio	at maturity	99 600	5.31.2024	99 600	-	99 600	N/A
Liabilities to other enterprises in the statement	of financial position	•	·		6 099 600	-	6 099 600	
Long-term loans and borrowings							6 670 051	6 583 098
Short-term loans and borrowings							7 185 732	419 778

- Borrowings are measured at amortized cost. The fair value of the items above does not materially differ from their amortized cost.
- A borrowing is classified as non-current in the financial statements only if at the end of the year the Group had a unilateral right not to repay the amount before the next reporting date.
   The instalments for the next year are included in current liabilities.
- Repayments due in 2023 were reclassified to short-term borrowings and loans in the amount of HUF 1,185,732 thousand.
- In the current year ALTEO Nyrt. received a short term parent company credit of HUF 6,000,000 thousand from Wallis Asset Management Zrt., repayable on April 23, 2023. The interest rate of the credit is BUBOR +1.9%.
- FE-Group Invest Zrt. received a HUF 99,600 thousand shareholder loan from Kék Bolygó Alapítvány, a minority shareholder with a 24.9% share, recognized among long-term loans. The credit has an interest rate of 17.91% fixed for the whole term.

The Group has provided the following collaterals to meet its credit obligations:

Company	Designation of the collateral
ALTEO Energiakereskedő Zrt.	a lien on claim, surety and lien on bank accounts
	mortgage on a business share, mortgage on real property, as well as prohibition
Monsolar Kft.	of alienation and encumbrance, mortgage on movable property, mortgage on
	receivables, surety and mortgage on bank accounts
	purchase option and mortgage on a business share, purchase option and
Sunteo Kft.	mortgage on real property, as well as prohibition of alienation and
Sunteo Kit.	encumbrance, purchase option and mortgage on movable property, lien on
	receivables, surety and lien on bank accounts
Domaszék 2MW Kft.	mortgage on a business share, mortgage on real property, mortgage on
Domaszek zivivv kit.	movable property, lien on receivables, surety and lien on bank accounts
Cin over 1/ft	mortgage on a business share, mortgage on movable property, lien on
Sinergy Kft.	receivables, surety and lien on bank accounts
FE-Group Zrt.	mortgage on movable property, surety and lien on bank accounts

IV.22.2 Borrowing cash flow

Borrowing cash flow	2022	2023	2024	2025	2026	2027	until 2032
Monsolar Kft.	(36 449)	(37 909)	(39 369)	(42 487)	(44 677)	(47 065)	(272 278)
Monsolar Kft. (legal predecessor: IT-Solar Kft.)	(36 445)	(38 435)	(40 359)	(42 482)	(44 671)	(47 060)	(274 242)
Domaszék Kft.	(33 000)	(35 500)	(37 500)	(39 500)	(41 500)	(44 000)	(254 500)
Sunteo Kft. (legal predecessor: Péberény Kft.)	(119 600)	(126 331)	(129 359)	(134 767)	(140 391)	(146 232)	(827 422)
Sunteo Kft. (legal predecessor: FSZ Energia Kft.)	(76 828)	(81 203)	(85 680)	(89 884)	(93 654)	(97 568)	(550 759)
Sunteo Kft. (legal predecessor: True Energy Kft.)	(77 264)	(81 745)	(86 278)	(90 512)	(94 308)	(98 249)	(554 606)
Sinergy Kft.	(39 134)	(41 366)	(44 045)	(46 574)	(49 402)	(52 378)	(312 480)
Fe-Group Zrt.	(33 000)	(44 000)	(44 000)	(44 000)	(44 000)	(44 000)	(247 000)
Fe-Group Zrt.			(99 600)				
Alteo Nyrt.		(6 000 000)					

The ALTEO Group has variable rate borrowings where the rate of interest is based on the BUBOR, with premiums between 1% and 2.3%.

The member's loan extended to Fe-Group Zrt. has a fixed interest rate of 17.91%.

All borrowings are recognized in the statement of financial position at amortized cost.

In order to optimize the interest burden on the loans, the Group has entered into interest rate swaps with the following terms.

IRS transactions	Financing party	Main currency	Amount	Interests	Trade day	Effective	Maturity
Sunteo Kft. (legal predecessor: True Energy Kft.)	K&H	HUF	1 301 870 335	3,35%	11.6.2018	12.31.2019	12.31.2027
Sunteo Kft. (legal predecessor: True Energy Kft.)	K&H	HUF	144 652 259	2,40%	1.7.2019	12.31.2019	12.31.2027
Sunteo Kft. (legal predecessor: FSZ Energia Kft.)	K&H	HUF	1 294 526 451	3,35%	11.6.2018	12.31.2019	12.31.2027
Sunteo Kft. (legal predecessor: FSZ Energia Kft.)	K&H	HUF	143 836 272	2,40%	1.7.2019	12.31.2019	12.31.2027
Sunteo Kft. (legal predecessor: Péberény Kft.)	K&H	HUF	1 932 260 400	3,10%	9.27.2018	9.30.2019	6.30.2027
Sunteo Kft. (legal predecessor: Péberény Kft.)	K&H	HUF	214 695 600	2,30%	1.7.2019	9.30.2019	6.30.2027
Domaszék 2MW Erőmű Kft.	OTP	HUF	594 400 000	2,25%	6.30.2016	12.31.2028	12.29.2028
Monsolar Kft.	MKB	HUF	658 935 108	3,05%	8.23.2018	6.28.2019	6.30.2028
Monsolar Kft. (legal predecessor IT Solar Kft.)	MKB	HUF	658 935 108	3,05%	8.23.2018	6.28.2019	6.30.2028
Sinergy Kft.	K&H	HUF	744 000 000	1,50%	12.16.2020	12.18.2020	12.31.2030

The interest rate sensitivity assessment of loans not hedged by interest rate swaps is included in Section III.4.3 *Interest rate risk and its management*.

The following overdraft facilities are available to Group members:

Overdraft facility 12/31/2022	Bank	Amount HUF thousand	Utilization rate, HUF
Alteo Energiakereskedő Zrt.	OTP	2 000 000	-
Alteo Energiaszolgáltató Nyrt.	ERSTE (Cash Pool)	1 000 000	-
Alteo Energiaszolgáltató Nyrt.	ERSTE (Bridge Loan)	5 000 000	-

Pursuant to an agreement with Erste Bank Zrt., the revolving working capital loan facility (Bridge Loan) is available to the Group up to April 15, 2023, i.e. the end of the heating season.

#### IV.23 Lease liabilities

The Group recognizes its obligations arising from contracts on long-term leases of land, area and assets under leases.

Finance lease liabilities	Year ending on 12/31/2022 HUF thousand	Year ending on 12/31/2021
Long-term liabilities relating to rights of use (over 5		
years)	893 134	936 263
Long-term liabilities relating to rights of use (1-5 years)	955 463	751 441
<u> </u>	1 848 597	1 687 704
Instalments due within a year	391 600	237 744
Total	2 240 197	1 925 448

The following table represents the leasing conditions:

Leases	Leasing partner	type	Exposure December 31, 2022	Exposure 12/31/2021	Currency	Interest	Maturity date
			(HUF thousand)	(HUF thousand)			
Sinergy Kft.	ÉMÁSZ	lease of power p	234 511	246 726	HUF	5,30%	12.31.2035
Alteo Nyrt.	Lease Plan	vehicles	256 104	248 251	HUF	BUBOR + 2.9%	individual
Alteo Nyrt.	HSP 612 Kft.	Office space ren	705 753	775 035	HUF	3,73%	6.30.2031
Alteo Nyrt.	Pallér Csarnok Kft.	assembly hall re	101 961	-	HUF	3,73%	2.28.2029
Alteo Therm Kft. (legal predecessor: Zugló Therm Kft.)	Főtáv	land lease	332 989	372 323	HUF	3,39%	5.31.2030
Euro Green Energy Kft. *	Multiple partners	land lease	288 426	190 527	EUR	3,39%	3.31.2035
FE-Group Zrt.	Multiple partners	machinery renta	68 933	-	EUR	2.15% -6.49%	individual
FE-Group Zrt.	Metalloglobus Zrt.	land lease	167 667	-	HUF	3,73%	9.30.2024
Pannon Szélerőmű Kft.	Multiple partners	land lease	83 853	92 586	HUF	3,39%	7.31.2035
Total			2 240 197	1 925 448			
of which:							
Amounts due within a year			391 600	237 744			
Amounts due between 2 and 5 years			955 463	329 972			
Amounts due in more than 5 years			893 134	609 606			
*With Windeo Kft.'s lease assets							

None of the lease arrangements include contingent lease payments. The ownership of leased cars, land, property and power plants is not transferred to the Group upon maturity of the lease and there is no related call option in place either. None of the lease contracts contain an automatic extension option.

The Group uses the benefits of presentation options as per IFRS 16. Accordingly, it recognizes the following items as lease payments: car leases maturing within one year and the lease of certain IT equipment of small value. The lease of these assets is recognized directly in the statement of financial position of the period in question among the material expenses.

Movements in rights of use in the current year are included in Note IV.9.

### **IV.24** Provisions

The provision recognized for the existing onerous contracts of the Group (non-terminable, causes losses) and for elements of similar nature is recognized among provisions with a significant value.

Provisions	Year ending on 12/31/2022 HUF thousand	Year ending on 12/31/2021 HUF thousand
opening balance	944 136	850 493
of which:		
Onerous contracts	231 822	192 031
Regarding asset decommissioning	712 314	658 462
Provisions released	(75 291)	(37 000)
Provisions recognized	341 250	130 643
Recognition of provisions during acquisition	37 670	-
closing balance	1 247 765	944 136
of which:	1 247 765	944 136
Onerous contracts	156 531	231 822
Regarding asset decommissioning	941 417	712 314
EEOS quota	110 947	-
For future costs	38 870	-

Presentation of provisions for the current period by type and term:

Provisions recognized and released	In 2022	Expected u
ARO interest (IFRS)	229 103	Onerous co
Provisions for EEOS costs	110 947	Regarding
Future costs	1 200	EEOS quota
Total	341 250	For future
Provisions released for onerous contracts	(75 291)	
Total	(75 291)	

Expected use of provisions	Within 1 year	2-5 years	more than 5 years
Onerous contracts	-	156 531	-
Regarding asset decommissioning	-	-	941 417
EEOS quota	-	110 947	-
For future costs	-	38 870	-

The creation and release of provisions is affected by the characteristics listed in Section III.3.32 *Operating risks*.

### IV.25 Deferred income

Deferred income	Year ending on 12/31/2022 HUF thousand	Year ending on 12/31/2021 HUF thousand
Deferred income related to subsidized assets	805 775	593 865
Total	805 775	593 865

The not yet recognized part of grants received was stated as deferred income, the main terms and conditions of which are as follows:

	RDI 1
Purpose of the grant	Systemic integration and innovative application model of an electricity storage architecture
Conditions of the grant	The grant is tied to the performance and presentation of technical R&D work. In addition, a number of
	indicators need to be met also during the maintenance period:
	The creation of one newly developed product, technology, service or prototype
	The preparation of one know-how
	Business exploitability: the revenues from the outcome of the RDI project reach 30% (HUF 300 million)
	of the grant amount in two consecutive years combined during the maintenance period
	Export revenues: the average of export revenues in two consecutive years during the maintenance
	period is HUF 109 million
	One appearance at a domestic and an international forum (RENEXPO and the international energy
	trade fair, ENERGOexpo, were indicated in the grant application, however, this may be modified)
	2 publications
Grant period	5 years starting from July 2019
	RDI 2
Purpose of the grant	Integration into the electricity system of storage facilities with battery cells of various parameters
Conditions of the grant	The grant is tied to the performance and presentation of technical R&D work. In addition, a number of
	indicators need to be met also during the maintenance period:
	1 subsidized undertaking for the manufacture of the new product
	In the 2 financial years following implementation, the amount of R&D expenditures amounts to 30% of grants as evidenced in the corporate tax returns
Grant period	End of 2027
Grant period	RDI 3
Purpose of the grant	Development of real-time autonomous energy information and production management system
Conditions of the grant	The grant is tied to the performance and presentation of technical R&D work. In addition, a number of
_	indicators need to be met also during the maintenance period:
	1 new product developed
	involvement of 3 enterprises in development
	publication of the project achievements on domestic forums on 3 occasions
	3 publications
	1 publication resulting from private-public cooperation
	3 undertakings making use of the project achievements
	9 researchers/developers and 2 other employed project participants
	1 additional agreement with universities or research institutes
Grant period	End of 2027 Tender for industrial development in 2019
Purpose of the grant	Encouraging the design, development and efficiency improvement of domestic complex waste
r dipose of the grant	management systems that promote circular economy and the use of secondary raw materials
Conditions of the grant	Complex development of waste treatment and recovery technologies taking the circular economy into
	account
	purchase of 1 shredder and mechanical separator
	purchase of 3 material handling equipment units
	purchase of 1 technological line for cable processing
	purchase of 1 line for processing flat image display equipment
	purchase of 1 line of wire processing machines
	purchase of 1 pipe extruder
	purchase of 1 silo feeder and 1 color separator
	Integration of separation technologies in electronic waste processing lines
Implementation due date	06/30/2023
Maintenance period	3 years

	Tender for industrial development in 2021
Purpose of the grant	Encouraging the design, development and efficiency improvement of domestic complex waste
	management systems that promote circular economy and the use of secondary raw materials
Conditions of the grant	Development of the technology for the pre-treatment of waste from products subject to product
	charges, realization of the production of products from the surplus secondary raw materials produced, taking into account the aspects of the circular economy
	purchase of 1 baler
	purchase of compactor container systems
	purchase of 1 production line for the manufacture of wire conduit products
Implementation due date	12/31/2023
Maintenance period	5 years
	Tender for industrial development in 2022
Purpose of the grant	On ad hoc industrial development grants for waste management related to waste from products
	subject to product charges
Conditions of the grant	Development of the technology for the pre-treatment of waste from products subject to product
	charges, realization of the production of products from the surplus secondary raw materials produced,
	taking into account the aspects of the circular economy
	purchase of 1 aluminum packaging waste baling line
	purchase of 1 dismantling line for electric motor from electronic waste
Implementation due date	06/30/2023

### IV.26 Other long-term liabilities

Other long-term liabilities	Year ending on 12/31/2022 HUF thousand	Year ending on 12/31/2021 HUF thousand
Conditional purchase price liabilities	267 448	294 408
Contractual support obligation	310 064	225 165
Interest payment obligation during the loan moratoriun	13 738	16517
ESOP Program	646 766	-
Total	1 238 016	536 090

- Conditional purchase price means the liability recognized with regard to the participation of Zugló-Therm Kft.
- Contractual grants and subsidies include liabilities arising from long-term grant agreements with entities other than the Group's partners.
- Interest payment obligation due to a loan moratorium includes the interest accumulated during the moratorium at Monsolar Kft.
- liabilities relating to the ESOP program see Section IV.35 Presentation of share-based and equity settled benefit schemes

### IV.27 Advances received

Advances received	Year ending on 12/31/2022 HUF thousand	Year ending on 12/31/2021 HUF thousand
Advances received	1 499 254	8 989
Total	1 499 254	8 989

Advances received include the cash received from the partners of the Group before the settlement period relating to the Group's electricity trading activities.

In accordance with its contractual practice, the Group stipulates the payment of an advance in the general contracts, which is presented in the line of advances received.

### IV.28 Trade payables

This line in the statement of financial position contains liabilities arising from the purchase of goods and services. Trade payables are unsecured, which means that the Group does not provide guarantees, with the exception of those routinely provided in the normal course of business.

Trade payables	Year ending on 12/31/2022	Year ending on 12/31/2021
Past due trade payables	HUF thousand	HUF thousand
• •		
past due for 1-30 days	165 630	144 309
past due for 31-60 days	20 364	1 958
past due for 61-90 days	8 987	1 453
past due for 91-120 days	6 432	-
past due for 121-365 days	6 820	766
past due for more than 365 days	9 250	7 220
Trade payables not yet due		
due within 30 days	10 942 436	4 289 949
due in 31-60 days	89 478	5 499
due in 61-90 days	-	12 018
due in 91-120 days	-	14 064
due in 121-365 days	11 084	56 652
due in more than 365 days	22 136	12 610
Total	11 282 617	4 546 498

The largest suppliers of the Group are:

Major suppliers	Year ending on 12/31/2022 HUF thousand	Year ending on 12/31/2021 HUF thousand
MET Magyarország Kft.	42 115 863	10 123 696
MVM Next Energiakereskedő Zrt.	16 781 098	4 290 082
European Commodity Clearing Luxembourg (ECC)	9 756 605	2 218 859
MET Austria Energy Trading GmbH	4 719 304	-
PPD Hungária Energiakereskedő Kft.	4 146 691	3 270 216
MVM Partner Zrt.	3 481 746	8 291 716

### IV.29 Other financial liabilities

Other financial liabilities	Year ending on 12/31/2022 HUF thousand	Year ending on 12/31/2021 HUF thousand
Liabilities arising from derivative transactions	324 160	-
Total	324 160	-

Year-end market value of derivatives due to hedge transactions, the contents of which are explained in Notes IV.40 and III.4 *Financial risks and their management*.

### IV.30 Other short-term liabilities and accruals

Other short-term liabilities and accruals	Year ending on 12/31/2022 HUF thousand	Year ending on 12/31/2021 HUF thousand
Cost accruals	15 862 488	8 408 276
Income accruals	153 643	112 173
Projects - amounts due to customer	61 866	70 000
Other tax liabilities	5 283 174	426 039
Income settlement	234 967	146 051
Other short-term liabilities	3 289 481	165 657
Total	24 885 619	9 328 196

Other short-term liabilities include non-interest-bearing items.

### IV.31 Accounting for project development contracts under IFRS15

Name	12.31.2022	12.31.2021	Recognized current year sales revenue total	Sales revenue adjustment against statement of financial position	Invoiced sales revenue
MPK life extension project	(58 810)	(70 000)	11 190	11 190	-
Bors odchem steam pipeline design	(1740)	-	1 740	(7 460)	9 200
Praktiker Budaörs PV construction	(1 316)	-	92 180	(1 316)	93 496
Nestlé electric boiler installation (plan)	12 699	-	12 699	(12 699)	-
Praktiker store PV construction	2 532	-	2 532	(2 532)	-
Borsodnádasd PV construction plan	13 810	-	13 810	(13 810)	-
Projects - Receivables due from customers Projects - amounts due to customer	29 041 (61 866)				

- The Group recognized contractual assets and liabilities opened in the previous year against the revenues of the current year.
- The amounts due from the customer are included in the line Other receivables and accruals (presented in Section IV.17), while the amounts due to the customer are included in the balance sheet line Other short-term liabilities and accruals (presented in Section IV.30).

### IV.32 Presentations on acquisitions of companies

Name	FE-Group Zrt.	Edelyn Solar Kft.
Start date of control/Date of acquisition of share	9.9.2022	7.27.2022
Included in consolidation:	10.1.2022	8.1.2022
Share of the Group:	75,10%	100%
Share of non-controlling interest:	24,90%	-
	HUF thousand	HUF thousand
Consideration paid in cash:	307 910	215 185
Contingent purchase price 12/31/2022	-	483 494
Exchange difference of contingent purchase price:		36 626
Contingent purchase price deposited as collateral:	52 570	
	360 480	735 305
Fair value of financial assets and liabilities identified:		
Non-current assets	1 825 718	6 850
Long-term receivables	-	-
Inventories	150 303	-
Short-term receivables	245 538	91 839
Cash flow effect of cash and cash equivalents	67 310	2 425
Accrued income and deferred expenses	411 615	-
Provisions	(37 670)	-
Long-term liabilities	(1 108 791)	(90 000)
Short-term liabilities	(795 560)	(8 449)
Deferred income and accrued expenses	(266 096)	(3 273)
Total:	492 367	(608)
Deferred tax liability (9%)	(12 367)	-
Total assets identified in acquisitions:	480 000	(608)
Asset value for the Group:	360 480	(608)
Asset value for non-controlling interests:	119 520	-
Identified goodwill	-	735 913
Cash flow effect of acquisition	(293 170)	(212 760)
Revenue in the period following the acquisition	802 401	
Earnings in the period following the acquisition	(163 268)	(1 242)

### Acquisition of FE-Group Invest Zrt.:

- the purpose of the acquisition is to expand the Group's inorganic waste business line and to acquire new markets
- The Group settled the purchase price in cash. In the course of the acquisition of FE-Group Invest Zrt., the Group deposited the conditional purchase price of HUF 52,570 thousand agreed to be a part of the purchase price, in an escrow account. Payment of the conditional purchase price is subject to the successful closure of the settlement of tender procedures and tax audits regarding all previous periods. The probability of payment of the purchase price is 100%.

- The net asset value of the subsidiary acquired through the business combination was HUF 480 million; during initial consolidation, the Group added to its books the assets and liabilities of the acquired entity as required by the IFRSs, and recognized them at fair value as of October 1, 2022.
- The Group recognized no goodwill regarding the acquisition.
- Blue Planet Foundation, which obtained a 24.1% share through the acquisition

#### Acquisition of Edelyn Solar Kft.:

- The purpose of the acquisition was to expand the solar power plant portfolio of the Group.
- The final date for the satisfaction of the conditions for closure agreed in the sale and purchase agreement is 04/30/2023. Until conditions are satisfied, HUF 483,494 thousand of the purchase price is recognized under Short-term liabilities. The Group has provided a bank guarantee to the Seller for the unpaid portion of the purchase price. The payment of the contingent purchase price is conditional upon the existence of the permits required for the establishment of the power plant. The probability of payment of the purchase price is 100%.
- The net asset value of the subsidiary acquired through the business combination was a liability of HUF 608 thousand; during the initial consolidation, the Group added to its books the assets and liabilities of the acquired entity as required by the IFRSs, and recognized them at fair value as of August 1, 2022.
- The goodwill of the acquisition is presented in Section IV.9.4.

#### IV.33 EBITDA

The Group discloses its EBITDA indicator. The process of the calculation is in the accounting policies summary. The detailed analysis of EBITDA is included in the Management Report for the period. Elaboration of EBITDA:

Elaboration of EBITDA	12/31/2022 HUF thousand 12 months	12/31/2021 HUF thousand 12 months
Operating profit	16 693 466	8 943 319
Recognized depreciation, amortization	3 527 162	3 936 669
Recognized impairment of fixed assets	-	-
EBITDA	20 220 628	12 879 988

## IV.34 Calculation of earnings per share (EPS)

Calculation of earnings per share (EPS)	Year ending on 12/31/2022	Year ending on 12/31/2021
	<b>HUF thousand</b>	<b>HUF thousand</b>
Number of shares for EPS	19 718 079	18 890 107
Number of shares for diluted EPS	19 724 417	19 386 274
Profit or loss attributable to controlled interests	12 887 893	5 855 184
Base value of net earnings per share (HUF/share)	653,61	309,96
Diluted value of net earnings per share (HUF/share)	653,40	302,03

The value and diluted value of earnings per share are calculated based on the weighted average of ordinary shares outstanding. The 545,200 shares created through the capital increase in 2022 were recognized as of the date of their origination.

## IV.35 Presentation of share-based and equity settled benefit schemes

ALTEO Nyrt. developed an equity settled share-based incentive scheme for ALTEO employees (ESOP program) subject to the following conditions:

		Option II/ 2020	
Theoretical share number			
(maximum as per invitation)		612 940	
results of valuation:			
valuation no.		612 940	
fair value of share HUF		900,93	
total fair value of program			
valuation on reporting date,			
HUF thousand		552 218	
service recognized on the closing date of th	ne current period 2022		
%		100,00%	
Recognized service value:			
HUF thousand, of which:		552 218	
	2020	106 871	
	2021	261 274	
	2022	184 073	

Chart of changes in share program	ESOP II/2020-2022			ESOP 2022-2024 Program	ESOP 2022-2025 Program
	2022	2021	2020	2022	2022
PCS.					
Outstanding at the beginning of the period	408 627	118 623	-	-	-
Granted during the current period	-	-	-	-	-
Vested	204 313	322 264	118 623	120 475	88 317
Exercised during the current period	-	-	-	-	-
Expired during the current period	-	-	-	-	-
Forfeited during the current period	-	(32 260)	-	-	-
Outstanding at the end of the current period	612 940	408 627	118 623	120 475	88 317
of which:					
Available for exercise at the end of the current period	612 940	-	-	-	-
Value (HUF thousand)					
Outstanding at the beginning of the period	368 145	106 871	-	-	-
Granted during the current period	-		-	-	-
Vested	184 073	261 274	106 871	373 192	273 575
Exercised during the current period	-	-	-	-	-
Expired during the current period	-	-	-	-	-
Forfeited during the current period	-	-	-	-	-
Outstanding at the end of the current period	552 218	368 145	106 871	373 192	273 575
of which:					
Available for exercise at the end of the current period	552 218	-	-	-	-

## **Description of the programs:**

## **ESOP Program II (2020-2022)**

Certain executive employees of the Company receive share-based benefits as of December 21, 2020 (the date of grant): the detailed rules of the so-called Employee Share Ownership Program ("ESOP") are set forth in the Company's Remuneration Policy for 2020, published and effective on December 21, 2020.

https://alteo.hu/wp-content/uploads/2020/12/ALTEO 2020 evi MRP Jav Pol 20201221.pdf

https://www.bet.hu/site/newkib/hu/2020.12./Tajekoztatas\_az\_ALTEO\_MRP\_Szervezet\_2020.\_evi\_Javadalmazasi\_Politikajarol\_128504486

The ESOP applies to the 8 executive Employees specified in the 2020 Remuneration Policy. The Employee is eligible to acquire the Available Shares if their legal relationship making them eligible to participate in the Remuneration Policy for 2020 is in place with the Company on the day of publication of the Company's consolidated financial statement for 2022.

The subject of the ESOP is a maximum of 612,940 Available Shares which may be distributed – provided the below criteria are met – after the closing of the 2022 fiscal year of the Company (following the adoption of the consolidated financial statement). The Available Shares are acquired by Employees without consideration.

Employees may acquire the following ratios (specified as a %) of the full volume of Available Shares, provided that certain performance conditions also presented below are met in full:

- 1. ALTEO Share Price: in the period between January 1, 2022 and December 31, 2022, the volume-weighted average trading price on the BSE reaches HUF 1,178. (15% weight, partial performance is not possible)
- 2. Turnover: The aggregate turnover of ALTEO Shares as traded on the BSE in the period between January 1, 2022 and December 31, 2022 exceeds HUF 2,479 million and the volume-weighted average trading price in the same period is at least HUF 950. (15% weight, partial performance is not possible)
- 3. The audited profit after taxation filtered from ESOP effect per share reaches or exceeds HUF 54.7 in 2022. (25% weight, partial performance is possible)
- 4. The audited EBITDA filtered from ESOP effect per share reaches or exceeds HUF 320 in 2022. (45% weight, partial performance is possible)
- 5. Excluding criterion: the rating of the bonds of ALTEO Nyrt. at Scope or an alternative credit rating agency drops below B+. In the event of the occurrence of the excluding criterion, 0 (zero) Available Shares may be distributed, regardless of whether criteria 1-4 are fulfilled.

The vesting period of ESOP is January 1, 2020 – December 31, 2022, that is 3 years, with the emphasis on meeting 2022 target figures. Given that the above conditions may be met by December 31, 2022, the date of vesting is that date.

The ESOP Organization is entitled to withhold a ratio of Available Shares whose market value at the time of provision provides coverage for the fulfillment of tax and contribution payment obligations borne by the Employee.

Early exercise of the option is not possible. No option was exercised before the reporting date.

## **Principles of presentation**

Considering that ESOP is a transaction related to services received from employees, the fair value of which cannot be measured reliably, their fair value was determined based on the fair value of the equity instrument provided.

Not applying the provisions of the Remuneration Policy for 2020, the beneficiary Employees irrevocably waived their right of choice retroactively to 12/21/2020 and according to such waiver they intend to acquire the shares that may be acquired in the form of securities. Consequently, the accounting treatment of ESOP is governed by the rules for share-based payment transactions where the terms of the arrangement are no longer affected by the choice and the method of settlement under which the *equity component of a* complex financial *instrument* needs to be accounted for.

In view of this, the ESOP as a whole was accounted for as an equity instrument.

## Calculation principles for fair valuation

As of the reporting date, the fair value of ESOP is equal to the time-vested part of the fair value of a share multiplied by the number of shares expected to be acquired (i.e. the fair value of the total liability).

- The starting point of the current fair value of the shares is the market price, i.e. the closing price observed on the Budapest Stock Exchange and valid as at the grant date.
- The market price is reduced by the present value of the dividends expected to be paid during
  the vesting period (2021-2022) as the Employees will not be entitled to them prior to
  fulfillment of the criteria. The expected amount of the dividend payment is based on the
  dividend paid in the past.

The number of benefits expected to be vested has been determined on the basis of the best estimate available, using analyzes and simulations for the financial indicators underlying the performance conditions (see vesting criteria).

The Company recognizes expenses when they are provided by the employee during the vesting period, that is, between the beginning of the program (January 01, 2020) and the date of vesting (December

31, 2022). The value of the liability on the reporting date is the time-vested part, 100% of the total liability.

## **ESOP 2022-2024 and ESOP 2022-2025 programs**

Under the ESOP 2022-2024 and 2022-2025 programs time proportionate expenses were recognized against profit or loss among liabilities. The liability shown in the statement of financial position at the end of the period does not contain any amounts regarding cash with vested rights. The ESOP includes no share options, therefore disclosures applicable specifically to options are not relevant for such ESOPs. There were no expenditures arising from share-based payment transactions where the goods and services received would have failed to satisfy the conditions of recognition as an asset.

## **Description of the share-based payment program of the Company**

 Certain employees of the Company receive share-based benefits starting from April 20, 2022 (granting date). The detailed rules of the Employee Share Ownership Programs are set forth in the Company's Remuneration Policy for 2022-2024 and 2022-2025, published and effective from April 20, 2022.

https://investors.alteo.hu/wp-content/uploads/2022/04/ALTEO MRP-2024-Javadalmazasi-Politika.pdf

https://www.bet.hu/newkibdata/128709817/ALTEO\_MRP%202024%20Javadalmaz%C3%A1si%20Politika.pdf

https://investors.alteo.hu/wp-content/uploads/2022/04/ALTEO\_MRP-2025-Javadalmazasi-Politika.pdf
https://www.bet.hu/newkibdata/128709817/ALTEO\_MRP%202025%20Javadalmaz%C3%A1si%20Politika.pdf

- The ESOP applies to the employees specified in the Remuneration Policy. Pursuant to the 2022 to 2024 Remuneration Policy, employees are eligible to the benefit if their legal relationship making them eligible to participate in the Remuneration Policies is in effect with the Company on the day of publication of the Company's consolidated financial statement for 2023. In the case of the 2022 to 2025 Remuneration Policy, the aforesaid condition must be satisfied on the day of publication of the Company's consolidated financial statement for 2024.
- In the case of both ESOPs, the subject of the benefit is cash, the amount of which depends of the price of the Company's shares. The vested cash may be distributed, provided that the performance condition set out below is met, after the closing of the 2023 and 2024 fiscal years of the Company, respectively (following the adoption of the consolidated financial statement).
- Employees are entitled to the maximum available benefit if the performance condition set out below is satisfied.
- Pursuant to the 2022-2024 Remuneration Policy, the performance condition is met if the value
  of the equity, excluding other comprehensive income (OCI), as at December 31, 2023 as
  determined based on the audited consolidated annual report adopted by the Company's

General Meeting, adjusted for changes resulting from dividend payments and other equity transactions, exceeds the value of the equity, excluding other comprehensive income (OCI), as determined in the audited consolidated annual report for the financial year ending on December 31, 2021 as the comparative period.

- Pursuant to the 2025 Remuneration Policy, the performance condition is met if the value of
  equity, excluding other comprehensive income (OCI), as at December 31, 2024 as determined
  based on the audited consolidated annual report adopted by the Company's General Meeting,
  adjusted for changes resulting from dividend payments and other equity transactions, exceeds
  the value of equity, excluding other comprehensive income (OCI), as determined in the audited
  consolidated annual report for the financial year ending on December 31, 2022 as the
  comparative period.
- The Remuneration Policies allow the Company to reduce the benefit given to Employees based on performance assessment.
- Pursuant to the decision of the Management, the vesting period is the period between
  January 1, 2022 and December 1, 2023 (2024 ESOP), and January 1, 2022 and December 31,
  2024 (2025 ESOP). The emphasis is on meeting the 2023 and 2024 target figures. Given that
  the above conditions may be met by December 31, 2023 and December 31, 2024, respectively,
  the dates of vesting are those dates.
- Early exercise of the option is not possible.

## Accounting policies of the evaluation of the ESOP

- Pursuant to the Remuneration Policies, Employees may receive cash under the ESOP programs; consequently the valuation of the ESOP is governed by the valuation rules of cash-settled share-based payment transactions, that is, expenditures and liabilities are recognized during the vesting period, and liabilities are revalued at each reporting date.
- The amount of goods and services received during the vesting period and to be recognized by the entity is determined based on the best estimate available regarding the awards expected to become vested.

## Calculation principles for the fair valuation of ESOPs

- As of the reporting date, the fair value of the ESOP programs is equal to the time-vested part of the fair value of a share multiplied by the number of shares expected to be acquired (i.e. the fair value of the total liability).
- On the reporting date, the fair value of the shares is HUF 3,098 per share.
- The starting point of the current fair value of the shares is the market price, i.e. the closing price observed on the Budapest Stock Exchange and valid as at the date of the relevant valuation.
- Pursuant to the Remuneration Policies, shares are converted into cash privately, at the unweighted average price of the 30 trading days preceding the conversion of the share.

- The ESOP Organization is not entitled to the dividend distributed in 2022, therefore the
  dividends paid during 2022 must be deducted from the share prices used for the calculation
  of the 30-day unweighted average price. Dividends amounted to HUF 103 per share, which
  were paid on June 28, 2022.
- The ESOP Organization is entitled to dividends to be paid in years after 2022. The value of the 2023 and 2024 dividends are included in the share price before the payment of dividends. The beneficiary of dividends is the ESOP Organization, and Employees may receive the dividends through the ESOP Organization after the expiry of the ESOP programs.
- The number of benefits expected to be vested has been determined on the basis of the best estimate available, using statistical analyzes based on historical data for equity net of the changes caused by relevant other comprehensive income, dividends and other equity transactions.
- The Company recognizes expenses when they are provided by the employee during the vesting period, that is, between the beginning of the program (January 01, 2022) and the date of vesting (December 31, 2023 or December 31, 2024). The value of the liability on the reporting date is the time-vested part of the total liability.

## Recognition of the ESOP in Equity:

Name of program	Share-based benefits reserve (HUF thousand)	12.31.2022	Change	12.31.2021
ESOP Program I (2017-2	2019)			
	ESOP program I Share option liability	-	-	62 819
	ESOP program I Share option exercise derecognition	-	-	(62 819
total		-		-
ESOP Program II (2020-2	2022)			
	ESOP Program II obligation requirement 2020	106 871	-	106 871
	ESOP Program II obligation requirement 2021	261 275	-	261 275
	ESOP Program II obligation requirement 2022	184 073	184 073	-
	ESOP Program II share transfer	(475 021)	-	(475 021)
	ESOP program II transfer of cash and cash equivalents/share purchase	(400 000)	(300 000)	(100 000)
total		(322 802)	(115 927)	(206 875)
ESOP Program 2022-202	24			
	ESOP Program II obligation requirement	-	-	-
	ESOP 2024 program transfer of cash and cash equivalents	(541 412)	(541 412)	-
total		(541 412)	(541 412)	-
ESOP Program 2022-202	25			
	ESOP 2025 program transfer of cash and cash equivalents	(595 330)	(593 330)	-
total		(595 330)	(595 330)	-
	Closing balance	(1 459 544)	(1 252 669)	(206 875)

## **Employee reward program**

Employee rewards	Year 2022	Year 2021
PCS.		
Opening liabilities in the statement of financial position	1 267	3 837
Transferred	(1 267)	(3 837
Awarded as benefit	1911	1 267
Closing	1 911	1 267
/alue (HUF thousand)		
Opening liabilities in the statement of financial position	2 550	4 300
Transferred	(2 645)	(4 300
Awarded as benefit	5 795	2 550
Closing	5 700	2 550

In the employee reward program, the Group distributes shares to the employees who have become entitled to these on the basis of the recognition plan applied at the Group. In connection with the shares granted, the shares will be transferred in January following the anniversary of the current period.

## IV.36 Financial liabilities and conditions

In the notes on each instrument, we present the interest rate conditions associated with the instrument.

Highly probable forecasted gas purchases in 2023 worth HUF 779,157 thousand, foreign exchange forward transactions in 2023 worth HUF (312,172) thousand, interest rate swaps in 2023 and beyond worth HUF 1,806,911 thousand.

## **IV.37** Segments

	Heat and electricity	Renewables-based			Items eliminated		
12.31.2022	production and		Energy services	Energy trading	Other	due to	Total
energy production management				consolidation			
Revenue	80 897 483	5 162 533	5 087 821	24 938 509	173	(13 059 466)	103 027 053
Material expenses	(56 631 495)	(966 626)	(2 675 076)	(22 202 258)	(1 032 561)	13 059 187	(70 448 829)
Personnel expenses	(1 435 935)	(218 972)	(2 116 023)	(168 209)	(2 012 510)	-	(5 951 649)
Other revenues and Other expenses	(6 446 710)	(242 819)	(93 284)	33 000	(15 049)	-	(6 764 862)
Capitalized value of own production	141 384	-	217 531	-	-	-	358 915
EBITDA*	16 524 727	3 734 116	420 969	2 601 042	(3 059 947)	(279)	20 220 628

	Energy production	Electricity production				Items eliminated	
12.31.2021	(outside the subsidized	(within the subsidized	Energy services	Energy trading	Other	due to	Total
	system)	system)				consolidation	
Revenue	24 284 975	5 006 568	3 305 469	16 369 622	216	(4 717 402)	44 249 448
Material expenses	(12 802 207)	(665 126)	(1 379 316)	(14 690 037)	(805 037)	4 717 279	(25 624 444)
Personnel expenses	(880 228)	(187 552)	(1 413 190)	(113 630)	(1 597 637)	-	(4 192 237)
Other revenues and Other expenses	(1 645 710)	(36 851)	47 988	(154 358)	(6 674)	-	(1 795 605)
Capitalized value of own production	84 733	-	135 431	-	22 662	-	242 826
EBITDA*	9 041 563	4 117 039	696 382	1 411 597	(2 386 470)	(123)	12 879 988

<sup>&#</sup>x27;\*Details in Section IV.33

In 2022 several own generators dropped out of the KÁT system. (Subsidized system segment) These production assets were moved to the a Renewables-based energy production segment, while on the individual level, they sell their production capacities to the RPM (Renewable production management) business line of Sinergy Energiakereskedő Kft in the Heat and electricity production and management segment. Settlement between segments is based on prices achievable on the market, forward sale prices as well as the average balancing energy ratio.

The Business (Annual) Report presents the performance and contents of the individual segments in detail. The 'other' segment includes administrative costs.

## IV.38 Related party disclosures

Disclosures concerning key management personnel.

The key management personnel of the enterprise qualify as related parties. The Company's management identified the following related parties for the period covered by the financial statements and in the comparative period.

For the presentation of the <u>Board of Directors and the Supervisory</u> Board, see the Business Report.

## **Executive Board**

The Executive Board (EB) is part of the internal control structure of the Company. The members of this board make operative, financial and other decisions that are not in the jurisdiction of the Board of

Directors. As a consequence, members of this board also qualify as related parties. The aforementioned members of the EB were employed by the Company during the period referred to above.

Members in 2022: Attila Chikán Jr., Domonkos Kovács, Zoltán Bodnár, Péter Luczay, Viktor Varga, Anita Simon

Remuneration paid to related parties (executive officers):

2022	Wages, commissions, benefits	Reimbursement of costs	IFRS2 benefits
Board of Directors	96 909	10 608	129 098
Supervisory Board	25 442	1 694	2 731
Executive Board non-BoD members	184 374	20 579	178 812
Total	306 725	32 881	310 641

The Group has employee loan receivables from its executive officers in the amount of HUF 22,144 thousand.

The Group has no doubtful receivables due from related parties; the detailed presentation of the ECL model applied to related receivables is included in Section IV.19.

In the current year, the Group disclosed the following outstanding balances due from affiliated companies in the financial statements:

Name	Category	Thousand HUF
WALLIS ASSET MANAGEMENT Zrt.	loan received	6 000 000
Energigas Kft.	loan given	188 318
Tisza-WTP Kft.	customer	106 735
PanEuropean Kft.	customer	94 992
Energigas Kft.	customer	39 691
WPR Alfa Kft.	customer	37 031
WIPEUROPA Kft.	customer	27 359
Magnum Hungaria Invest Építőipari és Szolgáltató Kft.	customer	22 425
WALLIS ASSET MANAGEMENT Zrt.	supplier	7 989
AutoWallis Nyrt.	customer	4 864
Airport City Kft.	customer	4 193
WALLIS AUTÓMEGOSZTÓ Zrt.	customer	1 786

In the current year, the Group recognized the following outstanding receivables due from affiliated companies in profit or loss in 2022:

Name	Category	Thousand HUF
Praktiker Kft.	Revenue	941 203
Tisza-WTP Kft.	Revenue	736 021
Energigas Kft.	Revenue	614 480
WPR Alfa Kft.	Revenue	347 317
WIPEUROPA Kft.	Revenue	200 342
Magnum Hungaria Invest Építőipari és Szolgáltató Kft.	Revenue	155 794
PanEuropean Kft.	Revenue	93 496
HSP612 Kft.	Services used	81 128
Wallis MOTOR PEST Kft.	Revenue	65 606
SH Fejlesztő Kft.	Revenue	58 151
DALP Kft.	Revenue	46 425
WALLIS ASSET MANAGEMENT Zrt.	Interest payable	40 872
WALLIS AUTÓKÖLCSÖNZŐ Kft.	Revenue	39 722
WALLIS AUTÓKÖLCSÖNZŐ Kft.	Services used	28 330
WPR Alfa Kft.	Services used	27 644

According to the judgement of the management of the Group, transactions with related parties are transactions concluded under market terms, with market based pricing. There are no other securities attached to the transactions, which are settled in cash.

Guarantees to the affiliated companies of the Group as of 12/31/2022:

ame	Guarantee amount	Currency	Guarantee type	Guarantee expiry	Guarantee commitment
HSP612 Kft.	26 527 105	HUF	Payment	12.31.2023	Premises rental contract - Globe3 office space

In 2022, the following impairment expenses were recognized against profit or loss regarding receivables from affiliated companies:

Name	Category	Impairment ECL	
		rate	amount recognized HUF thousand
Energigas Kft.	Trade receivables	100%	48 788
Energigas Kft.	Loans given	100%	13 855
Other Wallis affiliate receivables	Trade receivables	1.68%-3.38%	8 197

## IV.39 Contingent liabilities, guarantees, commitments

Other than contingent liabilities arising from litigation, there are no liabilities which are not included in the Group's financial statements with their amounts for the reason that their existence depends on future events.

For certain products (electricity, gas), the suppliers of the energy trading division require guarantees as part of the normal course of business. In 2022, guarantees were provided by OTP Bank Nyrt. and ERSTE Bank Hungary Zrt., the banks used for funding the retail and wholesale trading business.

ERSTE Bank provides an advance repayment and good performance bank guarantee for the customers in connection with its construction-installation contract.

ERSTE Bank provides a good performance bank guarantee for the customer in connection with the power plant's operation and maintenance contract.

The following bank guarantees existed as at the reporting date.

Bank guarantee 12/31/2022	Bank	Guarantee and overdraft facility (HUF thousand)	Capacity utilization (HUF thousand)	
Alteo Energiakereskedő Zrt.	OTP	6 000 000	4 004 348	
Alteo Energiaszolgáltató Nyrt.	ERSTE (Cash Pool)	14 750 000	7 901 174	

Alteo Nyrt. as the parent company of the Group, has an outstanding guarantee granted to its subsidiary Alteo-Therm Kft. for its liabilities under a natural gas purchase agreement on the reporting date:

Beneficiary	Subject of	Amount (EUR)	Maturity
MET Magyarország Zrt.	Payment	6 000 000	12.15.2023

The hedged liabilities are recognized in the financial statements of the Group.

The details of relationships with other banks that have no value in the financial statements are presented in Note IV.22.2 attached to these financial statements.

The Group has no unfulfilled liabilities relating to government assistance.

Pursuant to the agreement between co-owners, Blue Planet Climate Protection Venture Capital Fund, which has a 24.10% share in FE-Group Invest Zrt, has a put option, with Alteo Nyrt. as its beneficiary. The put option may be exercised starting from the year 2028.

Economic relations subject to legal proceedings

With regard to the letter of VPP Magyarország Zrt. (registered office: H-1113 Budapest, Bocskai út 134-146. C. ép. 3. em.; company registration number: Cg. 01-10-048666), sent to Sinergy Energiakereskedő Kft. in 2018 – the content of which and the response to which by Sinergy Energiakereskedő Kft. are presented in detail in an announcement published on February 14, 2018, at the official disclosure points of the Company – on March 14, 2018, Sinergy Energiakereskedő Kft. requested the Hungarian Intellectual Property Office to establish that the six control procedures it uses in total in the course of operating the virtual power plant are not in violation of the patent "Decentralized energy production system, control tool and procedure, controlling the energy production of the system" registered for VPP Magyarország Zrt. as holder under number E031332.

Sinergy Energiakereskedő Kft. initiated the procedures for the so-called negative clearance with the goal to clearly and definitively disprove the infringement assumed by VPP Magyarország Zrt. and presented in the announcement of the Company published on February 14, 2018. The proceedings are still ongoing at the time of publishing this document.

The Group has not identified any situation affecting its statement of financial position with respect to this case.

## IV.40 Fair value measurement disclosures

Other than derivative transactions, on the reporting date the Group has no financial instruments that would be measured at fair value.

Financial instruments 12/31/2022	Valuated at fair value through profit or loss	Valuated at fair value through other comprehensive income	Valuated at amortized purchase value	Book value	Fair value
Assets:					
Long-term deposits or loans given	-	-	969 602	969 602	969 602
Trade receivables	-	-	24 562 537	24 562 537	24 562 537
Other financial assets	-	2 598 056	5 902 198	8 500 254	8 500 254
Other receivables and accruals	-	-	12 057 221	12 057 221	12 057 221
Cash and cash equivalents	-	-	16 465 328	16 465 328	16 465 328
Total:	-	2 598 056	59 956 886	62 554 942	62 554 942

Financial instruments 12/31/2022	Valuated at fair value through profit or loss	Valuated at fair value through other comprehensive income	Valuated at amortized purchase value	Book value	Fair value
Liabilities:					
Debts on the issue of bonds	-	-	12 658 274	12 658 274	12 658 274
Loans and borrowings	-	-	13 855 783	13 855 783	13 855 783
Finance lease liabilities	-	-	2 240 197	2 240 197	2 240 197
Advances received	-	-	1 499 254	1 499 254	1 499 254
Trade payables	-	-	11 282 617	11 282 617	11 282 617
Other financial liabilities	-	324 160	-	324 160	324 160
Other long-term liabilities	-	-	1 238 016	1 238 016	1 238 016
Other short-term liabilities and accruals	-	-	24 885 619	24 885 619	24 885 619
Total:	-	324 160	67 659 760	67 983 920	67 983 920

The fair value of derivative transactions is HUF 2,598,056 thousand (previous year: HUF 5,831,243 thousand), while the fair value of liabilities is HUF 324,160 thousand (previous year: HUF 0 thousand). These qualify as expert estimates built-up from observable inputs, therefore they are on Level 2 of the fair value hierarchy.

Name	12.31.2022	12.31.2021
Derivative assets (in hedge relationship)	791 145	5 316 651
Obligations from Ioan IRS Derivatives (for hedge)	1 806 911	514 592
Assets evaluated at fair value through profit and loss (FVTPL)	2 598 056	5 831 243
Liabilities from loan IRS Derivatives (for hedge)	-	-
Liabilities from derivatives (for hedge)	324 160	-
Liabilities evaluated at fair value through profit and loss (FVTPL)	324 160	-

No differences were identified between the carrying amount and fair value of the remaining financial instruments. For valuation purposes, all other assets are on Level 3 of the fair value hierarchy.

The expiry dates of the financial instruments presented are disclosed in Section III.4.2 *Liquidity risk and its management*.

The Group has not reclassified its financial instruments in 2022.

12.31.2022	Level 1	Level 2	Level 3
Assets:			
Long-term deposits or loans given	-	-	969 602
Trade receivables	-	-	24 562 537
Other financial assets	-	2 598 056	5 902 198
Other receivables and accruals	-	-	12 057 221
Cash and cash equivalents	16 465 328	-	-
Total:	16 465 328	2 598 056	43 491 558

12.31.2022	Level 1	Level 2	Level 3
Liabilities:			
Debts on the issue of bonds	-	-	12 658 274
Loans and borrowings	-	-	13 855 783
Finance lease liabilities	-	-	2 240 197
Advances received	-	-	1 499 254
Trade payables	-	-	11 282 617
Other financial liabilities	-	324 160	-
Other long-term liabilities	-	-	1 238 016
Other short-term liabilities and accruals	-	-	24 885 619
Total:	-	324 160	67 659 760

## V Other information

## V.1 Disclosure of interests in other entities

The Group was not faced with any uncertainty and was not forced to decide on complex matters when making a judgment about how to treat its investments. All controlled entities qualify as subsidiaries. The subsidiaries are controlled by the Parent Company, since control, operative daily tasks and exposure to variable return can be justified easily and in full. Where the Group does not control the entity, it is not consolidated but treated another way.

The Group has no associates, it does not participate in joint organizations and has no share in joint ventures.

The Group has to face no limitations concerning any of its entities that would influence access to net assets, the profit or the cash flow. The Group has no consolidated or not consolidated interests in which control is not established through voting rights or where voting rights are not for controlling relevant activities leading to control (structured entities). None of the members of the Group qualify as or have shares in an investment entity.

## V.2 Significant events after the reporting date

The following significant events occurred between the reporting date and the date of approval of the disclosure of the financial statements:

<u>January 31, 2023</u>: loans totaling at HUF 4 billion were disbursed to Pannon Szélerőmű Kft. and Euro-Green Energy Kft. pursuant to an agreement concluded with K&H Bank Zrt.

<u>February 7, 2023:</u> Under its employee reward system, the Company distributed 1911 ordinary shares to the employees who were entitled to them on the basis of the Company's recognition plan.

Data in HUF thousand

<u>February 8, 2023:</u> The Board of Directors of the Company published its opinion, dated 02/03/2023, on the public takeover bid approved with Resolution No. H-KE-III-77/2023 of the Central Bank of Hungary dated 17/12/2022, with the opinion of the representatives of employees and the assessment of an independent financial advisor as its part.

The impact of the global political events (Russia-Ukraine conflict, COVID 19) was taken into consideration in Section III.3 *Risk matrix*.

## V.3 The auditor, the audit fee and non-audit services

The Accounting Act requires the Group to prepare consolidated financial statements, which, in accordance with Section 155 (2) of that Act, is to be mandatorily reviewed by the auditor. The chosen auditor of the Company is **BDO Magyarország Könyvvizsgáló Kft**. (chamber registration number: 002387), the person responsible for auditing is **Péter Kékesi**, chamber membership number: 007128.

The fee for auditing the unconsolidated annual report and the IFRS consolidated annual report is HUF 8,400,000 + VAT.

In the fiscal year 2022, the Company and its subsidiaries used non-audit services for a total of HUF 0 provided by **BDO Magyarország Könyvvizsgáló Kft**., as the auditor engaged to perform the audit of the annual financial statement of the Company, and other companies within the network of the auditor with prior written consent from the Company's Audit Committee in accordance with Regulation (EU) No 537/2014 of the European Parliament and of the Council.

## V.4 Approval of the disclosure of the financial statements

On March 30, 2023, the Board of Directors of the Group's parent company approved the disclosure of the financial statements in its current form.

Budapest, March 30, 2023

On behalf of ALTEO Nyrt.:

Attila László Chikán Member of the Board of Directors Chief Executive Officer **Zoltán Bodnár** Chief Financial Officer

## Annual Report of ALTEO Plc. and its subsidiaries

for the financial year 2022



Published on: March 30, 2023

## **Annual Report of the ALTEO Group for 2022**

## Introduction

Pursuant to Act CXX of 2001 on the Capital Market (hereinafter: "Capital Market Act"), the Regulation of the Budapest Stock Exchange Ltd. on the Rules of Listing and Continued Trading (hereinafter: "Regulation") and Decree No. 24/2008 (VIII.15.) of the Minister of Finance (hereinafter: "MF Decree"), ALTEO Energiaszolgáltató Nyilvánosan Működő Részvénytársaság (hereinafter: "Company" or "ALTEO") has prepared and hereby publishes "The Management Report and Analysis" for the Fiscal Year 2022 on the consolidated annual profit and the consolidated Annual Financial Statements for the Fiscal Year 2022 (hereinafter collectively: "Annual Report"; the Company and the consolidated entities specified in Section 1.13 of the Annual Report hereinafter: "Subsidiaries"; the Subsidiaries and the Company hereinafter collectively: "Group" or "ALTEO Group").

The consolidated Annual Report of the Company have been prepared based on Annex 2 to the MF Decree, according to the requirements set forth in Act C of 2000 on Accounting, in accordance with the International Financial Reporting Standards published in the Official Journal of the European Union.

In view of the above, the Annual Report constitutes also a business report under Act C of 2000 on Accounting.

The data presented in the Company's consolidated Annual Report for 2022 were verified by an independent auditor.

## The 2022 Annual Report of ALTEO Plc. and its subsidiaries includes the following reporting systems:

- Business report, included in this document;
- Management report, included in this document;
- Non-financial statements, included in this document.
- Statements of the issuer

**Consolidated Financial Statements** 

# Business Report, Management Report and Non-Financial Statements

of ALTEO Plc. and its Subsidiaries

for the Financial Year 2022



## Tartalom

1	The N	Management's report and analysis of business activities for 2022	5
	1.1	Executive summary of the operating profit or loss statement	7
	1.2	Executive summary on comprehensive income	. 10
	1.3	Executive summary on the performance of the segments	. 11
	1.4	Executive summary on the consolidated statement of financial position	. 22
	1.5	Consolidated statement of cash-flows for the 12-month-period ending on December 31, 2022	. 25
	1.6	Consolidated statement of changes in equity for the 12-month-period ending on December 31, 2022	. 26
	1.7	Other financial information	. 28
	1.8	Headcount data for 2022	. 31
	1.9	EPS indicator	. 31
	1.10	Environmental factors	. 31
	1.11	Non-financial report	. 31
	1.12	The Company's details	. 32
	1.13	Information on the ownership structure of the Company and voting rights	. 35
	1.14	Presentation of the companies involved in the consolidation	. 38
	1.15	Changes in the structure of the Group	. 39
	1.16	Major events	. 40
	1.17	The business environment of ALTEO and classification of risks according to their characteristics	. 53
	1.18	Pending lawsuits	. 54
	1.19	Description of the policies applied in the ALTEO Group, detailing the results by policy	. 54
2	State	ments of the issuer	. 59
	2.1	Use of non-audit services	. 59
	2.2	Corporate governance statement	. 59
	2.3	The issuer's statement pursuant to Section 3.4.1 of the Decree No. 24/2008 (VIII. 15.) of the Minister of Finance	
	2.4	Statement of the issuer on the independent audit of the report	. 61
	2 5	Authorization for publication of the Annual Report	62

## 1 The Management's report and analysis of business activities for 2022

## Executive summary on events yielding significant results over the period

The key events of 2022 were the Russian-Ukrainian war conflict, and the subsequent series of macroeconomic and energy market shocks. The energy market was mainly characterized by challenges related to security of supply and extremely volatile and high prices for energy products, in contrast to the predictable values in a balanced market environment in the pre-COVID period. In addition, regulatory decisions and extraordinary tax changes have challenged market participants on several occasions.

The Company continued to perform excellently in a challenging macroeconomic environment, which proved that the strategic direction set in 2019 and revised in 2022 was the right one.

ALTEO Group's revenue increased by 133% to exceed HUF 100 billion.

Thanks to ALTEO's structure, its diversified portfolio, the risk management measures put in place earlier during the COVID epidemic, its ability to react quickly and its excellent professionals, **EBITDA** increased from HUF 12.9 billion in 2021 to HUF 20.2 billion in 2022.

The environment offered many opportunities which have been accompanied by increased working capital, deposit and guarantee requirements and heightened risks, including those related to margining. In a challenging funding environment, management has decided to increase the amount of liquid assets available to reduce the impact of potential risks, and to ensure the security of long-term operations. Accordingly, the Company took out a HUF 6 billion short-term parent company loan at the end of 2022.

## Key economic events at ALTEO in 2022:

ALTEO has become the first ESG-certified company in the Hungarian electricity sector. Scope Ratings GmbH. confirmed ALTEO's bond rating (BBB-) in its June 2022 assessment, and put it under review in December 2022 with a possible positive upgrade.

During 2022, ALTEO repaid its bond packages in a total amount of HUF 2.34 billion.

After an extremely successful 2021, ALTEO paid a dividend of HUF 2 billion.

ALTEO has launched two human resources retention programs for the years 2022-2024 and 2025, with the primary objective of increasing the financial motivation of existing human resources through strengthening the ownership approach to promote the Company's profitability.

**ALTEO's strategy remains focused on circular economy and sustainability.** In 2022, ALTEO strengthened its position with the following acquisitions:

In July 2022, the acquisition of EDELYN SOLAR Kft., a project company for the construction of a solar power plant with a nominal capacity of 20 MW, was closed. The project company has a valid grid connection permit, the project is in the planning phase and could double ALTEO's solar power plant portfolio if implemented.

In September 2022, ALTEO acquired a 75.1% share and Blue Planet Climate Protection Venture Capital Fund acquired a 24.9% share in FE-GROUP INVEST Zrt. With a revenue of HUF 3 billion in 2021, FE-GROUP INVEST Zrt. is an active player in the inorganic waste management market. ALTEO fully consolidated the company from October 01, 2022.

In addition to the acquisitions, the Group is continuously working on further developing its Virtual Power Plant, including the enhancement of IT capabilities, as well as the development of energy storage and energy production capacities.

For 2022, ALTEO paid HUF 2 billion in windfall tax, a 13% levy on regulatory revenue.

## Statutory public takeover bid from MOL RES Investments Zrt. for ALTEO's ordinary shares

- On December 17, 2022, the Company received the statutory public takeover bid from MOL
   RES Investments Zrt. as designated offeror, in respect of the ordinary shares of ALTEO Plc.
- The Hungarian Energy and Public Utility Regulatory Authority granted prior approval to the acquisition of indirect control on January 13, 2023.
- On January 19, 2023, the Central Bank of Hungary (Magyar Nemzeti Bank) ordered the continuation of the procedure for the approval of the bid.
- On February 6, 2023, through its resolution the Central Bank of Hungary approved the bid by MOL RES Investments Zrt. published on December 17, 2022, and amended on February 2, 2023 (for the purposes of this Section, hereinafter referred to as: "Bid").
- On February 8, 2023, the Company published the opinion of ALTEO Plc.'s Board of Directors
  on the Bid, which is available in full at the following link:
   https://investors.alteo.hu/egyeb-kozlemenyek/az-alteo-nyrt-igazgatosaganak-velemenye-a-kotelezo-nyilvanos-veteli-ajanlat-kapcsan-2023-02-08/
- On March 6, 2023, ALTEO was informed that all applications for the competition authority permits specified in the Bid have been submitted to the competent competition authorities.
- On March 10, 2023, ALTEO was informed that the Hungarian Competition Authority issued the
  official certificate under number ÖB/9-6/2023 in which the Competition Authority certifies,
  pursuant to Section 43/N(1)(b) of Act LVII of 1996 on the Prohibition of Unfair and Restrictive

Market Practices, that there are no circumstances on the basis of the merger notification that would justify the ordering of an audit as per Section 67(4) of the Act concerning the merger through acquisition of joint control of ALTEO by MOL RES Investments Zrt., Főnix Private Equity Fund and Riverland Private Equity Fund.

- On March 13, 2023, ALTEO was informed that the Serbian Competition Authority has also issued its permit, and thus MOL RES Investments Zrt., Főnix Private Equity Fund and Riverland Private Equity Fund have received all competition authority permits specified in the Bid from the competent competition authorities.
- The statutory public takeover bid procedure was closed on March 13, 2023. The statutory public takeover bid procedure has been successful, as a result of which, upon execution of the transactions referred to in Section 2.5.2 of the Bid, MOL RES Investments Zrt. acquired 4,902,536 shares, Főnix Private Equity Fund acquired 4,902,535 shares and Riverland Private Equity Fund acquired 4,902,535 shares, thus the joint ownership of the Contracting Parties under the Bid in ALTEO Plc. increased to 73.791%, joint control considering treasury shares of Alteo Plc of the contracting parties increased to 73,807%.

## 1.1 Executive summary of the operating profit or loss statement

The following section presents the analysis of the comparative data of ALTEO Group for the same period in 2021 and 2022.

	12.31.2022	12.31.2021	Change HUF million	Change %	
data in HUF million	audited	audited	over previous year	over previous year	
Revenues	103 027	44 249	58 778	133%	
Capitalized own production	359	243	116	(48%)	
Material expenses	(70 449)	(25 624)	(44 824)	175%	
Personnel expenses	(5 952)	(4 192)	(1 759)	42%	
Depreciation and amortization	(3 527)	(3 937)	410	(10%)	
Other revenues, expenses, net	(6 765)	(1 796)	(4 969)	277%	
Impairment loss			-	N/A	
Operating Profit or Loss	16 693	8 943	7 750	87%	
Net financial income	(937)	(1 871)	934	(50%)	
Profit or loss before taxes	15 757	7 072	8 684	123%	
Income tax expenses	(2 913)	(1 215)	(1 699)	140%	
Net profit or loss	12 843	5 857	6 986	119%	
Of which the owners of the Parent Company are entitled to:	12 888	5 855	7 033	120%	
Of which the minority interest is entitled to:	(45)	2	(47)	(2 068%)	
Base EPS (HUF/share)	653,61	309,96	343,65	111%	
Diluted EPS (HUF/share)	653,40	302,03	351,37	116%	
EBITDA*	20 221	12 880	7 341	57%	

<sup>\*</sup>In the opinion of the Company's management, the profit category that can most reliably be used to measure the profitability of the Group is EBITDA (from which financial items, taxes, depreciation, and profit effects recognized in no close relation to the business period - typically impairments - have been removed).

The Group's **Revenues** increased by **133%**, **i.e. HUF 59 billion**, **to HUF 103 billion**, as compared to 2021. The rise in revenues was impacted by a number of factors:

- Revenue growth was predominantly realized in the Heat and Electricity Generation segment, driven mainly by a sharp rise in electricity prices, increasing capacity and regulatory revenues, higher heat feed-in tariffs, and a dynamic growth in revenues associated with the Renewable Production Management ("RPM") business, as increasingly seen during the reporting period. Management stability in the segment was strongly enabled by the gas engine capacity expansion projects and electricity storage facilities realized in previous years. Active exploitation of the market volatility which began in the second half of 2021 and reached an extreme level in 2022, had a positive effect on profitability. The duration of this favorable market environment is uncertain.
- Revenues from the Energy Retail segment increased significantly. While energy prices
  increased compared to the base period, which clearly shows in both the revenue and material
  expenses lines, portfolio optimization was performed as a result of changed world market
  conditions, leading to a significant volume reduction but, at the same time, also to a higher
  electricity revenue and margin level.

The particularly high revenue growth of HUF 59 billion (+133%) was accompanied by a HUF 45 billion (+175%) increase in **material expenses**. Correlations between revenue and material expenses are mainly, but not exclusively, attributable to the following economic effects.

- The revenue growth in the structured electricity market was accompanied by a significant increase in material expenses. The decrease in revenue margin is attributed to the following:
  - There has been a significant increase in revenue from heat energy sales which generates a minimum margin as intended by the regulator.
  - Experiencing outstanding growth, the Renewable Production Management business generated considerable revenue; however, its margin is lower compared to those of electricity sales and ancillary services, therefore it resulted in this indicator being moderate.
- The Retail segment is characterized by revenue growth accompanied by a significant increase in COGS, the level of which, however, is below that of the revenue growth.
- As for our Renewables-based Electricity Production Plants, material expenses increased more than the revenue growth, primarily because of the increased costs of scheduling and balancing energy.

The 42% (HUF 1.8 billion) rise in **personnel expenses** fundamentally reflects the impact of staff expansion, primarily due to the acquisitions concluded in 2022, wage increases, and the recently launched Employee Share Ownership Programs.

The reduction in depreciation and amortization, amounting to 10% (HUF 0.4 billion), is due to an impairment of about HUF 340 million recognized with respect to two wind farms owned by ALTEO in 2021. The adjusted difference is due to the depreciation of transferred assets.

The balance of **other revenues, expenses, net** shows a HUF 5 billion increase in expenses. In 2022, a windfall tax was imposed on revenue from regulatory fees, amounting to HUF 2 billion for 2022. Other expenses saw an increase caused by the spillover effect of rising CO<sub>2</sub> quota prices on the global market. From 2021, other expenses also include a fee that the Retail segment has to pay under the Energy Efficiency Obligation Scheme (EEOS). For the Gibárt power plant operating under the METÁR system, other expenses were increased by the 2022 amount of the levy on the market price payable by the producer.

ALTEO Group generated an operating profit of HUF 16.7 billion and an EBITDA of HUF 20.2 billion in 2022.

**Net financial income** increased by HUF 934 million. During the reporting period, there were significant changes in the interest rate environment compared to the base period, but ALTEO was not affected by the adverse impact thanks to the fixed interest rates on its long-term liabilities. Savings on interest costs were generated by interest on liabilities repaid in the intervening period. The interest revenue realized on invested free cash balances significantly exceeded the previous year's figure, primarily due to higher deposit interest rates.

In 2022, the ALTEO Group realized a profit of HUF 15.8 billion before taxes, a 123% increase over 2021.

Income tax expenses increased proportionately with the Group's profits. Income tax expenses exceeded the expenses of the comparative period by HUF 1.7 billion.

In 2022, the after-tax profit, i.e. net profit, of the Group was HUF 12.9 billion, representing an increase of 119% over the comparative period.

## 1.2 Executive summary on comprehensive income

Consolidated Comprehensive Statement of Profit or Loss									
	12.31.2022	12.31.2021	Change	Change					
			HUF million	%					
	audited	audited audited		over previous					
	addited	auditeu	year	year					
Net profit or loss	12 843	5 857	6 986	119%					
Other comprehensive income	(2.227)	4 907	(0.144)	(4,000/)					
(after taxes on profits)	(3 237)	4 907	(8 144)	(166%)					
Comprehensive income	9 606	10 764	(1 158)	(11%)					
Of which the owners of the Parent Company are entitled to:	9 651	10 762	(1 111)	(10%)					
Of which the minority interest is entitled to:	(45)	2	(47)	(105%)					

The Group recognized the **cumulative effects** (including deferred tax) **of the end-of-period revaluation of hedges** in other comprehensive income. The **aggregate loss** of the revaluation of transactions as at the reporting date, recognized in the loss for the period, was an **unrealized loss of HUF 3.237 billion**. Transactions are recognized, depending on comprehensive income or transaction profit nature, against the balance sheet items of other financial assets or other financial expenses.

Changes in the consolidated **comprehensive income** were affected by forward contracts, including the transfer of open hedging positions as effective hedges to manage price changes for natural gas assets in kind involved in regulated heat energy sales and the valuation of open forward transactions on the reporting date. The majority of the Group's annual heat sales agreements are concluded at a fixed and regulated price level, the effect of which, however, cannot be included in other comprehensive income in accordance with the IFRS rules due to the impossibility of predicting the sales volume. The management estimates that fluctuations in the price of assets in kind required for regulated heat energy sales are eliminated through hedges by the Group under normal market conditions.

The business mechanism of hedges applied by the Group is as follows:

- The Group adapts its gas purchases to its regulated heat energy sales pricing system and concluded forward contracts to manage **foreign exchange rate volatilities**.
- The Group entered into interest rate swaps on some of its outstanding project loans in line with its risk management policy. **With interest rate swaps**, the Group aims to manage the interest rate risk on project loans.
- The Group presents the tax effect of the forward contracts shown in the comprehensive income by applying a corporate tax effect of 9%.
- Accounting principles are presented in Section 1.7.6 Uncertainty from estimates and disclosures on fair value measurement.

## 1.3 Executive summary on the performance of the segments

In relation to segment information, we present the detailed description, analysis and comparison of the segments in question. This is a segment-by-segment presentation of the main resources and risks for the business, related changes and uncertainties, as well as quantitative and qualitative information and indicators regarding performance measurement within the segments.

ALTEO GROUP MANAGEMENT STATEMENT – FINANCIAL STATEMENT BY ACTIVITIES								
12.31.2022  data in HUF million	Heat and electricity production and management	Renewables- based energy production	Energy services	Retail energy trade	Other segments	Administrative costs	to consolidation	Total
Revenue	80 897	5 163	5 088	24 939	-	-	(13 059)	103 027
Capitalized value of own production	141	-	218	-	-	-	-	359
Material expenses	(56 631)	(967)	(2 675)	(22 202)	(323)	(709)	13 059	(70 449)
Personnel expenses	(1 436)	(219)	(2 116)	(168)	(717)	(1 296)	-	(5 952)
Other revenues and Other expenses	(6 447)	(243)	(93)	33	(8)	(7)		(6 765)
EBITDA*	16 525	3 734	421	2 601	(1 048)	(2 012)		20 221

ALTEO GROUP MANAGEMENT STATEMENT – FINANCIAL STATEMENT BY ACTIVITIES								
12.31.2021  data in HUF million	Heat and electricity production and management	Renewables- based energy production	Energy services	Retail energy trade	Other segments	Administrative costs	Items eliminated due to consolidation	Total
Revenue	24 285	5 007	3 305	16 370	5	(5)	(4 717)	44 249
Capitalized value of own production	85	-	135	-	-	23	-	243
Material expenses	(12 802)	(664)	(1 379)	(14 690)	(261)	(545)	4 717	(25 625)
Personnel expenses	(880)	(188)	(1 413)	(114)	(699)	(899)	-	(4 192)
Other revenues and Other expenses	(1 646)	(38)	48	(154)	(1)	(5)		(1 796)
EBITDA*	9 042	4 117	696	1 412	(955)	(1 431)		12 880

<sup>\*</sup> For the definition of EBITDA, see Section 1.1 Executive summary of key operating results. The profit or loss obtained by distributing administrative costs among the segments is the profit category called EBITDA II, described in the following sections.

## **Change in segment names**

The change is necessary mainly due to wind farms (26.5 MW) and hydropower plants (1 MW) previously presented under the segment "Electricity production (within the subsidized system)", which by the end of H1 2022 reached the maximum output allocated within the subsidized system or the end of their subsidy period under KÁT. Under previous practice, these producers would be presented under the "Heat and electricity production (market rate, non-subsidized)" segment. However, in light of the size of the power plants so excluded and the increased electricity prices, their profit generating capacity would significantly distort the comparability of the capacity of the various segments to generate profit, while the nature of the activity itself does not change significantly. Therefore, the names and scope of the two segments mentioned above change as follows:

"Renewables-based energy production": The profit/loss of ALTEO-owned power plants generating energy from renewable energy sources (solar, wind, hydropower, landfill gas)

"Heat and electricity production and management": The profit/loss of ALTEO-owned power plants producing fossil-based energy, energy storage facilities, power plants producing heat from electricity, as well as complex, ancillary and scheduling services provided.

## 1.3.1 Heat and Electricity Production and Management segment

This segment includes the heat and electricity cogeneration, the Virtual Power Plant, as well as the Renewable Production Management (RPM) business. The Virtual Power Plant is responsible for planning and managing the electricity generation by cogeneration equipment in heating power plants, the energy storage facilities, and production by external partners connected to the Virtual Power Plant. The Virtual Power Plant also grants access to the Ancillary Services market through the integration of the units managed. The profit that can be realized on the electricity production portfolio with the electricity production integrated through the Virtual Power Plant, with the related electricity management functions, and with the production and sale of structured electricity products, greatly exceeds the levels that can be achieved by implementing conventional production strategies.

Heat and electricity production and management							
	12.31.2022	12.31.2021	Change HUF million	Change %			
data in HUF million	audited	audited	over previous year	over previous year			
Revenue	80 897	24 285	56 613	233%			
Capitalized own production	141	85	57	67%			
Material expenses	(56 631)	(12 802)	(43 829)	342%			
Personnel expenses	(1 436)	(880)	(556)	63%			
Other revenues and Other expenses	(6 447)	(1 646)	(4 801)	292%			
EBITDA*	16 525	9 042	7 483	83%			
Allocated administrative expenses	(796)	(474)	(322)	68%			
EBITDA II*	15 729	8 568	7 161	84%			

<sup>&#</sup>x27;\* For the definition of EBITDA, see Section 1.1 Executive summary of key operating results.

The **revenue** of the segment was **233%** up compared to the base period.

The rapid revenue growth in the current year was predominantly caused by a sharp rise in electricity prices, increasing capacity and regulatory prices, a significant surge in heat feed-in tariffs, and dynamic growth in revenues associated with the RPM business, which had been limited in the base period.

ALTEO **launched** a smart, comprehensive **scheduling service** involving moderate risk for partners, which offers a solution to the challenges faced by renewable energy producers. The market provided positive feedback for the business model underlying the new business line. Since its launch in 2020, the **Renewable Production Management** (RPM) business **has become the market leader** in terms of installed capacities of managed solar power plants by the end of 2022 and, as a result, the revenues and profits it realizes **increasingly contribute to the performance** of the segment.

In Q4 2021, the Group's **second electricity storage facility** was put into operation in **Kazincbarcika**, boosting ALTEO's electricity storage capacity to 11MW/9MWh.

In December 2022, the Group's first **electric boiler** was put into operation in Sopron, basically utilizing the seasonal excess energy from renewable electricity production.

**Material expenses** in the segment include three major items: purchased gas, electricity purchased from third parties, and the operating costs of the division responsible for the operation and maintenance of the power plant portfolio.

The sharp deterioration in the balance of other revenues and expenses was caused by an increase in CO<sub>2</sub> quota expenses and the windfall tax introduced for 2022 and 2023, amounting to HUF 2 billion in total in 2022.

In the current period, the segment sold heat energy not only to district heating suppliers but also to industrial customers, including Heineken Hungária. With respect to these contracts, ALTEO continued to provide a stable and predictable performance.

The segment's EBITDA II for 2022 was HUF 15.7 billion, a 84% increase over the previous period, primarily attributable to the following factors:

- The significant rise in electricity market prices was coupled with an increase in spark spreads
  (specific coverage available from electricity generation with gas engines), as a result of which the
  profit from schedule-based electricity generation significantly exceeded the profit of the base period.
- In 2022, the Virtual Power Plant realized higher margins on the balancing reserve capacity market relative to the prior period, under volatile market conditions.
- As a result of significant growth in 2022, the Renewable Production Management (RPM) business
  became the market leader in terms installed capacities of solar power plants, and as a result it
  increasingly contributed to the profit realized by the segment.
- The sales revenue of the FCR (formerly called primary) regulatory capacity generated by the electricity storage architecture increased by 320%, which was primarily due to the second energy storage unit put into operation in Kazincbarcika in Q4 2021.
- The achieved result arises from the aggregate effect of several external and internal factors. The extreme market prices (for both electricity and gas) had a positive effect on profitability in the current period. The availability of major industry producers, the increasing ratio of weather-dependent capacities and, simultaneously, the higher volatility of the demand-supply side of the electricity market continue to lead to the appreciation of flexible electricity production capacities.
- The intensive capacity expansion projects of the previous period as well as the improvement of the Virtual Power Plant and the expansion of the RPM business received positive feedback from the market.

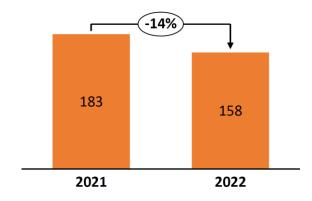
- The losses incurred on the heat production and sales activities subject to price regulation have become marginal as compared to dominant operations.
- Windfall tax: HUF 2 billion for 2022, decreasing profits.

## Presentation of the markets of the heat and electricity segment

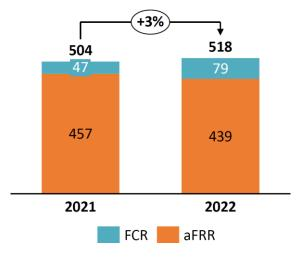
## The quantitative impact of the sale of structured electricity products on the segment's profit

The 14% reduction in electricity production with our own gas engines is mainly caused by reduced production levels outside the heating season. With extremely high gas prices, production equipment with limited thermal coverage is less competitive in the market.

Another reason for the reduced rate of production is technical in nature: a number of extensive maintenance operations performed on gas engines in the current year resulted in their lower availability compared to the previous period.



Electricity produced by our own gas engines and sold by the Virtual Power Plant (GWh) in 2021 and 2022



Electricity production capacities sold by the Virtual Power

The balancing reserve capacity sold by the Virtual Power Plant saw a slight increase in terms of quantity and a significant gain in terms of unit price, which had a fundamental effect on the profit growth of the segment.

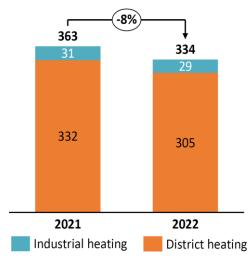
## Impact of heat energy production (district and industrial heating) and sale on the segment's profit

The economic performance of the Heat Energy Production subsegment under review closed at a level comparable to that of the previous period.

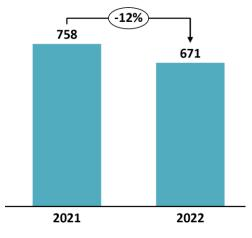
The volume of heat energy sold by the segment decreased by 8% during the period, essentially due to weather conditions. The 348% increase in revenues generated from heat sales is fundamentally attributable to the feed-in tariffs set by the authorities for Q4 2022 that were, on average, ten times higher than average tariffs in the previous period. As a result of the hedging policy applied by the Group, the costs to cover the estimated resource needs for retail heat sales to final consumers are fixed, ensuring low volatility for hedging in this the subsegment.

## Changes in the amount of natural gas used for electricity and heat energy production

The amount of natural gas used by the segment decreased by 12%, in parallel with the reduction of both heat and electricity production.



Amount of heat sold by the segment (GWh) in 2021 and 2022



Amount of natural gas used by the segment  $(GWh_{GCV})$  in 2021 and 2022

## 1.3.2 Renewables-Based Energy Production segment

Electricity production recognized in this segment comprises the profit or loss of all of ALTEO's power plants generating electricity from renewable sources (solar, wind, hydro, landfill gas), with a part of their production still falling under the KÁT subsidy system, a part under the METÁR system and another part within the balancing group managed by the ALTEO Virtual Power Plant.

Renewables-based energy production								
	12.31.2022	12.31.2021	Change HUF million	Change %				
data in HUF million	audited	audited	over previous year	over previous year				
Revenue	5 163	5 007	156	3%				
Capitalized own production	-	-	-	n.a.				
Material expenses	(967)	(664)	(303)	46%				
Personnel expenses	(219)	(188)	(31)	17%				
Other revenues and Other expenses	(243)	(38)	(205)	538%				
EBITDA*	3 734	4 117	(383)	(9%)				
Allocated administrative expenses	(205)	(93)	(112)	121%				
EBITDA II*	3 529	4 024	(495)	(12%)				

<sup>\*</sup> For a definition of EBITDA, see Section 1.1 Executive summary of key operating results.

In June 2022, the name (Subsidized) and definition of the segment changed.

The formerly 'Subsidized' segment definition no longer applies to power plants after the expiry of the KÁT system. In June 2022, it became necessary to change the name of the segment to 'Renewables-Based Energy Production' to present the profit or loss of this segment irrespective of how revenue is generated (METÁR, KÁT, free market), and it is a homogenous group based solely on the renewable nature of energy production.

Revenue from the Group's **electricity production plants selling electricity in the Renewables segment** rose by HUF 156 million, largely due to the changes in feed-in tariffs. In an effort to minimize risks, production by ALTEO's power plants previously producing within the subsidized system, mainly wind turbines, was hedged for 2022 so the impact of the price increase in energy markets was less significant.

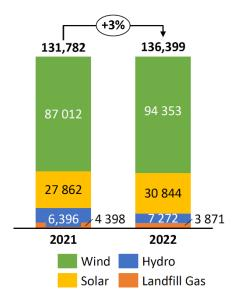
Of the HUF 303 million increase in material expenses, HUF 175 million is the result of a rise in scheduling and balancing energy costs, which is the combined effect of increased difficulties in scheduling due to changeable weather and the rise in both regulation surcharge fees and balancing energy fees simultaneously with energy market prices.

The increase in other expenses is mainly due to the price supplement effect specific to the METÁR system. The key difference between the KÁT and the METÁR systems is that, while fixed electricity feed-in tariffs are set for producers by MAVIR as Buyer under the KÁT selling system, power plants

selling under the METÁR system sell the electricity they produce to any buyer on the free market at free-market prices. Under METÁR system, after free-market sales, MAVIR makes price adjustments with a view to the difference between the contractual METÁR price and the price considered as market price as laid down by law in order to pay the corresponding amount to or collect such amount from producers (collectively: "price supplement"). From September 2021, market prices were higher than the contractual METÁR price for the Gibárt power plant; therefore, the Gibárt production unit recognized the cash flow to MAVIR as price supplement.

A major change was introduced in the legal environment for the segment by Government Decree No. 197/2022 (VI.4.) on windfall taxes. Power plants producing in the segment are not within the scope of the Decree.

The composition of the portfolio is essentially identical to that of the previous year, and with virtually same capacity, the amount of electricity sold nearly equals that of last year.



Quantities sold and their breakdown for 2021 and 2022 (MWh)

Three 2MW wind turbines were added to the Wind Turbine portfolio in the segment in the second half of the year, although this was only a transfer between segments instead of new acquisition. Technical malfunction only affected production at the tower in Törökszentmiklós, impacting both seasons; the malfunction was fixed in Q1 2022, and production has been running smoothly ever since.

For solar power plants, production capacity was the same as last year; however, as warranty issues with the inverter of the solar power plant in Balatonberény affected 2021 as well, but were fixed in Q4 2021, the solar park was restored to full capacity by 2022, achieving a 20% (+1.6MW) increase in production.

Hydropower plants experienced a decline in production due to extreme drought.

## 1.3.3 Energy Services segment

The Energy Services segment includes power plant operation and construction services for third parties, maintenance services as well as waste management and e-mobility services. The Group also offers its customers engineering, project development and project management services, as well as main contractor construction services related to energy investments and developments, under

individual orders and contracts. Furthermore, it contributes to expanding the production capacity of other ALTEO segments offering project management support.

The greatest volume of services provided by the business line is used by major players in the Hungarian industry (e.g. MOL Petrolkémia, BorsodChem, Budapest Power Plant, FŐTÁV, Heineken, Uniper, etc.), for whom the reliable and stable operation of energy infrastructure is critical. The services provided to them are typically implemented in the framework of construction and/or long-term operation and maintenance contracts with high added value.

Energy services				
	12.31.2022	12.31.2021	Change HUF million	Change %
data in HUF million	audited	audited	over previous year	over previous year
Revenue	5 088	3 305	1 782	54%
Capitalized own production	218	135	82	61%
Material expenses	(2 675)	(1 379)	(1 296)	94%
Personnel expenses	(2 116)	(1 413)	(703)	50%
Other revenues and Other expenses	(93)	48	(141)	(295%)
EBITDA*	421	696	(275)	(40%)
Allocated administrative expenses	(869)	(731)	(138)	19%
EBITDA II*	(448)	(35)	(413)	1 181%

<sup>\*</sup> For a definition of EBITDA, see Section 1.1 Executive summary of key operating results.

In 2022, the segment realized a negative EBITDA II of HUF 448 million. The reason for this, in part, is the reorganization, and a shift in the priorities of, the Business and Project Development division and, in part, the one-off and integration costs of acquisition in the Waste Management business.

Operation and maintenance performed for third parties was at nearly the same level this year as in 2021. This is primarily due to ALTEO being awarded a contract for the operation of Borsodchem's new gas turbine power plant in 2022 involving higher one-off initial costs this year. With this new contract and the renewal of the contract for the operation of the previous power plant unit until 2037, ALTEO is now responsible for the operation of Borsodchem's energy supply system, ensuring ALTEO's enhanced capacity to generate revenue.

In 2022, the activities of the **Business and Project Development division** were focused on internal construction projects, while considerable revenue from a single third-party project contributed to profits in 2021. As a result of the research and development project with state funding, ALTEO received a direct government grant of approx. HUF 100 million. ALTEO's production capacity was boosted by the gas engine reconstruction projects supporting the Energy Production division. In addition, bearing in mind the changed economic situation, a Business Development Group was set up within the division to perform the sales activities required for securing external projects that underpin the results of the coming periods.

Therefore, the division closed a less profitable year in 2022 due to lower revenue and higher operating costs. At the same time, it has improved prospects for profitability as a result of research & development, and business development activities.

Relying on years of professional expertise and experience, in 2022, the **Maintenance business** almost doubled its revenue from maintenance and repair carried out for third party partners year-on-year, while external and personnel costs decreased. Consequently, the business recorded a considerably higher profit during this year. The business has reached an important benchmark by successfully completing its first foreign project, the maintenance of a gas power plant for Uniper in Slovakia.

Lower profitability in **the Waste Management business** compared to 2021 was primarily due to the significant, albeit one-off, integration costs related to the acquisition of FE-GROUP INVEST Zrt. The company active in the treatment and recycling of inorganic waste will increase ALTEO Group's bottom line from 2023 on. Profits from organic waste management have seen a significant boost by the agreements signed in 2021, which resulted in an increase in the volume of packaged waste. Our multinational customers are increasingly pressing for green solutions. The liquid waste market is driven by the raw material demand of biogas power plants leaving the KÁT system.

Compared to the previous period, in 2022 the **e-mobility business** generated a considerably substantially higher revenue in B2B sales (supplying EV chargers to condominiums, hotels and other institutional buildings), that is, it has successfully entered this market segment. At the same time, due to high external costs typical for this market, the business performed only slightly better than in 2021. In addition, we are preparing for strategic cooperation with companies and retail chains that have a large population outreach, ultimately allowing ALTEO to increase the number of its EV chargers with a view to improve its position in the public charger market.

## 1.3.4 Energy retail segment

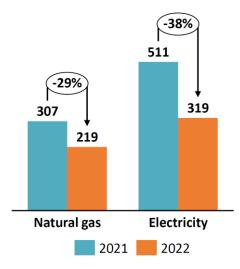
The Group's energy trading activity involves selling electricity and natural gas on the free market. The Group does not pursue any sales activities under universal service.

Retail energy trade				
	12.31.2022	12.31.2021	Change HUF million	Change %
data in HUF million	audited	audited	over previous year	over previous year
Revenue	24 939	16 370	8 569	52%
Capitalized own production	-	-	-	n.a.
Material expenses	(22 202)	(14 690)	(7 512)	51%
Personnel expenses	(168)	(114)	(55)	48%
Other revenues and Other expenses	33	(154)	187	(121%)
EBITDA*	2 601	1 412	1 189	84%
Allocated administrative expenses	(142)	(133)	(9)	6%
EBITDA II*	2 459	1 278	1 181	92%

<sup>\*</sup> For a definition of EBITDA, see Section 1.1 Executive summary of key operating results.

The segment-based distribution of the value presented in the tables as administrative cost is represented by EBITDA II. See the subsections of 1.3.

As a consequence of the price explosion in the world market, the income and expense figures for the segment increased significantly compared to the previous year. Due to the repositioning of the segment, this does not entail an increase in the size of the portfolio. The world market conditions have changed, and so a portfolio of the electricity segment has been optimized, which led to a significant reduction in volume, but also to a higher electricity revenue and margin level.



Changes in the volume of natural gas and electricity sold in 2021 and 2022 (GWh)

The profitability of the segment was further enhanced by the fact that ALTEO has been able to react to extreme volatility more rapidly than its major competitors, due to its dynamic and flexible operating methods. A further increase in the profit is caused by the fact that the electricity booked but not used by customers could be sold at high SPOT and balancing prices. The **volume of natural gas sold** decreased from 307GWh to 219GWh (-29%), mainly due to the mandatory savings required from most consumers by the government. The average sales price increased sharply (55%), which is attributable, on the one hand, to lower competition on the supply side and, on the other hand, high world market prices.

The **volume of electricity sold** decreased from 511GWh to 319GWh **(-38%)** as a result of a portfolio clean-up implemented to reduce risks. In line with the market and seasonal trends, the average sales price grew by 165%.

The segment's revenue in 2022 increased by HUF 8.57 billion compared to 2021. Within the segment, there was a significant increase in sales revenue from both natural gas and electricity as a consequence of world market conditions. The electricity trading business accounts for a large portion of this revenue growth (HUF 8.17 billion), while the revenue generated by gas trade increased by a mere HUF 0.39 billion.

Material-type items are dominant in the expenses of the Energy Retail segment. Natural gas and electricity procured and resold is presented under material expenses.

The segment's **EBITDA** was up by a total of **HUF 1.18** billion compared to 2021.

## 1.3.5 Other segments

The Other segment presents activities that cannot be directly attributed to any of the business lines, in part or in whole. These include activities relating to administration, presence on the capital markets or those necessary for leveraging future growth potential.

Other segments				
	12.31.2022	12.31.2021	Change HUF million	Change %
data in HUF million	audited	audited	over previous year	over previous year
Revenue	0	5	(5)	(93%)
Capitalized own production	-	-	-	n.a.
Material expenses	(323)	(261)	(62)	24%
Personnel expenses	(717)	(699)	(18)	3%
Other revenues and Other expenses	(8)	(1)	(8)	1 350%
EBITDA*	(1 048)	(955)	(93)	10%

<sup>\*</sup> For a definition of EBITDA, see Section 1.1 Executive summary of key operating results.

The profit or loss of the Group's Other segment is determined by the human resource related and other material costs necessary to perform the above functions. Higher administrative costs are primarily attributable to the increase in material expenses brought on by growing consultancy and legal costs, and a increased vehicle tax being factored into vehicle rental fees (from July 1, 2022). The increase in personnel expenses is the result of an overall pay raise and an increase in staff numbers as well as the launch of the 2024-2025 ESOP, mitigated by a decrease in employer contributions from 17% in 2021 to 13% in 2022.

Within other expenditures, the increase relative to the comparative period was primarily attributable to the support provided to UNICEF in the context of the war in Ukraine, and by the general cost increase corresponding to the Group's growth.

## 1.4 Executive summary on the consolidated statement of financial position

The Group's closing statement of financial position total was HUF 100,020 million as at December 31, 2022. The balance sheet total was HUF 60,761 million as at December 31, 2021. The balance sheet total increased by 65%.

Statement of financial position - Assets (Negative values are denoted by parentheses.)	Note	Year ending on 12/31/2022 HUF thousand	Year ending on 12/31/2021 HUF thousand	change %	diff. Value	diff./ ratio to statement of financial position total
Non-current assets		34 941 457	31 370 772	11%	3 570 685	9%
Property, plant and equipment	9.	27 843 737	25 738 088	8%	2 105 649	5%
Other intangible assets	9.	2 417 675	2 516 820	(4%)	(99 145)	(0%
Operation contract assets	9.	925 860	1 052 216	(12%)	(126 356)	(0%
Rights of use	9.	2 016 580	1 766 502	14%	250 078	19
Goodwill	9.	735 913	-	0%	735 913	29
Deferred tax assets	8.	31 990	71 395	(55%)	(39 405)	(0%
Long-term deposits or loans given	11.	969 602	225 651	330%	743 951	29
Long-term participation in associate	12.	100	100	0%	-	09
Current assets and		65 078 937	29 389 976	121%	35 688 961	91%
assets held for sale						
Inventories	13.	1 779 133	1 076 779	65%	702 354	29
Trade receivables	14.	24 562 537	4 425 345	455%	20 137 192	519
Emission allowances	15.	1 521 340	2 395 525	(36%)	(874 185)	(2%
Other financial assets	16.	8 500 254	8 627 136	(1%)	(126 882)	(0%)
Other receivables and accruals	17.	12 057 221	9 155 718	32%	2 901 503	79
Income tax receivables	7.	193 124	30 220	539%	162 904	09
Cash and cash equivalents	18.	16 465 328	3 679 253	348%	12 786 075	33%
TOTAL ASSETS		100 020 394	60 760 748	65%	39 259 646	100%
Statement of financial position - Liabilities (Negative values are denoted by parentheses.)	Note	Year ending on 12/31/2022 HUF thousand	Year ending on 12/31/2021 HUF thousand	change %	diff. Value	diff./ ratio to statement of financial
Equity		26 697 962	10 000 319	40%	7 679 544	position total
Equity		26 687 862	19 009 318	40%	7 678 544	20%
<b>Equity attributable to the shareholders of the Parent Company Issued capital</b>	20.1	<b>26 602 913</b> 249 066	<b>18 999 287</b> 242 235	<b>40%</b> 0,02819989	<b>7 603 626</b> 6 831	<b>19%</b> 0%
Share premium reserves	20.2	6 573 148	5 375 369	22%	1 197 779	39
Reserve for share-based payments	20.3	(1 459 544)	(206 875)	606%	(1 252 669)	(3%
Hedge reserve	20.4	2 069 245	5 306 431	(61%)	(3 237 186)	(8%
Retained earnings	20.5	19 170 998	8 282 127	131%	10 888 871	289
Non-controlling interest	20.6	84 949	10 031	747%	74 918	09
Long-term liabilities		26 716 632	24 490 928	9%	2 225 704	6%
Debts on the issue of bonds	21.	12 658 274	12 658 274	0%	-	09
Long-term loans and borrowings	22.	6 670 051	6 583 098	1%	86 953	09
Finance lease liabilities	23.	1 848 597	1 687 704	10%	160 893	09
Deferred tax liabilities	8.	2 248 154	1 487 761	51%	760 393	29
Provisions	24.	1 247 765	944 136	32%	303 629	19
Deferred income Other long-term liabilities	25. 26.	805 775 1 238 016	593 865 536 090	36% 131%	211 910 701 926	19 29
Short-term liabilities		46 615 900	17 260 502	170%	29 355 398	75%
Short-term bond payables	21.	-	2 312 138	N/A	(2 312 138)	(6%
Short-term loans and borrowings	22.	7 185 732	419 778	1 612%	6 765 954	179
Short-term finance lease liabilities	23.	391 600	237 744	65%	153 856	09
Advances received	27.	1 499 254	8 989	16 579%	1 490 265	49
Trade payables	28.	11 282 617	4 546 498	148%	6 736 119	179
Other financial liabilities	29.	324 160	-	N/A	324 160	19
Other short-term liabilities and accruals	30.	24 885 619	9 328 196	167%	15 557 423	409
Income tax liabilities	7.	1 046 918	407 159	157%	639 759	29

**Note references** in the table refer to sections in **Chapters IV and V** of the ALTEO Group's 2022 IFRS statements.

## Analysis of major components in the statement of financial position and their changes

## Non-current assets:

The value of non-current assets increased by HUF 3.6 billion in the current period, primarily as a result of the acquisitions of FE-Group Invest Zrt. and Edelyn Solar Kft. In addition, there was an increase of HUF 0.7 billion in long-term deposits or loans attributable to the still prevailing volatile environment and market situation.

## **Current assets:**

Current assets of HUF 65.1 billion represent a **HUF 36 billion (121%) increase** compared to the 2021 closing value, resulting from significant changes in the following items:

Cash increased by HUF 12.8 billion compared to the closing assets of the previous period, representing a 348% growth. The closing cash position for the current year reflects the impact of the HUF 6 billion parent company loan disbursed at the end of the year and the temporary timing difference between customer and supplier payments. Changes in cash balance are presented on an item-by-item basis in the consolidated Statement of Cash Flows, see Section 1.5.

The substantial amount of cash assets reflects the year-end situation on that specific date. It is warranted by significant intra-month fluctuations due to inflated energy market prices and a heightened margining risk.

**Trade receivables, and other receivables and accruals** show a **HUF 23 billion increase** compared to the base period, representing a 159% growth, owing primarily to the aforementioned rise in energy prices, especially heat prices.

The HUF 0.9 billion portfolio of **Emission allowances** represents a 36% decline as a result of the quantity required to comply with the annual return obligation of the CO<sub>2</sub> quota being purchased later than in the previous year (after the reporting date), offset by a HUF 100 million increase in the EEOS quota.

Other financial assets from the valuation of forward transactions stood at HUF 8.5 billion, a HUF 127 million 1% decrease compared to the closing assets of the base year. The change in the balance is attributable to the differences between the revaluation of hedging derivative transactions outstanding on the reporting dates, the change in the composition of positions on the reporting date and changes in other payment accounts kept separately. The impact of hedges is presented in the section on comprehensive income, see Section 1.2.

### **Equity components:**

The **equity** of the Group **showed** a **HUF 7.7 billion increase in 2022**. The growth of equity resulted from the profit of 2022 and the effects of hedging transactions. For more information, see Section 1.6 of the Equity table.

## Long-term liabilities:

The Group's long-term liabilities rose by HUF 2.2 billion, i.e. by 9%.

**Deferred tax liabilities increased by HUF 760 million** as a result of the mechanism introduced to offset the income tax effect of different depreciation rates and other items of taxation and accounting between years.

Under **other long-term liabilities**, a change in liabilities was recognized at HUF 702 million, representing an increase which includes the employee share ownership program newly launched this year.

Long-term **finance lease liabilities** rose by HUF 161 million to HUF 1,849 million. The liabilities relating to rights of use as regulated in IFRS 16 are presented in this line. The obligations relating to the right of lease of the land belonging to the wind turbines of the Bőny and Bábolna wind farms, as well as the new obligations arising from the renewal of the right of use of the land belonging to the Zugló and Kazincbarcika heat power plants, and the right of use of the hall in Polgár, and liabilities relating to the rights of use of other leased property, office space and vehicles.

### **Short-term liabilities:**

**Short-term liabilities increased by** a total of **HUF 29.3 billion, i.e. by 170%,** compared to the 2021 closing value, driven by significant changes in the following items:

- Short-term loans and borrowings increased by HUF 6.8 billion compared to the closing stock of the previous period. The closing portfolio for the current year includes the HUF 6 billion parent company loan disbursed at the end of the year, which is also included in the cash balances.
- Trade payables, and other short-term liabilities and accruals show a HUF 22.3 billion increase compared to the base period, representing a 161% growth, owing primarily to the aforementioned rise in energy prices and the impact of the temporary delay in trade payables.

# 1.5 Consolidated statement of cash-flows for the 12-month-period ending on December 31, 2022

The Group closed 2022 with a **cash increase of HUF 12.6 billion.** The Group's business operations generated an increment of **HUF 16.7 billion**, while **HUF 4.3 billion** was spent on investment **projects.** The Group presents the cash-flow changes arising from changes in the statement of financial position (indirect cash-flow).

Cash flow		12/31/2022	12/31/2021
(Negative values are denoted by parentheses)	Note	HUF thousand	HUF thousand
Profit or loss before taxes		15 756 735	7 072 268
(Interest income) and interest expenses, net	6.	1 047 392	971 977
Depreciation	9.	3 527 162	3 936 669
Recognition of impairment in profit or loss	4.	354 801	132 601
Scrapping of production and other machinery	4.	2 298	12 612
Provisions recognized (released)	24.	265 959	93 643
Provisions for asset retirement obligations recognized and (released) - IAS 16	24.	(229 103)	(54 180)
Deferred income increase (decrease)	25.	211 910	157 001
Effect of other comprehensive income	20.4	(3 739 230)	4 682 760
Share-based payment cost	20.3	830 840	261 275
Changes in deferred taxes	7.	1 107 592	197 356
Effect of income taxes on profit or loss	7.	(2 913 444)	(1 214 818)
Net cash-flow of business activity without change in current assets		16 222 912	16 249 164
Change in inventories	13.	(552 051)	(634 157)
Changes in emission allowances	15. 15.	874 185	(1 552 037)
Change in trade receivables, other receivables, accrued income and deferred charges	13. 14.	(22 793 522)	(6 597 459)
Change in other financial assets	16.	126 882	(6 831 154)
Change in trade payables, other liabilities, accrued expenses and deferred income	28.	21 380 533	6 784 178
Advances received (final settlement -)	20. 27.	1 490 265	(37 511)
Cash flow from business activities (use of funds)	27.	16 749 204	7 381 024
Interests received on deposits and investments	6.	533 791	41 355
Purchase of production and other machinery, and intangible assets	9.	(3 598 491)	(3 534 766)
Investment in acquiring businesses (net of cash)	32.	(505 930)	(3 334 700)
Revenue from the sale of production and other machinery, and intangible assets	9.	3 268	8 870
Change in lease assets	10.	3 200	128 949
Long-term loans or deposits given - lending	11.	(744 309)	(131 395)
Long-term loans or deposits given - repayment	11.	(744 303)	(131 333)
Cash flow of investment activities (cash outflow)		(4 311 671)	(3 486 987)
Interest paid on bonds and loans	21., 6.	(895 240)	(770 035)
Assumption and prepayment of long-term loans and borrowings, financial liabilities,	21., 0.	(033 240)	(770 033)
lease liabilities	22.	5 639 348	(2 361 869)
Bonds repaid	21.	(2 343 630)	-
Capital increase, purchase of own shares	20.1	1 133 865	_
Changes in ESOP cash and cash equivalents and other transactions with owners	20.3	(1 434 680)	(93 382)
Dividend payment	20.5	(1 933 001)	(455 275)
Cash flow from financing activities		166 662	(3 680 561)
Changes in cash and cash equivalents		12 604 195	213 476
Opening cash and cash equivalents	18.	3 679 253	3 455 045
Cash exchange gains/losses		181 880	10 732
Closing cash and cash equivalents	18.	16 465 328	3 679 253

**Note references** in the table refer to sections in **Chapters IV and V** of the ALTEO Group's 2022 IFRS statements.

# 1.6 Consolidated statement of changes in equity for the 12-month-period ending on December 31, 2022

In contrast with other tables in the report, this table is **shown in HUF thousands**, in consideration of the presentability of the low-amount items in the capital structure.

Issued capital	premium reserves	Share-based pareserve		Hedge reserve	Retained earnings	Equity attributable to the shareholders of the Parent Company	Non- controlling interest	Total equity
20.1	20.2	20.3		20.4	20.5		20.6	
232 972	4 962 084	62 819	-	399 801	2 882 216	8 539 892	7 765	8 547 657
48	4 252					4 300		4 300
(3 118)	(290 601)					(293 719)		(293 719)
					(455 275)	(455 275)		(455 275)
7 221	267 160					274 381		274 381
	62 819	(62 819)				-		-
5 112	(5 112)	-				-		-
	(100 000)					(100 000)		(100 000)
	575 020	(575 020)				-		-
	6 618					6 618		6 618
		261 274				261 274		261 274
	(106 871)	106 871				-		-
					2	2		2
				4 906 630	5 855 184	10 761 814	2 266	10 764 080
242 235	5 375 369	(206 875)	-	5 306 431	8 282 127	18 999 287	10 031	19 009 318
16	2 645					2 661		2 661
6 815	1 129 927					1 136 742		1 136 742
					(1 996 146)	(1 996 146)		(1 996 146)
		(300 000)				(300 000)		(300 000)
			(1 136 742)			(1 136 742)		(1 136 742)
	2 063				(2 874)	(811)		(811)
	63 145					63 145		63 145
		184 073				184 073		184 073
						-	119 520	119 520
	(1)				(2)	(3)	-	(3)
				(3 237 186)	12 887 893	9 650 707	(44 602)	9 606 105
249 066	6 573 148	(322 802)	(1 136 742)	2 069 245	19 170 998	26 602 913	84 949	26 687 862
	232 972 48 (3 118) 7 221 5 112 242 235 16 6 815	20.1 20.2 232 972 4 962 084 48 4 252 (3 118) (290 601)  7 221 267 160 62 819 5 112 (5 112) (100 000) 575 020 6 618 (106 871)  242 235 5 375 369 16 2 645 6 815 1 129 927  2 063 6 3 145	20.1 20.2 20.3  232 972 4 962 084 62 819  48 4 252 (3 118) (290 601)  7 221 267 160 62 819 (62 819) 5 112 (5 112) - (100 000) 575 020 (575 020) 6 618 261 274 (106 871) 106 871  242 235 5 375 369 (206 875) 16 2 645 6 815 1129 927  (300 000)  2 063 6 3 145 184 073	20.1 20.2 20.3  232 972 4 962 084 62 819 -  48 4 252 (3 118) (290 601)  7 221 267 160 62 819 (62 819) 5 112 (5 112) - (100 000) 575 020 (575 020) 6618 261 274 (106 871) 106 871  242 235 5 375 369 (206 875) - 16 2 645 6 815 1 129 927  (300 000) (1 136 742) 2 063 63 145	1.   1.   20.2   20.3   20.4   232 972   4 962 084   62 819   - 399 801   48   4 252   (3 118)   (290 601)	1.   11.   20.2   20.3   20.4   20.5	1.   1.   1.   20.2   20.3   20.4   20.5   232972   4 962 084   62 819   - 399 801   2 882 216   8 539 892   48   4 252   (293 719)   (293 719)   (295 775)   (255 775)   (2	20.1   20.2   20.3   20.4   20.5   20.6

Note references in the table refer to sections in Chapters IV and V of the ALTEO Group's 2022 IFRS statements.

# Statement of changes in equity in the period between 01/01/2022 - 12/31/2022

Implementation of the employee share award program: In the context of ALTEO's employee program in 2021, the awardees of the program received share benefits. Under the Company's employee share award program, the Company distributed 1,267 ALTEO ordinary shares in January 2022 to employees who were eligible under the Company's recognition plan.

<u>Capital increase through private placement:</u> The ordinary share capital increased by a total of HUF 1.137 billion through the issue of 545,200 shares.

## **Dividend payment**

Based on ALTEO's 2021 annual report, the General Meeting approved dividend payment in its resolution of April 19, 2022. In H1 2022 dividends of HUF 2,015 million were distributed. The Board of Directors resolved to **pay dividends** from the available retained earnings supplemented with the profit after taxation of the Company in the previous fiscal year calculated in accordance with Section 39(3a) of Act C of 2000 on Accounting, and the subsidiary dividends established for 2021, which corresponds to **HUF 103 gross** per share (excluding treasury shares owned by the Company). Furthermore, the General Meeting authorized the Board of Directors to adopt the resolutions specified in Section 18 of the Articles of Association, and any other decisions necessary in relation to the payment of dividends with due regard to effective laws.

# Capital movements related to the Employee Share Ownership Program (ESOP):

Pursuant to the provisions of IFRS 2, the Issuer presents the asset items of the ALTEO ESOP Organization in its consolidated statements. The Issuer manages the following ESOP programs:

ESOP Program II (2020) (Share-based payments reserve I)

Remuneration Policy of the ALTEO ESOP Organization for 2024 (Share-based payments reserve II)

Remuneration Policy of the ALTEO ESOP Organization for 2025 (Share-based payments reserve II)

Cash transferred to ESOP: Under the 2024 and 2025 Remuneration Policies of the Employee Share Ownership Program Organization, ALTEO transferred HUF 1.435 billion in cash to the ESOP Organization as collateral for the shares to be issued.

The Remuneration Policies for 2022–2024 and 2022–2025 are accounted for in profit or loss in accordance with IFRS 2, as fair value liabilities recognized as pro rated personnel expenses.

Until the Liabilities are settled, the Company provides coverage for these outstanding and future liabilities by realigning the Reserves. The HUF 1.435 billion capital component stated in the accounts is intended to cover the benefits of the remunerated employees. Once the benefits are transferred, they are stated in the Issuer's books as financially settled liabilities.

*Dividends paid to ESOP:* The ALTEO ESOP Organization is entitled to receive dividends on the treasury shares received and on the ALTEO shares obtained from the capital markets for cash.

Recognition of employee share benefits against profit or loss: The vesting period of ALTEO's 2020 **Employee Share Ownership Program** Remuneration Policy will end in the current year. In relation to the Program, expenditures of HUF 184 million were recognized against equity for 2022.

## **Comprehensive income:**

The increment from comprehensive income amounted to HUF 9,6 billion in 2022.

#### 1.7 Other financial information

## 1.7.1 Disclosure obligations of the IAS 34 16A, IFRS 8 Operating Segments

ALTEO GROUP MANAGEMENT STATEMENT – FINANCIAL STATEMENT BY ACTIVITIES								
12.31.2022  data in HUF million	Heat and electricity production and management	Renewables- based energy production	Energy services	Retail energy trade	Other segments	Administrative costs	to consolidation	Total
Revenue	80 897	5 163	5 088	24 939	-	-	(13 059)	103 027
Capitalized value of own production	141	-	218	-	-	-	-	359
Material expenses	(56 631)	(967)	(2 675)	(22 202)	(323)	(709)	13 059	(70 449)
Personnel expenses	(1 436)	(219)	(2 116)	(168)	(717)	(1 296)	-	(5 952)
Other revenues and Other expenses	(6 447)	(243)	(93)	33	(8)	(7)	-	(6 765)
EBITDA*	16 525	3 734	421	2 601	(1 048)	(2 012)	-	20 221

ALTEO GROUP MANAGEMENT STATEMENT – FINANCIAL STATEMENT BY ACTIVITIES								
12.31.2021  data in HUF million	Heat and electricity production and management	Renewables- based energy production	Energy services	Retail energy trade	Other segments	Administrative costs	Items eliminated due to consolidation	Total
Revenue	24 285	5 007	3 305	16 370	5	(5)	(4 717)	44 249
Capitalized value of own production	85	-	135	-	-	23	-	243
Material expenses	(12 802)	(664)	(1 379)	(14 690)	(261)	(545)	4 717	(25 625)
Personnel expenses	(880)	(188)	(1 413)	(114)	(699)	(899)	-	(4 192)
Other revenues and Other expenses	(1 646)	(38)	48	(154)	(1)	(5)	-	(1 796)
EBITDA*	9 042	4 117	696	1 412	(955)	(1 431)	-	12 880

<sup>\*</sup> For a definition of EBITDA, see Section 1.1 Executive summary of key operating results.

The segment-related information provided to the chief operating decision maker was made available and disclosed in Section 1.3 Executive summary on the performance of the segments. That section includes a description of the changes in the segmentation basis or the measurement basis of the segment result as compared to the data included in the latest annual financial statements.

The assets and liabilities of individual segments are not presented to the Chief Decision Officer; consequently, there is no content to be displayed as part of the statements.

The Group presents the key clients of each segment in accordance with the economic interests of the Group.

The aggregate "Totals" of segment data correspond to the descriptions and amounts stated in the consolidated interim statements of income presented in this document. "Items eliminated due to consolidation" represent the turnover between individual segments. Measures of the segment result: revenue, EBITDA (interoperable segment measures and financial indicators), kWh, Mwh, Gwh, natural measures (non-interoperable segment measures, non-financial indicators) Employee headcount is a characteristic of the Group, rather than a financial indicator.

# 1.7.2 The basis for preparation of the financial statements

Disclosure by the Group is in compliance with the rules described in the "Introduction" part. Along with its financial reports, the Group ensures the appropriate availability of such disclosed data.

## 1.7.3 Accounting policies and changes to standards

The Group's accounting policies are identical with those disclosed for the reporting date of 12/31/2021.

## 1.7.4 Impact of construction and installation contracts

Revenues relating to ongoing projects are presented by the Group in accordance with the rules of the IFRS 15 standard. The Group registers its costs concerning the construction/installation contracts separately for each project. Using the costs incurred during the implementation of the projects as the projection base, revenues and claims from customers are shown in relation to the analysis and probability of the stage of completion and the envisaged (expected) profit.

### 1.7.5 Changes in the reporting system

The Group's management is committed to the transparent presentation of the Group statement of financial position, profits and segment profit or loss. The comprehensibility of presentation and the segmenting of activities are reviewed each year and in each report. Clarifications were made in the reporting period as presented in the description of each segment.

## 1.7.6 Uncertainty from estimates and disclosures on fair value measurement

The Company's management uses estimates in several areas when preparing its financial statements. Pursuant to the IFRSs, the Group is required to disclose its information on fair value measurement. These accounting estimates reflect the management's best and most up-to-date knowledge in all cases. The purpose of accounting estimates is to generate the financial statements of the reporting period with the best possible information content available at the time of the preparation of the report. Any changes in the values of estimates have an effect on the reporting period and the subsequent period, but they have no retroactive effect.

In the preparation of the Group's financial statements, we relied on estimates for presenting assets and liabilities. The estimates applied give rise to uncertainties, and future changes in estimates may cause significant deviations in the following items:

- estimates concerning the depreciation of the fixed assets (e.g.: useful life),
- estimates concerning the creation of provisions (e.g.: methodology of calculation, indicators for determining provisions),
- estimates concerning the evaluation of inventories and receivables,
- estimates concerning fair value,
- estimates relating to construction and installation projects (investment contracts),
- determination of the fair value of the contingent purchase price.

Reasons for the review of accounting estimates:

- changes in laws,
- changes in the economic environment,
- changes in the operation, procedures of the company.

Procedures for the above estimates remained unchanged in the reporting period.

Material impacts of the above estimates in the current period:

- For the purposes of this report, the estimate for forward gas price transactions was prepared using the prevailing gas futures prices. Gas futures are TTF stock market prices quoted for the maturity date of the transaction. Public link: <a href="https://www.theice.com/products/27996665/Dutch-TTF-Gas-Futures/data?marketId=1660891&span=2">https://www.theice.com/products/27996665/Dutch-TTF-Gas-Futures/data?marketId=1660891&span=2</a>
  - The revaluation of gas price hedging transactions had a material impact. Gas prices disclosed as at December 31, 2021 increased significantly in 2022. (For example, at the reporting date of December 31, 2021, prices ranged between EUR 63.85 and 65.42/MW for the maturity date of Q4 2022, compared to prices disclosed at the date of the 2022 semi-annual report: EUR 149.355/MW for the maturity date of Q4 2022. Indeed, the price change exceeded 100%). Changes in the fair value measurement of hedging transactions are influenced by the changes in gas futures illustrated above.
- The valuation of interest rate swaps resulted from the change in BUBOR. Public link: <a href="https://www.mnb.hu/monetaris-politika/penzpiaci-informaciok/referenciamutato-jegyzesi-bizottsag/bubor">https://www.mnb.hu/monetaris-politika/penzpiaci-informaciok/referenciamutato-jegyzesi-bizottsag/bubor</a>

The changes in both estimation procedures were recognized in other comprehensive income. In view of the dynamics of market prices and changes in the environment, additional future changes cannot be ruled out; consequently, changes in estimates may exert a material impact in the coming periods as well.

For the impact on accounting, see Section 1.2 Executive summary on comprehensive income.

## 1.7.7 Seasonality, cyclicality, unusual activities

The Group publishes its financial statements in accordance with the IFRSs.

There are certain seasonal factors relating to its business to be aware of. Important factors relating to the interpretation of the periodical financial figures of ALTEO:

- the heating season (typically Q1 and Q4) is when a substantial portion of the revenue generated by the Group's heating power plants is realized
- the strong season for wind farms is Q1 and Q4
- the strong production season for solar power plants is Q2 and Q3
- the construction and installation activity of the Enterprise business line is adjusted to client needs based on individual orders and typically entails high-volume projects and accordingly, the comparability of individual periods is limited by the varying volume and type of orders in progress in the given period

The production of the power plants listed above is described in detail in Section 1.3.

The Issuer did not identify any events in its activity that may have an impact on assets, liabilities, equity, net P&L or cash flows and can be deemed unusual due to their nature, amount or frequency.

### 1.8 Headcount data for 2022

The Issuer's closing number of staff on December 31, 2022 was 413 employees. It's statistical headcount in 2022 was 382.6 employees on average.

### 1.9 EPS indicator

See the Consolidated Annual Report, Section IV.34.

### 1.10 Environmental factors

## Coronavirus-related measures, impact of the pandemic on ALTEO's 2022

The aim of ALTEO GROUP is to ensure as safe as possible working conditions for its staff and partners, the 100 percent operation of its power plants and the continuous servicing of its customers even in the event of the spread of the pandemic across the country. For this reason, we have introduced numerous precautionary measures that help minimize the risk of the transmission and further spread of the coronavirus both within and outside of the company.

In 2020 the coronavirus (COVID-19) pandemic had a truly substantial impact on ALTEO Plc.'s electricity trading business line only. In H1 2022 the economy did not grind to a halt.

In the market of Energy Business and Services, the impact of the pandemic was primarily apparent due to the prudence and deliberation observed in the investment and construction market as well as the market of pre-scheduled major overhauls. The operation of power plants in the segment was carried out reliably, with the appropriate precautionary measures in place.

# War-related measures, impact of the events on the year 2022 for ALTEO

A pivotal event in 2022, the war between Russia and Ukraine, and the resulting macroeconomic and energy market shocks, reflected mainly in high prices and unprecedented market volatility, but at the same time, did not hamper the Group's profitability.

## 1.11 Non-financial report

Section 1.15 of this Annual Report presents major changes in the Group's structure, while Section 1.16 of the Annual Report addresses other major events.

## 1.12 The Company's details

The Company's name ALTEO Energiaszolgáltató

Nyilvánosan Működő Részvénytársaság

The Company's abbreviated name ALTEO Nyrt.

The Company's name in English ALTEO Energy Services Public Limited Company

The Company's abbreviated name in English ALTEO Plc

The Company's registered office H-1033 Budapest, Kórház utca 6-12.

The Company's telephone number +36 1 236 8050
The Company's central electronic mailing info@alteo.hu

address

The Company's web address
The Company's place of registration,
date of registration and
company registration number
Cg.01-10-045985
The Company's tax number
The Company's EU VAT number

Www.alteo.hu
Budapest
April 28, 2008
Cg.01-10-045985
The Company's tax number
HU14292615-2-44
HU14292615

The Company's statistical code 14292615-7112-114-01

Duration of the Company's operation indefinite

The Company's legal form public limited company

Governing law Hungarian

The Company's share capital HUF 249,143,425

Date of the effective Articles of Association December 6, 2022 (effective from November 7,

2022)

The Company's core activity Engineering activities and related technical

consultancy

Financial year same as the calendar year

Place of publication of notices The Company discloses its notices regarding

regulated information on its website

https://investors.alteo.hu/, on the website of

the BSE at www.bet.hu and on the

www.kozzetetelek.mnb.hu website operated by the Central Bank of Hungary; furthermore, if specifically required by the applicable law, the notices of the Company are also published in the

**Company Gazette.** 

ISIN code of the Shares **HU0000155726** 

Stock exchange listing 19,931,474 shares of the Company have been

listed on the BSE in Premium category.

Other securities Bonds

ALTEO NKP/2029: registered bonds with a fixed coupon rate, issued by private placement, having a face value of HUF 50,000,000 and 10

years maturity, total face value: HUF

8,600,000,000, listed on the BSE. ISIN code:

HU0000359252

ALTEO2031: registered bonds with a fixed coupon rate, issued by public offering, having a face value of HUF 50,000,000 and a maturity of 11 years, total face value: HUF 3,800,000,000,

listed on the BSE. ISIN code: HU000036003

The Company's Board of Directors

Attila László Chikán,

Member of the Board of Directors entitled to hold the title of CEO

Domonkos Kovács,

Member of the Board of Directors,

Deputy CEO, M&A and Capital Markets

Gyula Zoltán Mező,

**Chairman of the Board of Directors** 

Zsolt Müllner,

**Member of the Board of Directors** 

Ferenc Karvalits,

Member of the Board of Directors

The Company's Supervisory Board

István Zsigmond Bakács,

**Chairman of the Supervisory Board** 

Dr István Borbíró,

**Member of the Supervisory Board** 

Péter Jancsó,

Member of the Supervisory Board

Dr János Lukács,

**Member of the Supervisory Board** 

Attila Gyula Sütő,

Member of the Supervisory Board

The Company's Audit Committee

István Zsigmond Bakács,

**Chairman of the Audit Committee** 

Dr István Borbíró.

**Member of the Audit Committee** 

Dr János Lukács,

**Member of the Audit Committee** 

The Company's Auditor

The Company's current auditor is BDO Magyarország Könyvvizsgáló Korlátolt Felelősségű Társaság (registered office: H-1103 Budapest, Kőér utca 2/A. C. ép.; company registration number: Cg. 01-09-867785). The mandate of the auditor is for the period from April 30, 2020 until the date of adoption of the General Meeting's resolution on the report for the fiscal year ending on December 31, 2022 or until May 31, 2023, whichever occurs earlier. The auditor personally responsible for auditing the Company is Péter Kékesi.

Shareholders of the Company with a share exceeding 5%

WALLIS ASSET MANAGEMENT Zrt.

**ALTEO ESOP Organization** 

MOL RES Investments Zártkörűen Működő Részvénytársaság, Riverland Private Equity Fund (Riverland Magántőkealap) and Főnix Private Equity Fund (Főnix Magántőkealap), collectively as persons acting in concert within the meaning defined in the Capital Market Act

## 1.13 Information on the ownership structure of the Company and voting rights

## 1.13.1 Composition of the issued capital, rights and obligations related to the shares

The Company is a company established under Hungarian law (governing law).

The Company was founded on April 28, 2008 as a private limited company for an indefinite period of time. The legal form was changed to public limited company as of September 6, 2010 and the Company was listed on the Budapest Stock Exchange. The ordinary shares issued belong to the same series and have the same rights. The rights related to the shares of the Company are set out in the Civil Code and in the Company's Articles of Association. The transferability of the shares is not restricted.

## 1.13.2 Limitation of voting rights related to the shares

Pursuant to Section 9.8 of the Articles of Association of the Company, a shareholder or holder of voting rights (hereinafter, for the purposes of this section: "shareholder") is required, when notifying a change in their voting rights as defined in Section 61 of Act CXX of 2001 on the Capital Market ("Capital Market Act"), to submit a written declaration to the Board of Directors concerning the composition of the shareholder group and the nature of the relationship between the members of such shareholder group, taking into account Section 61(5) and (9) of the Capital Market Act. Such notification obligation applies to shareholders only if there has been a change in the shareholder group since the publication of the previous notice. In the event of failure to provide notification or full notification regarding the composition of the shareholder group as required in the previous sentence, or where the acquisition of control is subject to a regulatory approval or acknowledgement, which the shareholder had failed to obtain, or if there is reason to assume that the shareholder has deceived the Board of Directors concerning the composition of the shareholder group, the voting right of the shareholder will be suspended by the decision of the Board of Directors at any time even after its entry into the share register, and may not be exercised until the above requirement has been fully satisfied. Furthermore, at the request of the Board of Directors, shareholders are required to promptly make a statement specifying who the ultimate beneficial owner with respect to the shares owned, or the beneficial owner of the shareholder is. If the shareholder fails to act upon such request or if there is reason to assume that the shareholder has deceived the Board of Directors, the voting right of the shareholder is suspended and may not be exercised until the above requirements have been fully satisfied. For the purposes of this section, "shareholder group" means, with respect to a particular shareholder, such shareholder and the persons specified in Section 61(5) and (9) of the Capital Market Act, whose voting rights related to their share must be regarded as the voting rights of the shareholder concerned. For the purposes of this Section, "beneficial owner" means the person specified in Section 3(38) of Act LIII of 2017 on the Prevention and Combating of Money Laundering and Terrorist Financing.

Pursuant to Section 19(7) of the Act XVIII of 2005 on District Heating, Section 95(3) of the Act LXXXVI of 2007 on Electricity and Section 123(7) of the Act XL of 2008 on Natural Gas Supply, in the case of an

event relevant in terms of company law or acquisition specified in these laws, in the absence of the prior decision on approval or the acknowledgement of the Hungarian Energy and Public Utility Regulatory Authority (the specific form of consent is governed by the given law, depending on the event relevant in terms of company law, the range of acquisition, and the nature of the license), the acquiring party shall not exercise any right against the Company in respect of its interest therein, except for the right to dividend, and shall not be entered in the share register.

### 1.13.3 Presentation of investors with a significant share

The majority shareholder of ALTEO as at December 31, 2022 is WALLIS ASSET MANAGEMENT Zártkörűen Működő Részvénytársaság (registered office: H-1055 Budapest, Honvéd utca 20, company registration number: Cg. 01-10-046529). The ultimate parent company of the Group as at December 31, 2022 was WALLIS PORTFOLIÓ Korlátolt Felelősségű Társaság (registered office: H-1055 Budapest, Honvéd utca 20, company registration number: 01-09-925865). The shareholders of this entity are all private individuals.

Ownership structure of the parent company (ALTEO Plc.) based on the share register as at December 30, 2022.

Present shareholders of the Company	Face value (H	UF thousand)	Ownership ratio (%)		
based on the share register as at December 30, 2022	2022	2021	2022	2021	
Wallis Asset Management Zrt. and its subsidiaries	128 475	153 436	51,57%	63,32%	
Consortium led by MOL RES Investments Zrt.	24 889	-	9,99%	0,00%	
ALTEO ESOP Organization	14 478	5 967	5,81%	2,46%	
Members of the Board of Directors, the Supervisory Board and the Executive Board	11 429	11 564	4,59%	4,77%	
Own shares	78	94	0,03%	0,04%	
Free float	69 794	71 269	28,01%	29,41%	
TOTAL	249 143	242 329	100,00%	100,00%	

The publicly issued shares of the Company are listed on the Budapest Stock Exchange; the closing exchange rate of the shares on the last trading day of 2022 (on December 30) was HUF 2180, which is 134.4% higher than the same value in the last year (HUF 930). Annual turnover was HUF 3.930 billion, 133% higher than in 2020.

# 1.13.4 Powers of senior executives

The information in this Chapter reflects the situation as at December 31, 2022 and, therefore, does not include the proposals of the Extraordinary General Meeting to be held on April 3, 2023 and any decisions that may be taken on the basis of such proposals, which may have an impact on the following.

The rules governing the appointment and removal of senior executives and the amendment of the Articles of Association are laid down in the Articles of Association of the Company and the Civil Code.

The Articles of Association of the Company are available on the Company's website and other display points (www.investors.alteo.hu; www.bet.hu; www.kozzetetelek.hu).

The Board of Directors is the managing organ of the Company, and exercises its rights and duties as a body. The members of the Board of Directors are elected by the General Meeting for a definite term of up to five years. The members of the Supervisory Board and the Audit Committee are elected by the General Meeting for a definite term of up to five years.

As a general rule, the amendment of the Articles of Association is within the competence of the General Meeting; however, in the context of decisions made pursuant to Section 13.5 of the Articles of Association, the Board of Directors has the powers to amend the Articles of Association in compliance with the relevant rules of the Civil Code.

Without specific authorization from the General Meeting, the Board of Directors may not make any decision on issuing shares.

In its Resolution No. 13/2019. (IV.26.) ALTEO's General Meeting repealed its previous Resolution No. 3/2015. (XI.10.) on authorization, and authorized the Board of Directors to adopt a decision on the increase of the Company's share capital at its own discretion, with at least four members of the Board of Directors voting in favor. Pursuant to such authorization, the Board of Directors may increase the share capital of the Company by up to HUF 150,000,000, calculated at the face value of the shares issued by the Company, in aggregate (authorized share capital) in the five-year period starting on April 26, 2019. The authorization shall cover all cases and means of share capital increase set out in the Civil Code, as well as the restriction or exclusion of exercising preferential rights regarding subscription for and takeover of the shares, as well as the adopting of decisions relating to the share capital increase otherwise delegated by the Civil Code and other laws, and by the Company's Articles of Association to the competence of the General Meeting, including any amendment of the Articles of Association necessitated by the share capital increase.

The General Meeting of the Company adopted Resolution No. 11/2022 (IV.19.) to provide the Board of Directors with an authorization for a period of 18 (eighteen) months starting on April 19, 2022, to adopt resolutions on the acquisition by the Company of shares of all types and classes and of any face value, issued by the Company, supported by at least three quarters of the votes that can be cast by the members of the Board of Directors, and to enter into and perform such transactions for and on behalf of the Company, or to engage a third party for the conclusion of such transactions. The number of shares that can be acquired based on the authorization shall not exceed the number of shares with a total face value of twenty-five per cent of the share capital, and the total face value of own shares owned by the Company may not exceed this rate at any time. The Company's own shares can be acquired for or without consideration, on the stock market and through public offering, or – unless the

possibility is excluded by the law – in over-the-counter trading. In the event of acquiring own shares for consideration, the minimum amount of consideration payable for one share may be HUF 1 (one Hungarian forint) and the highest amount may be HUF 4,000 (four thousand Hungarian forints). The authorization also applies to share purchases by the Company's subsidiaries in such a way that the Company may authorize the management of any subsidiary of the Company by means of resolutions of the members or shareholders (resolutions adopted by the members' meeting or the general meeting) to acquire the shares issued by the Company according to a resolution adopted by the Board of Directors under the above authorization. The authorization of the General Meeting will expire on October 19, 2023; the Board of Directors has initiated its extension by an additional eighteen months.

## 1.14 Presentation of the companies involved in the consolidation

Subsidiaries mean the following companies (with specification of influence)

Name of Subsidiary,	A salisation	Rate of influence				
12/31/2022	Activity	12/31/2022	06/30/2022	12/31/2021		
ALTE-A Kft.	asset management (holding)	100%	100%	100%		
ALTEO Deutschland GmbH.	development of an energy production portfolio,	-	-	100%		
dissolved undertaking	as well as energy services for both wholesale					
	and retail trade					
ALTEO Energiakereskedő Zrt.	natural gas trading	100%	100%	100%		
ALTEO-Depónia Kft.	electricity production	100%	100%	100%		
ALTE-GO Kft.	electricity production	100%	100%	100%		
ALTEO-Therm Kft.	electricity production, heat energy production	100%	100%	100%		
Domaszék 2MW Kft.	electricity production (solar power plant)	100%	100%	100%		
ECO-FIRST Kft.	treatment and disposal of non-hazardous waste	66.67%	66.67%	66.67%		
EURO GREEN ENERGY Kft.	electricity production (wind turbine)	100%	100%	100%		
e-Wind Kft. <sup>1</sup>	electricity production (wind turbine)	-	100%	100%		
HIDROGÁZ Kft. <sup>2</sup>	electricity production, hydrogas utilization	-	100%	100%		
Kazinc-BioEnergy Kft. <sup>3</sup>	steam supply, air conditioning	-	100%	100%		
Tisza BioTerm Kft. <sup>4</sup>	steam supply, air conditioning	-	100%	100%		
Tisza-BioEnergy Kft. <sup>5</sup>	steam supply, air conditioning	-	100%	100%		
WINDEO Kft.6	electricity production (wind turbine)	-	100%	100%		
Monsolar Kft.	electricity production (solar power plant)	100%	100%	100%		
Pannon Szélerőmű Kft.	electricity production (wind turbine)	100%	100%	100%		
Sinergy Energiakereskedő Kft.	electricity trading	100%	100%	100%		

<sup>&</sup>lt;sup>1</sup> As of July 1, 2022 (day of legal succession), it merged into EURO GREEN ENERGY Kft. For more details in this regard, please see Section 1.15.1.

<sup>&</sup>lt;sup>2</sup> As of July 1, 2022 (day of legal succession), it merged into EURO GREEN ENERGY Kft. For more details in this regard, please see Section 1.15.1.

<sup>&</sup>lt;sup>3</sup> As of July 1, 2022 (day of legal succession), it merged into EURO GREEN ENERGY Kft. For more details in this regard, please see Section 1.15.1.

<sup>&</sup>lt;sup>4</sup> As of July 1, 2022 (day of legal succession), it merged into EURO GREEN ENERGY Kft. For more details in this regard, please see Section 1.15.1.

<sup>&</sup>lt;sup>5</sup> As of July 1, 2022 (day of legal succession), it merged into EURO GREEN ENERGY Kft. For more details in this regard, please see Section 1.15.1.

<sup>&</sup>lt;sup>6</sup> As of July 1, 2022 (day of legal succession), it merged into EURO GREEN ENERGY Kft. For more details in this regard, please see Section 1.15.1.

Name of Subsidiary,	Activity	I	е	
12/31/2022	Activity	12/31/2022	06/30/2022	12/31/2021
Sinergy Kft.	steam supply, air conditioning, electricity production	100%	100%	100%
SUNTEO Kft.	electricity trading and production	100%	100%	100%
Tisza-WTP Kft.	water collection, treatment and supply	100%	100%	100%
EDELYN SOLAR Kft. <sup>7</sup>	Business and other consultancy activities	100%	-	-
FE-GROUP INVEST Zrt.8	Wholesale of waste and scrap, recycling	75.1%	-	-

### 1.15 Changes in the structure of the Group

# 1.15.1 Merger of EURO GREEN ENERGY and other subsidiaries in 2022

As an additional step in the process of streamlining the corporate structure of the ALTEO Group, on March 7, 2022, the Company decided to merge by absorption with its following subsidiaries. In the context of the merger, as of July 1, 2022 (day of legal succession) the following companies under the Company's direct and exclusive control merged into EURO GREEN ENERGY Fejlesztő és Szolgáltató Korlátolt Felelősségű Társaság, operating with the Company as its sole member:

- WINDEO Korlátolt Felelősségű Társaság;
- e-Wind Szélenergetikai Korlátolt Felelősségű Társaság;
- HIDROGÁZ Energiatermelő Korlátolt Felelősségű Társaság;
- Kazinc-BioEnergy Korlátolt Felelősségű Társaság;
- Tisza-BioEnergy Korlátolt Felelősségű Társaság;
- Tisza BioTerm Korlátolt Felelősségű Társaság.

EURO GREEN ENERGY Kft. has become the general legal successor of the merged companies.

### 1.15.2 FE-GROUP acquisition in 2022

ALTEO as buyer concluded a share purchase contract with the natural person owner of FE-GROUP INVEST Zrt. (registered office: H-1108 Budapest, Sírkert utca 2-4; company registration number: 01-10-043873; hereinafter: "FE-GROUP") as seller on transferring to ALTEO the ownership right of its shares representing 75.1% of the HUF 1,000,000,000 share capital of FE-GROUP. The conditions for closure detailed in the share purchase contract have been fulfilled, and the closure process has been successfully completed and, as such, the ownership of the shares representing 75.1% of the issued capital of FE-GROUP has been transferred to ALTEO as of September 09, 2022. A 24.9% minority share of FE-GROUP acquired by the Blue Planet Climate Protection Venture Capital Fund, which exercises joint ownership with ALTEO over FE-GROUP, as per the relevant percentages. In addition to paper, metal and electronic waste acceptance and recycling, FE-GROUP is engaged in complex waste management activities, with a revenue of over HUF 3 billion in 2021. FE-GROUP has been active in waste processing since 1994, and has ample comprehensive and integrated experience in the

<sup>&</sup>lt;sup>7</sup> As of July 21, 2022, ALTEO Plc. acquired a 100% share. For more details, see Section 1.15.3.

<sup>&</sup>lt;sup>8</sup> Consolidated by ALTEO Plc. as of October 1, 2022 as a 75.1% share. For more details, see Section 1.15.2. As of December 31, 2022, Minaqua Kft., the company's subsidiary was merged into FE-GROUP INVEST Zrt.

corporate and industrial submarkets, as well as in the residential and municipal submarkets to a lesser extent. The acquisition is fully in line with the Company's strategy, updated at the beginning of 2022, which sets the objective of further strengthening the Company's role in the circular economy and sustainable management.

### 1.15.3 EDELYN SOLAR acquisition in 2022

ALTEO Plc. as buyer concluded a business quota purchase contract with private individuals as sellers on transferring to ALTEO their title to their respective business quotas representing 100% of the HUF 3,000,000 issued capital of EDELYN SOLAR Korlátolt Felelősségű Társaság (registered office: H-2183 Galgamácsa, Kiskút utca 11.; company registration number: Cg. 13-09-218939; hereinafter: "EDELYN SOLAR"). The closing conditions specified in detail in the business quota purchase contract have been fulfilled. Accordingly, ownership of the Target Company's business quota was transferred to ALTEO as of July 21, 2022. In H1 2023, EDELYN SOLAR is expected to start the development of a solar power plant with a capacity of nearly 20MW near Tereske, after obtaining the necessary permits and approvals. The implementation of the development is expected to roughly double the solar power plant portfolio of the ALTEO Group. The acquisition is fully in line with the Company's strategy, updated at the beginning of 2022, which sets the objective of further increasing renewable capacities.

### 1.16 Major events

This section is intended to describe other financial information and events with a financial impact that are either prescribed by the applicable accounting standards or deemed by the management to be material for shareholders.

Any material information that may have a significant impact on the activity of ALTEO Group – outside of ordinary day-to-day business operations – has been disclosed by the Board of Directors continuously through the Company's official disclosure points.

## 1.16.1 Major events at the Company relevant in terms of company law

At the ordinary General Meeting of the Company held on April 19, 2022, the following resolutions were adopted:

a) The General Meeting **approved the Statement of Financial Position** proposed for acceptance by the Company's auditor regarding the Company's fiscal year ending on December 31, 2021, along with the separate Financial Statement (comprehensive income: HUF 6,262,118 thousand, total assets: HUF 34,833,009 thousand), the business (annual) report and the report of the Board of Directors prepared in line with the provisions of the Accounting Act applicable to entities preparing their annual report under the EU IFRS standards, as well as the relevant written reports of the auditor, the Audit Committee and the Supervisory Board.

- b) The General Meeting **approved** the Consolidated Statement of Financial Position proposed for acceptance by the Company's auditor for the Company's fiscal year ending on December 31, 2021, along with its Consolidated Financial Statement (comprehensive income: HUF 10,764,080 thousand and total assets: HUF 60,760,748 thousand) and business (annual) report prepared in accordance with the IFRS standards, the report of the Board of Directors, as well as the relevant written reports of the auditor, the Audit Committee and the Supervisory Board.
- c) The General Meeting adopted the Corporate Governance Report relating to the Company's
   2021 operations with the proposed content.
- d) The General Meeting adopted the Integrated Report of the ALTEO Group for 2021 with the proposed content.
- e) The General Meeting decided to **pay** HUF 1,996,145,562 **as dividend** from the free retained earnings (dividend base) calculated in accordance with Section 39(3a) of Act C of 2000 on Accounting and supplemented with the profit after tax of the previous financial year and the subsidiary dividends established after 2021, the details of which are available in Section 1.6 *Consolidated statement of changes in equity*.
- f) The General Meeting has given the **discharge** to the members of the Board of Directors in accordance with Section 3:117 (1) of Act V of 2013 on the Civil Code, with the conditions described therein.
- g) The General Meeting adopted the Company's Remuneration Report for 2021 with the proposed content.
- h) The General Meeting acknowledged and accepted the information provided on **transactions involving treasury shares** with the proposed content.
- i) The General Meeting decided to extend the authorization given to the Board of Directors regarding own share transactions for eighteen months starting from April 19, 2022 with the proposed conditions.
- j) The General Meeting adopted the Company's **Articles of Association** in a consolidated structure with the amendments, with the proposed content.

With its Resolution No. 3/2022 (IV. 20.), based on the authorization granted by Resolution No. 13/2019 (IV. 26.) of the General Meeting, the Board of Directors of the Company decided to launch the process of increasing the share capital of the Company by adding new shares (hereinafter: "New Shares") in a private placement (hereinafter: "Private Placement") as per Section 14 of the Capital Market Act. In the framework of the Private Placement, the Company offered the shares to one investor only,

the ALTEO ESOP Organization, in view of the Company's intention to provide the ALTEO ESOP Organization with the amount of ALTEO ordinary shares necessary to implement the Remuneration Policies for years 2024 and 2025, adopted by the Company as founder on the same day. Accordingly, during the Private Placement process the Board of Directors designated the ALTEO ESOP Organization to receive all New Shares, and excluded the shareholders' subscription rights and any preferential rights for the New Shares.

Taking into account the preliminary statement of commitment submitted during the Private Placement, the Board of Directors set the issue price of New Shares at HUF 2,085 (i.e. two thousand and eighty-five forints). Accordingly, the Board of Directors decided to issue a total of 545,200 New Shares, and set the amount of the share capital increase at HUF 6,815,000 (six million eight hundred and fifteen thousand forints) at face value.

By Resolutions No. 4 and 5/2022 (IV. 20.), the Board of Directors defined further details relating to the share capital increase; it determined the details and due dates for submitting the final statements of commitment, and for paying up the capital; moreover, it decided on the amendment of the Articles of Association, pending the success of the capital increase.

The ALTEO ESOP Organization has fulfilled its preliminary commitment in accordance with the conditions defined by the Board of Directors, and provided the full consideration for the total of 545,200 New Shares issued during the Private Placement in accordance with the requirements; consequently, the Company's share capital, as registered in the company register, was raised to HUF 249,143,425.

The New Shares were **created** on May 19, 2022 under an independent ISIN code (ALTEO22 shares; ISIN code: HU0000196902), given that these New Shares were not eligible for dividend for year 2021. After dividends for 2021 have been paid, eliminating the difference in nature between the New Shares and the ordinary shares of ALTEO Plc., on July 29, 2022, the New Shares were **converted** into ordinary shares of ALTEO Plc. in a proportion of 1:1 (ISIN code: HU0000155726).

Based on the Resolution of the General Meeting on the payment of dividend, the Company's Board of Directors **specified June 27, 2022** as the starting date of dividend payment, and published the conditions of dividend payment through the Company's official disclosure points on May 2, 2022.

### Resignation of members of the Board of Directors, Extraordinary General Meeting

On March 3, 2023, ALTEO informed Investors that Board members Zsolt Müllner, Gyula Mező, Ferenc Karvalits and Domonkos Kovács submitted their letters of resignation from their seats on the Board to the Chair of the Board of Directors. The resignations relate to the transaction described in the Company's announcement of December 17, 2022 and in Section 1.16.10, whereby MOL RES Investments Zrt, Főnix Private Equity Fund managed by Diófa Alapkezelő Zrt., and Riverland Private Equity Fund

managed by Indotek-Investments Zrt. signed share purchase contracts with WALLIS ASSET MANAGEMENT Zrt., ALTEO's majority shareholder, on December 16, 2022 for the purchase of ALTEO ordinary shares held by WALLIS representing a total stake of 61.557%. The resignation letters take effect upon their acceptance by the General Meeting of the Company and the election of new Board members; and accordingly, an Extraordinary General Meeting was convened.

On March 3, 2023, ALTEO informed Shareholders that it will hold an Extraordinary General Meeting on April 3, 2023, as a result of the above events. The invitation to the General Meeting is available at the following link:

https://www.bet.hu/site/newkib/hu/2023.03./Meghivo az ALTEO Nyrt. 2023. aprilis 3. napjan 1 0 orai kezdettel meghirdetett rendkivuli kozgyulesere 128852083

The proposals concerning the Extraordinary General Meeting and the proposal of ALTEO shareholders with more than one percent of votes to add items to the agenda of the Extraordinary General Meeting are available at the following link:

https://www.bet.hu/site/newkib/hu/2023.03./Az ALTEO Nyrt. 2023. aprilis 3. napi\_rendkivuli\_ko\_zgyulesevel\_kapcsolatos\_eloterjesztesek - 2023.03.10. 128855305

https://www.bet.hu/site/newkib/hu/2023.03./Az ALTEO Nyrt. kozzeteszi az 1 ot meghalado szavazatokkal rendelkezo reszvenyesenek a kozgyules napirendjenek kiegeszitese
re vonatkozo javaslatat. 128855386

# 1.16.2 Events at the Company's subsidiaries relevant under company law in the period between January 1, 2022 and the date of publication of this Annual Report

Considering the number of its subsidiaries and the company law events affecting them, in this chapter the Company only addresses the major events of its subsidiaries relevant in terms of company law; thus, in particular, decisions regarding changes in personnel, establishments and branches will not be covered below.

Moreover, this chapter does not include events that have already been presented in Section 1.15.

In 2022 ALTEO Plc. adopted the annual reports of the subsidiaries for 2021. The Company decided to pay dividends in the case of the following subsidiaries:

Name of subsidiary:	Amount of dividend:
EURO GREEN ENERGY Kft.	HUF 1,300,000,000
Monsolar Kft.	HUF 32,000,000
Pannon Szélerőmű Kft.	HUF 1,100,000,000
SUNTEO Kft.	HUF 40,000,000

In 2023 ALTEO Plc. adopted the annual reports of the subsidiaries for 2022. The Company decided to pay dividends in the case of the following subsidiaries:

Name of subsidiary:	Amount of dividend:
EURO GREEN ENERGY Kft.	HUF 500,000,000
Monsolar Kft.	HUF 40,000,000
Pannon Szélerőmű Kft.	HUF 250,000,000
Domaszék 2MW Erőmű Kft.	HUF 29,000,000
Sinergy Energiaszolgáltató, Beruházó és Tanácsadó Kft.	HUF 20,000,000
SUNTEO Kft.	HUF 100,000,000

## 1.16.3 Securities issued by the Company and their credit rating

This chapter does not address the issuing of New Shares as part of the capital increase presented in Section 1.16.1 as it is included in the relevant chapter.

### **1.16.3.1** Bonds repaid

On January 10, 2017, the Company issued a zero coupon bond with a total face value of HUF 650,000,000 (ISIN code: HU0000357405, name: ALTEO 2022/I). The Company's ALTEO 2022/I bonds were repaid and therefore ceased to exist on the maturity date, i.e. on January 10, 2022. In view of the repayment, the Company had no other obligations to the bondholders.

On June 7, 2019, the Company issued a zero coupon bond with a total face value of HUF 1,693,630,000 (ISIN code: HU0000359005, name: ALTEO 2022/II). The Company's ALTEO 2022/II bonds were repaid and therefore ceased to exist on the maturity date, i.e. on June 7, 2022. In view of the repayment, the Company had no other obligations to the bondholders.

## 1.16.3.2 Launch of a bond program

In September 2022, ALTEO informed its investors that it intended to launch a HUF 20 billion bond program starting from Fall 2022, which based on the strategy updated and published in January 2022 was primarily aimed at providing the necessary funds for growth, as well as to partially finance increased working capital needs, and to increase the safety reserves in order to ensure that ALTEO could respond with maximum flexibility to future opportunities and challenges underlying exceptional market conditions. In this context, on October 10, 2022, the Company published the Basic Information Memorandum for the bond program, and the Final Terms and Conditions relating to the ALTEO 2024/I Bond at the official disclosure points and also sent them directly to the qualified investors invited to participate.

On October 17, 2022, the Board of Directors of the Company informed investors that, in view of the turbulent financial and capital market situation, it would postpone the bond market auction for ALTEO 2024/I Bonds announced for October 18, 2022 for up to 20 days.

Ultimately, however, the Board of Directors of the Company re-examined ALTEO's financing needs, financial position and expected development and, taking into account the Company's then and likely future sources of financing and their terms and conditions, and on November 3, 2022, it decided not to proceed with the bond issue. Of course, this does not exclude the possibility that ALTEO may still

use this capital market instrument at a later date during the 12-month term of the bond program announced on October 10, 2022.

## 1.16.3.3 Review of the credit rating

In June 2022, Scope Ratings GmbH carried out the annual review of the credit rating of the Company's bonds issued as part of the Bond Funding for Growth Scheme, as a result of which last year's credit rating was maintained, in other words bond rating was confirmed at BBB-. The credit rating agency also confirmed both the BB+/Stable issuer credit rating of the Company and its S-3 short-term debt rating.

With regard to the planning of the bond issuing presented in Section 1.16.3.2, Scope Ratings GmbH conducted a review of the Company's senior unsecured bonds on October 4, 2022, covering both the two bonds already issued under the Bond Funding for Growth Scheme and the bond(s) planned to be newly issued. As a result of the review, bond credit rating was confirmed at BBB-, four grades above the minimum required by the MNB. The credit rating agency also confirmed both the BB+/Stable issuer credit rating of ALTEO and its S-3 short-term debt rating. In the end, no new bonds were issued in 2022.

On December 20, 2022, Scope Ratings reviewed the Company's rating, with a possible positive upgrade. For the report of the credit rating agency, follow the link below:

https://scoperatings.com/ratings-and-research/rating/EN/173064

## 1.16.3.4 Own share transactions

Under the Company's employee share award program, the Company distributed 1,267 ALTEO ordinary shares in February 2022 (through a transfer dated February 4, 2022) to employees who were eligible under the Company's recognition plan.

The Company distributed 1,911 ALTEO ordinary shares (ISIN: HU0000155726) to employees who were eligible under the Company's recognition plan. The transfer was successfully completed on February 7, 2023.

### 1.16.3.5 Share purchase and capital increase by the ALTEO ESOP Organization

Based on its transactions announced on January 25, 2022, the ALTEO ESOP Organization has purchased 135,700 ALTEO ordinary shares from DAYTON-Invest Kft. (registered office: H-1055 Budapest, Honvéd utca 20; company registration number: 01-09-927201) and WALLIS ASSET MANAGEMENT Zrt. (registered office: 1055 Budapest, Honvéd utca 20; company registration number: 01-10-046529; hereinafter: "WAM") and, so now it is in possession of all the required shares, which can be distributed to eligible shareholders upon fulfillment of the criteria set out in the 2020 Remuneration Policy of the ALTEO ESOP Organization.

As it has been described in detail in Section 1.16.1, ALTEO's Board of Directors decided to increase the share capital of the Company by way of a private placement where a total of 545,200 New Shares went to ALTEO's ESOP Organization, the only entity involved in the capital increase.

## 1.16.3.6 Stock tracking

At the Company's request, Kalliwoda Research GmbH and ERSTE Befektetési Zrt. (Erste Group Research) started tracking the Company's shares.

The analyses are available at the following links:

http://kalliwoda.com/pdf/ALTEO Nyrt Kalliwoda Initiating Coverage 2021 Q4.pdf

http://kalliwoda.com/pdf/ALTEO\_Nyrt\_Kalliwoda Comprehensive\_Update 2022\_Q1\_Kalliworda%20 Research.pdf

https://www.erstemarket.hu/files/ALTEO\_elemzes\_20220530.pdf

Kalliwoda Research GmbH updated its model following the results of the first half of the year.

The analysis is available at the following link:

https://kalliwoda.com/pdf/ALTEO Nyrt Kalliwoda Comprehensive Update 2022 Q2.pdf

Kalliwoda Research GmbH **updated** its model **following the results of the first three quarters.** The analysis is available at the following link:

https://kalliwoda.com/pdf/ALTEO\_Nyrt\_Dr\_Kalliwoda\_Research\_Comprehensive\_Update\_2022\_Q3.pdf

Erste Befektetési Zrt. updated its model following the results of the first three quarters.

The analysis is available at the following link:

https://www.erstemarket.hu/tartalom/142332/alteo-nincs-megallas-20221207

Erste Befektetési Zrt. has updated its company analysis of the Company based on the statutory public takeover bid, which is available at the following link:

<u>Kalliwoda Research GmbH updated its model on March 19, 2023 **following the results for 2022**, and <u>can be found at the following link:</u></u>

https://kalliwoda.com/pdf/ALTEO\_Nyrt\_Dr\_Kalliwoda\_Research\_Comprehensive\_Update\_2022\_Q4

## 1.16.4 Long-term trade, economic and financing agreements

ALTEO and BC-ERŐMŰ Kft. (registered office: H-3700 Kazincbarcika, Bolyai tér 1; company registration number: Cg. 05-09-007481; tax number: 11795346-4-05) agreed with regard to the operation and maintenance contract they concluded on September 29, 1999 as amended from time to time that,

in order to continue their mutually beneficial long-term cooperation, they would conclude another long-term operation and maintenance contract for a term of 15 years following the expiry of their previous contract, and this **contract was signed on January 4, 2022**. The new contract secures energy supply for one of the major industrial companies in Hungary, BorsodChem Zártkörűen Működő Részvénytársaság (registered office: H-3700 Kazincbarcika, Bolyai tér 1; company registration number: Cg. 05-10-000054), reinforcing ALTEO's leadership in the B2B energy service sector. Pursuant to the contract, in accordance with the terms and conditions therein, ALTEO will operate and maintain the power plant and steam boiler owned by BC-Erőmű Kft. until December 31, 2036.

ALTEO and BC Power Kft. (registered office: H-3700 Kazincbarcika, Bolyai tér 1; company registration number: Cg.05-09-030222; tax number: 26142445-4-05, hereinafter: "BC Power") have come to an agreement that the long-term (14 years) operation and maintenance tasks of the small-scale gas turbine cogenerated heat and electricity producing power plant — with an electrical capacity of 49.9 MWe — implemented as an investment project of BC Power will be carried out by ALTEO, with the related contract signed on October 6, 2022. The new contract secures partial energy supply for one of the major industrial companies in Hungary, BorsodChem Zártkörűen Működő Részvénytársaság (registered office: H-3700 Kazincbarcika, Bolyai tér 1; company registration number: Cg.05-10-000054), reinforcing ALTEO's leadership in the B2B energy service sector. Pursuant to the newly signed contract, in accordance with the terms and conditions therein, ALTEO will operate and maintain the power plant owned by BC Power until December 31, 2036.

The ALTEO and AutoWallis Group initiative announced last year, aimed at supporting the adoption of green mobility in Hungary based on the synergy of E-mobility services, has reached a new phase. The two companies are strengthening their cooperation and are further harmonizing the development of charging infrastructure for the distribution of e-cars. Within this framework, in 2023 as the first ones in Hungary they will be selling solar panel and energy storage systems in the Hungarian dealerships of the Opel brand represented by AutoWallis Group in four countries (besides Hungary, in Bosnia and Herzegovina, Croatia and Slovenia), with the professional background provided by ALTE-GO, ALTEO's E-mobility business.

## Long-term or major financing agreements

### Loans, borrowings

Members of the ALTEO Group did not conclude any new financing agreements with any Hungarian financial institutions to finance their activities in 2022. The details of existing financing agreements and financing agreements amended in 2022 due to specific circumstances (including, for example, budget increase) are included in Section IV.22 of the Annual Report.

ALTEO and the Board of Directors of WAM have approved the conclusion of a loan contract between ALTEO and WAM, a majority shareholder of ALTEO and an affiliated entity of the Company. Under the contract, WAM provides a loan of HUF 6 billion to ALTEO until April 30, 2023, in line with the transfer pricing documents used by the Parties. In addition, ALTEO is granted the option of early repayment starting three months after the start of the contract. The contract is considered favorable and necessary as it provides ALTEO with unsecured borrowing for its increased working capital needs during the heating season, with conditions that are more flexible and require less administration. The conditions, in particular in respect of the loan term and the repayment option, are also more in line with ALTEO's working capital financing needs than any loan, money or capital market debt facility with similar conditions. Finally, the agreed loan is available without additional costs. On March 16, 2023, the HUF 6 billion loan granted by WAM was prepaid in full by ALTEO.

The two members of ALTEO Group have entered into the first credit transaction of ALTEO Group with K&H Bank Zrt. (registered office: H-1095 Budapest, Lechner Ödön fasor 9; company registration number: Cg.01-10-041043) that is fully compliant with the so-called Taxonomy Regulation of the European Union in force since 2022. Under the agreement, K&H Bank Zrt. provides a loan of HUF 4 billion (approximately EUR 10.3 million) for the purpose of partially refinancing the wind farm of ALTEO Group with a total integrated capacity of 47.5 MW. The loan was disbursed on January 31, 2023.

## 1.16.5 Company strategy

A new five-year strategy for 2022-2026 has been published by ALTEO for information purposes. The fundamental goals and areas remain the same, but the Company has set itself much more ambitious milestones than before. The company strategy is available at the following link:

https://www.bet.hu/newkibdata/128662993/ALTEO PPT VallalatiStrategia2022 2026 final.pdf

# 1.16.6 Investments

The new electrical boiler installed at ALTEO's Sopron Power Plant has commenced operation, further increasing the flexibility of the Virtual Power Plant and creating a possibility to convert electricity generated from renewable energy sources into heat. The announcement is available via the following link:

https://bet.hu/newkibdata/128852789/KFI%20R%C3%A9nyi%20k%C3%B6zlem%C3%A9ny 230306.pdf

## 1.16.7 ESG certification and the Green Committee, Green Financing Framework

In February 2022, ALTEO became the first company in the Hungarian energy sector to obtain an independent, international ESG certificate. More information on ESG certification is available at the following link:

https://www.bet.hu/site/newkib/hu/2022.02./ALTEO megszerezte elso ESG minositeset 2022.02.

02 128668992

The Company's sustainability and ESG strategy has been finalized, and a Green Committee has been established within the Company, which, among other things, oversees the Company's sustainability performance, objectives and strategy, reviews ESG objectives and monitors and prioritizes decarbonization tasks.

The rules of procedure of the Green Committee, and the sustainability and ESG strategy are available on the official website of ALTEO Plc. (www.alteo.hu).

ALTEO has developed and set up its own Green Financing Framework and has, thereby, established the possibility to issue green bonds or take out green loans linked to green objectives, as set out in the framework. ALTEO also emphasizes its sustainability efforts through its qualified Green Financing Framework and other related commitments. The pursuit of sustainability is an integral part of the Company's strategy, and the entry into force of the Green Financing Framework is an important step towards the implementation of this strategy.

#### 1.16.8 Best of BSE Awards

ALTEO was successful in three categories based on its 2021 performance at the Best of BSE Awards, one of the most prestigious events of the Budapest Stock Exchange. ALTEO shared the title of Issuer of the Year with the **highest share price increase** in the premium category, and also won the **Responsibility, Sustainability**, Corporate Governance Award and the **Issuer Transparency Midcap Award.** 

ALTEO was recognized in two categories based on its 2022 performance at the Best of BSE Awards.

ALTEO came out on top in both "The Issuer of the Year with the Highest Share Price Increase in the Premium Category" and the "Responsibility, Sustainability, Corporate Governance" categories.

## 1.16.9 ALTEO ESOP Organization Remuneration Policies

ALTEO, as the Founder of the ALTEO ESOP Organization, has adopted the Remuneration Policies of the ALTEO ESOP Organization for 2024 and 2025 (hereinafter collectively: **Remuneration Policies**).

The purpose of the Remuneration Policies is to put in place a remuneration system that is in harmony with ALTEO's business strategy and is aimed at improving the performance of the ALTEO Group and hence, increasing shareholder value, in line with the related HR strategy, ALTEO's long-term interests and corporate values, while also providing employees and associates with an attractive long-term incentive program. The Remuneration Policies also facilitate the enhancement of employee engagement and help them become interested parties in representing ALTEO's values by making their remuneration subject to an increase in corporate performance and, consequently, to an expected increase in shareholder value.

The ALTEO ordinary shares required for the implementation of the Remuneration Policies were provided by the Company to the ALTEO ESOP Organization through the share capital increase described in Section 1.16.1.

## 1.16.10 Statutory public takeover bid

On December 17, 2022, the Company received the statutory public takeover bid of MOL RES Investments Zártkörűen Működő Részvénytársaság (registered office: H-1117 Budapest, Dombóvári út 28; company registration number: 01-10-046154; hereinafter: "Offeror") as designated offeror under Section 68 of the Capital Market Act, for all series 'A' ordinary shares of ALTEO Plc. (HU0000155726) issued by the Company – as specified in the bid – with a face value of HUF 12.5 (twelve point five) each. The Offeror qualifies as a designated offeror pursuant to Section 68(3) of the Capital Market Act, acting in the course of the bid pursuant to the syndicate and coordination agreements concluded with Főnix Private Equity Fund managed by Diófa Alapkezelő Zrt. and with Riverland Private Equity Fund managed by Indotek-Investments Zrt. (hereinafter collectively: "Acquirers") after the close of trading at the Budapest Stock Exchange on December 16, 2022. The objective of the Acquirers is to gain a controlling interest and joint control over ALTEO and, in addition to the above, the Acquirers took the following steps on December 16, 2022 to acquire a controlling interest and joint control over ALTEO:

- Each of the Acquirers has separately signed a share purchase contract with WALLIS ASSET MANAGEMENT Zrt. ("WAM"), the majority shareholder of ALTEO, to purchase ordinary shares representing 3.330% of ALTEO's share capital and 9.990% in total. This transaction was closed in December 2022.
- To ensure that the Acquirers can acquire the entire 61.557% block of ALTEO shares currently held by WAM, the Acquirers subsequently signed an additional share purchase contract with WAM to purchase ALTEO ordinary shares representing an additional 51.567% participation held by WAM, which will be divided equally among the Acquirers.

The Offeror submitted its bid to the Central Bank of Hungary (hereinafter: "MNB") for approval.

The Offeror submitted a request for prior approval to the Hungarian Energy and Public Utility Regulatory Authority (hereinafter: "HEPURA"), with a view to acquiring indirect control in ALTEO's license holder subsidiaries. In view of the proceedings pending before HEPURA, the Central Bank of Hungary suspended the approval procedure for the takeover bid by MNB Resolution No. N-KE-III-455/2022 of December 20, 2022. Once the prior approval of HEPURA obtained, the authorization procedure before the Central Bank of Hungary continued. Consequently, by MNB Resolution No. H-KE-III-77/2023 dated February 3, 2023, the Central Bank of Hungary approved the takeover bid (hereinafter: "Bid") of December 17, 2022, as amended on February 2, 2023, which the Company received on February 6, 2023 and published the same day. Subsequently, on February 8, 2023, the Board of Directors of the Company published the opinion of the Board of Directors on the Bid, which

also incorporated the opinion of the representatives of employees and the assessment of an independent financial advisor.

On March 6, 2023, ALTEO was informed that all applications for the competition authority permits specified in the Bid have been submitted to the competent competition authorities, and on March 10, 2023 the Hungarian Competition Authority issued the official certificate – under number ÖB/9-6/2023 – in which the Competition Authority certifies, pursuant to Section 43/N(1)(b) of Act LVII of 1996 on the Prohibition of Unfair and Restrictive Market Practices, that there are no circumstances on the basis of the merger notification that would justify the ordering of an audit as per Section 67(4) of the Act concerning the merger through acquisition of joint control of ALTEO by the Acquirers. On March 13, 2023, the Serbian Competition Authority also issued its permit, and thus the Acquirers received all competition authority permits specified in the Bid from the competent competition authorities.

The statutory public takeover bid procedure was closed on March 13, 2023, as part of which a valid declaration of acceptance was made in respect of a total of 2,438,442 ALTEO Plc. ordinary shares, representing 12.237% of the voting rights in ALTEO Plc. Given that all competition authority permits specified in the Bid have been obtained, the share purchase contracts specified in the Bid were concluded and became effective on the closing date of the bid acceptance period, i.e. March 13, 2023.

The statutory public takeover bid procedure was closed on March 13, 2023. The statutory public takeover bid procedure has been successful, as a result of which, upon execution of the transactions referred to in Section 2.5.2 of the Bid, MOL RES Investments Zrt. acquired 4,902,536 shares, Főnix Private Equity Fund acquired 4,902,535 shares and Riverland Private Equity Fund acquired 4,902,535 shares, thus the joint ownership of the Contracting Parties under the Bid in ALTEO Plc. increased to 73.791%, joint control – considering treasury shares of Alteo Plc – of the contracting parties increased to 73,807%.

### 1.16.11 Acquisitions

In January 2023, ALTEO made a binding takeover bid to the owners of Energikum Zrt. (registered office: H-3011 Heréd, Kökényesi út 8, company registration number: Cg. 10-10-020308; hereinafter: "Energikum") to acquire shares representing 100% of the share capital of Energikum. Energikum holds the business quota embodying 99% of the issued capital of Energigas Kft. (registered office: H-1055 Budapest, Kossuth Lajos tér 18, company registration number: Cg. 01-09-715418; hereinafter: "Energigas"), which owns the biogas plant in Nagykőrös. ALTEO is currently the 1% minority shareholder of Energigas and also operates the Nagykőrös biogas plant, which produces electricity from biomethane generated from organic waste. The potential acquisition of the biogas plant with a nominal electricity generation capacity of 2 MW is fully in line with the Company's strategy and will also strengthen ALTEO's role in the circular economy. It is worth noting that the produced biomethane

is suitable, under certain conditions, to be a substitute for natural gas and can even feed into the natural gas distribution system. This represents valuable potential for appreciation in the future.

In connection with the above, ALTEO also made a binding takeover bid for the acquisition of the business quota representing 33% of the issued capital of ECO-FIRST Kft., in which ALTEO is already a 67% shareholder. ECO-FIRST Kft. is an active player in waste trade and, as such, plays an important role in the procurement of raw materials for the Nagykőrös biogas plant.

Through these acquisitions the Company intends, in line with its strategy, to both expand its renewable electricity generation activities and further strengthen its market positions in waste management.

Finally, on March 10, 2023, ALTEO as buyer **concluded a share purchase contract** with the owners of Energikum for the purchase of shares representing 100% of Energikum's share capital, and a **business quota purchase contract** for the purchase of the business quota representing 33% of ECO-FIRST's issued capital. The execution of the share purchase contracts represents a step of the transaction. The ownership of the shares representing 100% of Energikum's share capital and the business quota representing 33% of ECO-FIRST's issued capital will be transferred to the Company once the conditions stipulated in the contracts are met. The acquisition of Energikum also requires obtaining the approval of the authorities and the bank involved in the financing of Energigas.

# 1.16.12 Events after the period – for the most part described above – not reflected in the end-of-the-year statements

As described in Section 1.16.10 in connection with the bid, in January 2023 the HEPURA granted the necessary prior approvals for the Offeror's acquisitions of indirect control in ALTEO's license holder subsidiaries, after which the MNB was able to proceed with the pending procedure for the approval of the Bid. Consequently, with MNB Resolution No. H-KE-III-77/2023 dated February 3, 2023, the Central Bank of Hungary approved the Bid published on December 17, 2022, then amended on February 2, 2023, which the Company received on February 6, 2023 and published the same day. Subsequently, on February 8, 2023, the Board of Directors of the Company published the opinion of the Board of Directors on the Bid, which also incorporated the opinion of the representatives of employees and the assessment of an independent financial advisor. Furthermore, the updated company analysis on ALTEO by Erste Group Research was published on the same day. In March 2023, the Hungarian Competition Authority issued its official certificate relating to the merger under No. ÖB/9-6/2023, and the Serbian Competition Authority also issued its permit, and thus the Offeror, Főnix Private Equity Fund and Riverland Private Equity Fund received all competition authority permits specified in the Bid from the competent competition authorities. The statutory public takeover bid procedure was closed on March 13, 2023, as part of which a valid declaration of acceptance was made in respect of a total of 2,438,442 ALTEO Plc. ordinary shares, representing 12.237% of the voting rights in ALTEO Plc. As a result of the statutory public takeover bid procedure and the transactions referred to in Section 2.5.2 of the Bid, a change has occurred in the majority ownership of ALTEO as described in Section 1.16.10.

As detailed in Section 1.16.4, the HUF 4 billion (approx. EUR 10.3 million) **loan** granted under the agreements between two ALTEO subsidiaries and K&H Bank Zrt. which are fully compliant with the so-called EU Taxonomy Regulation in effect in the EU as of 2022, was disbursed on January 31, 2023.

ALTEO was recognized in two categories based on its 2022 performance at the **Best of BSE Awards** ("The Issuer of the Year with the Highest Share Price Increase in the Premium Category", and the "Responsibility, Sustainability, Corporate Governance" categories).

As described in detail in Section 1.16.1 in March 2023 Board members Zsolt Müllner, Gyula Mező, Ferenc Karvalits and Domonkos Kovács submitted their letters of resignation from their seats on the Board to the Chair of the Board of Directors. The resignation letters take effect upon their acceptance by the General Meeting of the Company and the election of new Board members; and accordingly, an Extraordinary General Meeting was convened for 3 April 2023.

As described in Section 1.16.6, ALTEO has developed and set up its own **Green Financing Framework** and has, thereby, established the possibility to issue green bonds or take out green loans linked to green objectives, as set out in the framework.

As described in Section 0, on March 10, 2023, ALTEO as buyer concluded a share purchase contract with the owners of Energikum for the purchase of shares representing 100% of Energikum's share capital, and a business quota purchase contract for the purchase of the business quota representing 33% of ECO-FIRST's issued capital, in which company ALTEO already holds a 67% stake.

With a view to the share award under the employee recognition plan, changes in the **number of** the Company's **own shares** are detailed in Section 1.16.3.4 of this Annual Report.

As described in Section 1.16.4, the HUF 6 billion **loan** granted by WAM has been fully **prepaid** by ALTEO. Kalliwoda Research GmbH **updated** its model on March 19, 2023, which is available at the link specified in Section 1.16.3.6.

As the founder of the Subsidiaries, the Company accepted and approved the annual reports of the Subsidiaries for 2022 in March 2023, as set out in Section 1.16.2.

# 1.17 The business environment of ALTEO and classification of risks according to their characteristics

In the Basic Information Memorandum published on October 10, 2022, the Company described the relevant risks and their assessment that are applicable to this report as well.

## 1.18 Pending lawsuits

With regard to the letter of VPP Magyarország Zrt. (registered office: H-1113 Budapest, Bocskai út 134-146. C. ép. 3. em.; company registration number: Cg. 01-10-048666), sent to Sinergy Energiakereskedő Kft. in 2018 – the content of which and the response to which by Sinergy Energiakereskedő Kft. are presented in detail in an announcement published on February 14, 2018, at the official disclosure points of the Company – on March 14, 2018, Sinergy Energiakereskedő Kft. requested the Hungarian Intellectual Property Office to establish that the six control procedures it uses in total in the course of operating the virtual power plant are not in violation of the patent "Decentralized energy production system, control tool and procedure, controlling the energy production of the system" registered for VPP Magyarország Zrt. as holder under number E031332.

Sinergy Energiakereskedő Kft. initiated the procedures for the so-called negative clearance with the goal to clearly and definitively disprove the infringement assumed by VPP Magyarország Zrt. and presented in the announcement of the Company published on February 14, 2018. The proceedings are still ongoing at the time of this document.

The Group has not identified any situation affecting its statement of financial position with respect to this case.

## 1.19 Description of the policies applied in the ALTEO Group, detailing the results by policy

## 1.19.1 Environmental guidelines

The ALTEO Group prepared its Sustainability Report for the first time for its fiscal year 2016, detailing our non-financial, social and environmental policies and our annual performance. We ensure the relevance and transparency of our sustainability data by applying the GRI (Global Reporting Initiative) Standards methodology, the most recognized international standard, in preparing our non-financial reports, and by having these certified by a third party annually. We prepare a report on our sustainability efforts every year and, since 2019, we have published it in the form of an Integrated Report. A further objective was to publish our Integrated Reports with the approval of the General Meeting, which we achieved for the first time for our 2021 report. Our Sustainability, Integrated and EU Taxonomy Reports published so far are available to all stakeholders on the website: https://alteo.hu/fenntarthatosag/fenntarthatosagi-jelentesek/. As our Integrated Report contains the details of the Company's data, policies, objectives in connection with environmental protection and sustainable business operations, this business report, based on the contents of the Integrated Report, provides only a summary of environmental policies and results.

The ALTEO Group set up the Green Committee in 2022, an advisory body to the CEO, which is composed of senior officers, supervisory board members and experts. The purpose of the committee is to ensure the preparation and corporate implementation of the ALTEO Group's sustainability objectives and ambitions. The committee, which meets at least quarterly, monitors and approves

corporate policies and long-term objectives for sustainable development and the sustainability strategy, and ensures that the ESG approach and climate risks are kept on the agenda. For more information on the committee and its rules of procedure, please visit the ALTEO website at: https://alteo.hu/az-alteo/szervezet/zold-bizottsag/.

Furthermore, the ALTEO Group has an Integrated Management System in place, which includes the standards ISO 9001:2015 Quality Management Systems, ISO 14001:2015 Environmental Management Systems, ISO 45001:2018 Health & Safety Management System and ISO 50001:2018 Energy Management Systems. The Integrated Management Policy (publicly available at https://alteo.hu/wpcontent/uploads/2020/11/alteo\_integralt\_politika.pdf) is the fundamental document for this system, in which the company's management commits itself to providing quality services, safe work environment, energy efficiency, environmental protection and sustainability. In 2022, we ensured our compliance with the standards by conducting 48 internal audits covering the operation of the Integrated Management System in compliance with all four standards at all of our sites and organizational units.

In 2022, 13 HSE-type inspections were carried out by various authorities, which resulted in 5 logged inspections. The inspections did not result in any fines being imposed by the authorities.

A separate document, the Integrated Report 2022, will describe our environmental policies and the associated results in detail.

### 1.19.2 Respect for human rights, ethics

Description of major risks related to human rights compliance that may result in adverse effects in the context of the Company's activities, and also a description of how the Company manages those risks.

The ALTEO Group has established a Compliance Management System (hereinafter: "CMS"). The CMS is designed to ensure compliance with laws, internal rules and the Group's Code of Ethics in respect of the entire Group.

The Compliance Management System fundamentally provides a supportive, preventive and control function to prevent damage and abuse and minimize risk across the entire operation of the Company.

The CMS covers four main areas at the Company: business ethics, security (data protection, information security, asset protection, human risk management), anti-corruption program (fraud and corruption free operation, business partner due diligence, conflict of interest), compliance risk management (legal and internal regulatory compliance, annual compliance risks).

When formulating ALTEO Group's Code of Ethics, we wanted to create a useful guide that would offer help and protection to our employees and provide information to our partners about the standards of behavior represented and required by our Group.

The standards established in ALTEO Group's Code of Ethics impose higher requirements on Group employees compared to existing laws.

In 2022, we amended the Code of Ethics to further mainstream ESG aspects, adding a chapter on employment and work environment to ensure compliance with HR aspects, highlighting the ALTEO Group's commitment to a work environment based on employee feedback.

We have specifically pointed out that we take into account the provisions of certain international conventions, and that we strive to apply them fully to our operations.

The Company is committed to respecting human rights. Respect for human rights includes, among others: non-discrimination, freedom of thought, conscience and religion, freedom of expression, respect for private and family life.

## 1.19.3 Fundamental rights in practice

We provide an online whistleblowing system for our employees and business partners under Directive (EU) 2019/1937 of the European Parliament and of the Council on the protection of persons who report breaches of Union law. The whistleblowing hotline can be accessed through various interfaces on the website and intranet. Whistleblowers should not suffer any disadvantage as a result of the whistleblowing.

We regularly inform employees of this possibility, and raise awareness of the importance of whistleblowing.

We provide our employees with a working environment based on mutual trust, respect for others and respect for their dignity.

We respect our employees' right to freedom of religion, freedom of assembly, right to rest, leisure and regular paid leave.

We take individual preferences into account when setting working hours and work procedures, and provide solutions to any issues that may arise.

The HQ offers flexible working hours and the opportunity to work from home. To ensure that this works properly, significant progress has been made in 2022 in digital transition and, related to this, in information security.

We give priority to the personal and professional development of our employees, for that purpose, we develop an annual training schedule, and provide employees the opportunity to participate in courses, conferences and, under study contracts, in adult education and university courses. We set individual development goals and organize individual trainings or group workshops to achieve them.

We are committed to the principle of fair and compliant employment and remuneration.

Salaries and fringe benefits are reviewed on a yearly basis.

We are humane in our layoffs, and we support our employees to the extent of our capabilities.

We base our relationship with and among our employees on the principles of human rights and tolerance. We are committed to prohibiting and preventing discrimination, and consider any form of discrimination or human rights violation to be a particularly serious ethical violation.

In our work and in our business relationships, we treat everyone with respect, and in our communications with each other, we respect and value the opinions and views of others.

We respect our employees' right to political conviction and engagement. However, the ALTEO Group is politically neutral and does not engage in any political activities or support. Therefore, our employees must respect the ethical principles of the ALTEO Group when conducting their political activities and, in all cases, they can only carry out their activities as individuals, independently of the Group.

#### 1.19.4 Conflict of interest

The ALTEO Group is particularly dedicated to the detection and prevention of economic conflicts of interest, therefore all new entrants must make a conflict-of-interest statement. In 2022, we reviewed compliance with the conditions accepted by employees in the case of declared business relationships and approved conflicts of interest. Accordingly, we have standardized the conditions imposed by the ALTEO Group.

We have developed a new conflict of interest declaration process to check new entrants' conflicts of interest.

### 1.19.5 Policies applied in connection with the fight against corruption

The CMS fundamentally provides a supportive, preventive and control function to prevent damage and abuse and minimize risk across the entire operation of the Company.

The Company is committed to anti-corruption, and has adopted and published its Anti-Corruption Statement on its website. We firmly reject all forms of corruption and bribery, which are regarded as particularly serious ethical violations in the context of government officials, suppliers and business partners. We apply zero tolerance to all cases involving bribery or corruption.

We conduct our procurement procedures transparently and in accordance with our internal rules.

We assess potential suppliers on the basis of a multi-level pre-qualification process (also taking ESG, financial and legal aspects into consideration). We do not enter into a business relationship with any supplier that does not meet the Company's requirements. We expect our business partners to know, accept and comply with our Code of Ethics.

We operate a whistleblowing hotline for reporting corruption and fraud, but reports can also be made via email or over the phone. We also provide whistleblowers with the possibility of anonymity.

In all cases of suspected corruption or fraud, we conduct an investigation in accordance with our internal rules of procedures. The ALTEO Group firmly stands up for the principle that all forms of retaliation or discrimination are unacceptable against whistleblowers who report suspected corruption or fraud, even if a bona fide report does not result in the identification of any illegal or inappropriate acts.

In 2022, no cases of suspected corruption came to the Company's knowledge.

# 1.19.6 RISK MAP – Corruption index

In 2022, for the eighth consecutive year, the ALTEO Group has prepared a compliance risk map using a questionnaire to measure and assess the Group-level compliance risks in finances, accounting, human resources, corporate management and publicity in order to eliminate the potential for corruption, fraud and abuse.

The questionnaire was made available to 28 executives. In order to fill the gaps identified by the questionnaire, the Ethics, Compliance and Control entity organizes regular meetings and provides ongoing support to the business areas on all compliance issues.

## 1.19.7 Employment policy

The ALTEO Group's employment policy focuses on retaining employees and attracting and integrating new employees. We create an effective teamwork culture: we consider developing an innovative corporate culture and establishing standards of behavior key strategic objectives. The Group believes that the loyalty and motivation of their employees are founded on the stable workplace, good working conditions, complex tasks and competitive wages provided by the Group. The physical safety of our employees always comes first; we focus on their long-term commitment, assess their wellbeing through different measurements and forums, and make efforts to maintain a partner like relationship with the Works Council. Every year, we provide our employees with a cafeteria allowance and a variety of benefits, making the elements available as widely as possible in accordance with the relevant laws.

At the end of 2022, the closing workforce headcount was 307, which is 21 more than in 2021; there were 5 part-time and 302 full-time employees. The number of employees with indefinite term contracts was 307. In 2022, 78% of the staff members were men and 22% were women. This gender ratio is basically defined by the nature of the energy sector, as most of the staff deal with the operation of power plants. At the same time, the Company has a clear commitment to diversity and equal opportunities, and will continue to work towards ensuring them in 2022 and 2023.

ALTEO Plc. is considered an attractive workplace, as evidenced not only by the number of new entrants, but also by the rate of staff turnover at 9.9%.

The Group consciously seeks to increase the proportion of the young generation within the organization, since the management of the Company believes that ALTEO Group can provide

professional development and great opportunities to them. This is a fundamental criterion of maintaining ALTEO Group's quality services and reliable work performance, as the age pyramid of colleagues with extensive expertise and work experience, who in many cases have been working in the energy sector for 30 years, is very constrictive (38.8% of our employees are over 50), with many set to retire in the coming years, and the Company strives to recruit highly-trained and committed young employees to the positions that will be opening up down the line.

The expertise and experience obtained in various fields of the energy industry are the core values of ALTEO Group. To ensure that ALTEO Group can provide high-quality services to its partners, it enables its employees to deepen their knowledge via regular training courses and conferences. The objectives of the courses are to enable our employees to improve their efficiency, to acquire critical qualifications for their work, and to update and complement their existing knowledge base. The training offerings also include compulsory courses prescribed by law or by internal regulations, as well as internal knowledge sharing.

### 2 Statements of the issuer

### 2.1 Use of non-audit services

In 2022, the ALTEO Group did not use any audit services provided by BDO Magyarország Könyvvizsgáló Kft.

# 2.2 Corporate governance statement

The information in this Chapter reflects the situation as at December 31, 2022 and, therefore, does not include the proposals of the Extraordinary General Meeting to be held on April 3, 2023 and any decisions that may be taken on the basis of such proposals, which may have an impact on the following.

The Group's parent company, ALTEO, prepares its corporate governance statement in accordance with the Responsible Corporate Governance Recommendations of Budapest Stock Exchange Ltd. and publishes it in a separate document upon approval by the Company's General Meeting. The Company only provides a summary in this business report.

The Board of Directors is the main decision-making body of the Group's parent company that governs the Group and monitors its day-to-day operation on the basis of effective laws, the Articles of Association and the resolutions passed by the General Meeting, as well as the Supervisory Board and the Audit Committee.

The members of the Board of Directors are elected by the General Meeting for a term of up to five years. Members of the Board of Directors elect the Chair of the Board of Directors and the member entitled to hold the title of CEO ("CEO") from among themselves. The Group has no nomination committee or remuneration committee; the remuneration of members of the Board of Directors is determined by the General Meeting. The Board of Directors consists of five members.

The Board of Directors is entitled and required to decide on all issues that, by virtue of the provisions of the law or the effective Articles of Association, do not fall within the competence of the General Meeting, the Supervisory Board or the Audit Committee.

The member of the Board of Directors entitled to hold the title of CEO is at the head of the Group's work organization and is responsible for managing and monitoring the Company's operations in accordance with the resolutions of the General Meeting and the Board of Directors. The CEO acts on and is entitled to decide all issues concerning the Group's operational management that do not fall within the exclusive competence of the Board of Directors as a body or the General Meeting according to the Articles of Association and the rules of procedure of Board of Directors. During the day-to-day operations of the Group, the CEO works with members of the management responsible for each function to make decisions.

The CEO is assisted in the day-to-day operational management of the Group by management, the members of which are responsible for functions within their scope of responsibility.

The Supervisory Board of the Group's parent company acts as a body under mandate from the General Meeting. Members of the Supervisory Board are required to act in person; agency is not allowed in the activities of this body. Members of the Supervisory Board may not be instructed in that capacity by their employer or shareholders of the Company. Members of the Supervisory Board are elected by the General Meeting for a definite term of up to five years. Members of the Supervisory Board can be removed at any time and may be reelected upon the expiry of their mandates. The General Meeting decides on the remuneration of members of the Supervisory Board. The Chair of the Supervisory Board is elected by the Supervisory Board from among its members. The Supervisory Board sets out its own rules of procedure, which are then approved by the General Meeting. The Supervisory Board currently consists of five members, three of whom are independent individuals.

The Audit Committee verifies the Group's accounting regime, comments on its annual report prepared pursuant to the Accounting Act, monitors compliance with professional requirements and conflict of interest rules applicable to auditors and performs the tasks specified in its rules of procedure.

Within the scope of the Company's risk assessment activities, business, financial, technical, commercial, legal and compliance functions supervised by members of management work together and assess the types of risks involved based on reports prepared by each function and presented to the appropriate decision-making body or management member at specific intervals and identify the actions needed to manage risks.

The assessment of financial risks is a part of every planning and forecasting process as well as preparing new investment decisions. Decisions regarding risks identified during planning and forecasting and how they should be managed are made. For new investments, the management of expected risks is already covered by the proposal.

In developing its Compliance Management System, the Company assigned Compliance its place within the corporate structure, determined its scope of competence and its responsibilities, the Compliance Committee was set up, the risk map of the Group was drawn up on the basis of executive self-assessments, the regulation and the procedural rules of compliance audits (conflict of interest, business partner due diligence, ethics and compliance audits) were developed, and the Code of Ethics constituting a key component of the program was also created.

The implementation of the Compliance Management System is the responsibility of the Director of Ethics, Compliance and Control, pursuant to a mandate from the CEO. The compliance manager is responsible for ensuring compliance with the applicable laws, internal policies and the Company's Code of Ethics, for identifying unethical, unlawful or excessive business non-compliance, for assigning responsibilities, initiating corrective measures and following up on actions taken by business areas. They are also responsible for delivering compliance policy training, conducting conflict of interest assessments and initiating measures, supporting operation complying with data protection laws, promoting fraud-free and corruption-free operation, supporting the selection of appropriate business partners, supporting the establishment of the information security requirements and criteria required by the law, and supporting the establishment of asset and human security requirements and criteria.

The Ethics, Compliance and Control organization fundamentally pursues a supportive, preventive and control activity, with these roles enforced collectively, aimed at preventing damages and abuse, and minimizing risks across the entire operation of the Company.

## 2.3 The issuer's statement pursuant to Section 3.4.1 of the Decree No. 24/2008 (VIII. 15.) of the Minister of Finance

The Company declares that its consolidated Financial Statements and Business Report for the year 2022 were prepared in accordance with the International Financial Reporting Standards as adopted by the EU, based on the Company's best knowledge, providing a true and fair view of the assets, liabilities, financial situation, profit and loss of the Company as an issuer and the companies involved in the consolidation.

The Company also declares that its consolidated Annual Report for the year 2022 provides a true and fair view of the situation, development and performance of the issuer and the companies involved in the consolidation, outlining the risks and uncertainties likely to arise in the remainder of the fiscal year.

#### 2.4 Statement of the issuer on the independent audit of the report

The Company declares that the data of this Annual Report were audited by an independent auditor.

The independent auditor's report was published as part of the Consolidated Financial Statements.

#### 2.5 Authorization for publication of the Annual Report

This Annual Report was discussed by the Group's Board of Directors and authorized for publication on March 30 2023.

Budapest, March 30, 2023

On behalf of ALTEO Plc.:

**Attila László Chikán** Member of the Board of Directors, CEO **Zoltán Bodnár** CFO

## **Separate Financial Statements**

## of ALTEO Energiaszolgáltató Nyilvánosan Működő Részvénytársaság

for the fiscal year ended on December 31, 2022 in accordance with the International Financial Reporting Standards as adopted by the EU



### Explanation of the abbreviations used in the financial statements:

Abbreviation	Explanation		
ARO	Asset Retirement Obligation		
BGS	Bond Funding for Growth Scheme – the bond program of the Central Bank of Hungary		
BoD	Board of Directors		
BSE	Budapest Stock Exchange		
BUBOR	Budapest Interbank Offered Rate		
Capital Market Act	Act CXX of 2001 on the Capital Market		
CGU	Cash-generating Unit		
Company	ALTEO Energiaszolgáltató Nyilvánosan Működő Részvénytársaság		
EBITDA	Earnings Before Interest, Taxes, Depreciation and Amortization (typically: impairment)		
Electricity Act	Act LXXXVI of 2007 – on Electricity		
EPS	Earnings per Share		
ESOP	Employee Share Ownership Program		
EUA	European Emission Allowances		
FVTPL	Fair Value through Profit or Loss		
Gas Supply Act	Act XL of 2008 on Natural Gas Supply		
HEPURA	The Hungarian Energy and Public Utility Regulatory Authority		
	(formerly known as: Hungarian Energy Office)		
HTM	Financial instruments held to maturity		
HUF thousand	HUF thousand		
IFRIC/SIC	Interpretations of the International Financial Reporting Standards		
IFRS	International Financial Reporting Standards		
KELER	Központi Értéktár Zártkörűen Működő Részvénytársaság		
	(Central Treasury Private Limited Company)		
MAVIR	Magyar Villamosenergia-ipari Átviteli Rendszerirányító		
	Zártkörűen Működő Részvénytársaság		
O&M	Operation and Maintenance contract		
PM	Ministry of Finances		
R&D	Research and development – Innovation		
SB	Supervisory Board		

### **Table of Contents**

Sepa	arate Financial Statements	0
l.	Numeric reports of the financial statements	5
II.	General information and significant accounting policies and the basis for the preparation of t	:he
	financial statements	10
	1. Statement of IFRS compliance	10
	2. Statement of compliance with decrees of the Ministry of Finance	10
	3. Statement of compliance with Act CXX of 2001 on the Capital Market	10
	4. Introduction to ALTEO Nyrt.	10
	5. Basic information of ALTEO Nyrt.	11
	6. The basis for preparation of the financial statements	13
	7. Significant accounting policies	14
	8. Description of risks	35
1.	Risks stemming from the legal system	36
2.	Macroeconomic factors	36
3.	Taxation	37
4.	State of danger in Hungary	37
5.	Energy emergency	37
6.	Risks related to the United Kingdom leaving the European Union (Brexit)	37
7.	Energy market regulation	38
8.	Regulated prices	38
9.	Electricity balancing reserve capacity system risks	38
10.	Changes to network connection rules	38
11.	Government grants	39
12.	CO <sub>2</sub> emission market, CO <sub>2</sub> quota allocation system and CO <sub>2</sub> quota prices	39
13.	Changes in technology	39
14.	Competitive situation	40
15.	Funding risk	40
16.	Foreign exchange rate changes	40
17.	Impact of international market developments on domestic trade	41
18.	Risk of changing natural gas, electricity and heat energy price margins	41
19.	Environmental legislation	41
20.	Risks related to the spread of COVID-19	41
21.	Illness of the workforce	42
22.	War risks	42
23.	Risks arising from operating the Virtual Power Plant	42
24.	Political risks	42
25.	Weather-dependent energy production	43
26.	The impact of weather on heat use	43
27.	Risks of growth	43
28.	Risks stemming from acquisitions, buying out projects and companies	44
29.	Risks related to power plant project development and green-field investment	44
30.	Large-scale, customized projects	44
31.	Energy trade risks	44
32.	Operating risks	45
33.	Fuel risk	46
34.	Renewing and/or refinancing outstanding debts	46
35.	Information technology systems	46
36.	Wholesale partner risks	46
37.	Dependence on third-party suppliers	47

38.	Buye	r risk	47
39.	The r	isk of key managers and/or employees leaving the Company	47
40.	The r	isk of introducing and using new power plant technologies	47
41.	Offici	al decisions	48
42.	Key li	censes and qualifications	48
43.	The r	isk of not fulfilling the obligations associated with operating its own balancing group	48
44.	Risks	related to the RPM business	48
45.	Optic	ons to purchase certain means of production	49
46.	Busin	ess relationships associated with the Owners' Group	49
47.	The r	isk of being categorized as a de facto group of companies	49
48.	Taxat	ion	50
49.	Envir	onmental risks	50
50.	Risk o	of bankruptcy and liquidation proceedings	50
51.	Any c	liscrepancies between the data in the consolidated and IFRS reports and the data in the rep	orts
	prepa	ared in line with the Hungarian Accounting Standards (HAS)	51
52.	The r	isk of entering new geographical markets	51
III.	Chan	ges in accounting policies, potential impact of IFRSs and IFRICs not yet effective as at the	
	repoi	ting date of the financial statements and earlier application	51
IV.	Critic	al estimates used in preparing the financial statements and other sources of uncertainty	52
V.	State	ments of profit or loss and of financial position	54
	1.	Revenue	54
	2.	Material expenses	55
	3.	Personnel expenses	56
	4.	Depreciation and amortization	57
	5.	Capitalized own production	57
	6.	Other revenues and expenses, net	58
	7.	Finance income, expenditures, net	59
	8.	Income taxes in profit or loss	59
	9.	Fixed and intangible assets	62
	10.	Long-term loans given	64
	11.	Shares in subsidiaries:	65
	12.	Deferred tax liabilities	66
	13.	Lease receivables	67
	14.	Inventories	68
	15.	Trade receivables	68
	16.	Other receivables and income tax receivables	69
	17.	Application of the expected loss model (ECL – Expected Credit Loss) to financial assets	70
	18.	Cash and cash equivalents	71
	19.	Elements of equity	71
		Shares traded: 72	
		Share Premium – reserves	72
		Retained earnings 73	7.4
		Share-based payments reserve	74
	20.	Cash flow hedge reserve	78
	21.	Equity correlation table required as part of Section 114/B of the Accounting Act, computation of the idea of the Accounting Act, computation of	
	22	of dividend constraint Section 114/A of the Accounting Act	79
	22.	Provisions – Non-current liabilities	79
	23.	Debts on the issue of bonds Other lang term leans and harrowings	80
	24. 25	Other long-term liabilities, long-term loans and borrowings	81
	25. 26	Lease liabilities  Deferred income	84
	26. 27	Deferred income	85 96
	27.	Financial liabilities – conditions	86

	28.	Trade payables	87		
	29.	Short-term loans and borrowings, other short-term liabilities and accruals	87		
	30.	Advances received	88		
	31.	Income tax liabilities	88		
	32.	Operating segments	89		
	33.	Related party disclosures	89		
	34.	Financial risks, their management and the sensitivity analysis	91		
	35.	Contingent liabilities	93		
	36.	Significant events after the reporting date	94		
	37.	Litigation and claims	95		
	38.	Economic relations subject to legal proceedings	95		
	39.	Fair value measurement disclosures	96		
	40.	Contractual assets and liabilities	97		
	41.	Disclosure of interests in other entities	98		
	42.	The auditor, the audit fee and non-audit services	98		
	43.	Approval of the disclosure of the financial statements	99		
	44.	ALTEO members on the reporting date	100		
1.	Info	rmation on the Group	101		
2.	Acqi	uisitions and divestments	102		
3.	Transformations				

The financial statements consist of 102 pages.

### I. Numeric reports of the financial statements

# ALTEO Nyrt. Statement of income and statement of other comprehensive income Period: 01/01/2022-12/31/2022

(Negative values are denoted by parentheses.)	Note	2022 12 months data in HUF thousand	2021 12 months data in HUF thousand	
Revenues	1.	24 812 560		
Material expenses	2.	(5 456 898)	(4 053 835)	
Personnel expenses	3.	(5 757 621)	(4 189 712)	
Depreciation and amortization	4.	(704 636)	(460 830)	
Capitalized own production	5.	245 373	207 697	
Other revenues, expenses, net	6.	(238 310)	(85 569)	
Operating profit or loss		12 900 468	5 180 072	
Income from financial transactions	7.	3 587 838	2 258 848	
Expenses from financial transactions	7	(812 196)	(571 571)	
Profit or loss on financial transactions (-)	7	2 775 642	1 687 277	
Profit or loss before taxes		15 676 110	6 867 349	
Income taxes	8.	(1 649 123)	(605 231)	
Net profit or loss		14 026 987	6 262 118	

(Negative values are denoted by parentheses.)	Note	2022 12 months data in HUF thousand	2021 12 months data in HUF thousand
Other comprehensive income (after income tax)	20.	-	-
Reserves relating to derivative transactions	20.	-	-
Other comprehensive income from cash flow hedges	20	-	-
from cash flow hedges into profit/loss	20.		
Comprehensive income		14 026 987	6 262 118

The notes constitute an integral part of the financial statements. The references in the Notes refer to Chapter V of the financial statements

## ALTEO Nyrt. Statement of financial position for December 31, 2022

#### **Assets**

(Negative values are denoted by parentheses.)		12/31/2022	12/31/2021	
(Negative values are denoted by parentneses.)	Note	<b>HUF thousand</b>	<b>HUF thousand</b>	
Non-current assets		23 083 877	21 392 355	
Property, plant and equipment	9.	2 650 943	2 191 124	
Other intangible assets	9.	401 207	304 405	
R&D	9.	307 270	354 426	
Rights of use	9.	1 031 186	1 006 221	
Long-term loans given	10.	7 084 527	7 023 220	
Long-term share in subsidiary	11.	11 608 644	10 512 859	
Long-term participation in associate	11.	100	100	
Current assets and		32 051 527	13 440 654	
assets held for sale		32 031 327	15 440 654	
Inventories	14.	1 499 000	1 072 351	
Trade receivables	15.	10 778 950	6 797 338	
Other short-term receivables and accruals	16.	9 825 460	2 649 641	
Cash and cash equivalents	18.	9 948 117	2 921 324	
TOTAL ASSETS		55 135 404	34 833 009	

The notes constitute an integral part of the financial statements.

The references in the Notes refer to Chapter V of the financial statements

## ALTEO Nyrt. Statement of financial position for December 31, 2022

#### **Equity and liabilities**

(Negative values are denoted by parentheses.)	Note	12/31/2022 HUF thousand	12/31/2021 HUF thousand
Equity		26 450 497	14 470 592
Issued capital	19.	249 066	242 235
Share Premium – Reserves	19.	6 435 484	5 237 704
Retained earnings	19.	21 225 491	9 197 528
Share-based payments reserve	19.	(1 459 544)	(206 875)
Long-term liabilities		16 442 603	14 724 291
Deferred tax liabilities	12.	1 467 513	331 180
Provisions	22.	15 500	15 500
Debts on the issue of bonds	23.	12 658 274	12 658 274
Other long-term liabilities	24.	914 215	294 408
Lease liabilities - long	25.	867 742	854 316
Deferred income	26.	519 359	570 613
Short-term liabilities		12 242 304	5 638 126
Short-term bond payables	23.	35 599	2 375 128
Lease liabilities - short	25.	196 077	168 970
Trade payables	28.	584 301	652 527
Short-term loans and borrowings	29.	7 735 000	-
Other short-term liabilities and accruals	29.	3 377 367	2 298 514
Advances received	30.	60 853	8 989
Income tax liabilities	31.	253 107	133 998
TOTAL EQUITY and LIABILITIES	-	55 135 404	34 833 009

The notes constitute an integral part of the financial statements. The references in the Notes refer to Chapter V of the financial statements.

## ALTEO Nyrt. Statement of Changes in Equity for the period ended on December 31, 2022

Data in HUF thousand	Issued capital Extract from company register 19.1	Issued capital repurchased 19.1	Issued capital under the IFRS (extract from company register-withdrawn) 19.1	Share Premium – Reserves total 19.2	Retained earnings 19.3	Share-based payments reserve 19.4	Total equity
1.1.2021	242 328	(9 356)	232 972	4 717 549	3 390 685	169 690	8 510 896
Implementation of employee share award program							
through shares	-	48	48	4 252	-	-	4 300
Purchase of own shares	-	(3 118)	(3 118)	(290 601)	-	=	(293 719)
Exercise of ESOP I option	-	-	-	62 819	-	(62 819)	-
Completion of ESOP I	-	7 221	7 221	267 159	-	-	274 380
Cash transferred to ESOP organization	-	-	-	(100 000)	-	-	(100 000)
Own shares transferred to ESOP organization	-	5 112	5 112	(5 112)	-	-	-
Non-controlled ESOP participation	-	-	-	575 020	-	(575 020)	-
Receivable form ESOP organization	-	-	-	6 618	-	-	6 618
Recognition of share benefits against profit or loss	-	-	-	-	-	261 274	261 274
Dividend payment	-	-	-	-	(455 275)	-	(455 275)
Comprehensive income in the period	-	-	=	=	6 262 118	-	6 262 118
12.31.2021	242 328	(93)	242 235	5 237 704	9 197 528	(206 875)	14 470 592
Implementation of employee share award program							
through shares	-	16	16	2 645	-	-	2 661
Share premium capital increase (private, 545,200 shares)	6 815	-	6 815	1 129 927	=	=	1 136 742
Cash transferred to ESOP organization	-	-	=	2 063	=	(1 460)	603
Cash transferred to ESOP organization							
used to acquire shares	-	_	=	-	-	(1 136 742)	(1 136 742)
Cash transferred to ESOP organization							
used to acquire shares	-	-	-	-	-	(298 540)	(298 540)
ESOP operating cost	=	-		=	(2 874)	=	(2 874)
Recognition of share benefits against profit or loss	=	-		=	-	184 073	184 073
Rounding	=	-		=	(4)	=	(4)
Dividend approved for 2021	-	-	-	63 145	(1 996 146)	_	(1 933 001)
Comprehensive income in the period	-	-	-	-	14 026 987	_	14 026 987
12.31.2022	249 143	(77)	249 066	6 435 484	21 225 491	(1 459 544)	26 450 497

The notes constitute an integral part of the financial statements. The references in the Notes refer to Chapter V of the financial statements.

The Equity correlation table required as part of Section 114/B of the Accounting Act is presented in Note 21.

### Statement of Cash Flows of ALTEO Nyrt.

#### Period: 01/01/2022-12/31/2022

		12/31/2022	12/31/2021	
	Note	HUF thousand	HUF thousand	
Profit or loss before taxes		15 676 110	6 867 349	
Interest income and interest expenses, net loss (gain)	7.	(304 508)	198 957	
Dividend (income)	7.	(1 767 701)	(1 930 000)	
Unrealized exchange rate differences (loss/gain)	7.	19 078	8 424	
Effect of depreciation on profit or loss	4.	704 636	460 830	
Profit/loss on scrapping of production and other machinery	9.	16 030	415	
Recognition of impairment and forgiveness in profit or loss	6.	237 774	137 061	
Provisions recognized and released	6.	-	-	
Deferred income increase (decrease)	26.	(51 254)	173 373	
Exchange rate effect of other comprehensive income	20.	-	-	
Share-based payment cost	19.	830 840	252 853	
Changes in deferred tax	8.	1 136 333	283 342	
Profit or loss on derecognizing fixed assets	6.	1 028	582	
Net cash-flow of business activity without change in current assets		16 498 365	6 453 186	
Inventories (increase) and decrease	14.	(426 649)	(669 533)	
(Increase) and decrease in trade receivables, other receivables,	1 5	, ,	, ,	
accrued income and deferred charges	15.	(12 019 113)	(4 334 326)	
(Increase) and decrease in other financial assets	16.	-	128 949	
Increase and (decrease) in trade payables, other liabilities, accrued	28.			
expenses and deferred income	20	1 240 854	(91 570)	
Advances received (increase) and decrease	30.	51 864	(37 511)	
Change in net current assets		(11 153 044)	(5 003 991)	
Operating cash flow before taxes		5 345 321	1 449 195	
Effect of income taxes on profit or loss		(1 649 123)	(605 231)	
Cash generated / (used) in operating activity	7.	3 696 198	843 964	
Interests received on deposits and investments  Purchase of production and other machinery, and intangible assets	7. 9.	1 000 735 (1 015 818)	174 048 (1 836 414)	
Investment in acquiring businesses (net of cash)	11.	,	,	
Revenue from the sale of production and other machinery, and	11.	(585 332)	(16 852)	
intangible assets	6.	2 637	826	
Long-term loans given - disbursement	10.	(471 619)	(1 301 000)	
Long-term loans given - repayment	10.	231 570	982 866	
Cash generated / (used) in investment activities		(837 828)	(1 996 526)	
Interest paid	7.	(577 918)	(366 596)	
Loans, bonds, credits and liabilities borrowed	29.	7 735 000	-	
Loans, bonds, credits and liabilities repaid	23.	(3 233 340)	25 603	
Change in leases	25.	(4 427)	-	
Capital increase, purchase of own shares	19.	1 133 865	-	
Transfer of ESOP cash and cash equivalents and other transactions	19.			
with owners	19.	(1 434 680)	(100 000)	
Dividend received	7.	2 502 000	1 930 000	
Dividend payment	7.	(1 933 001)	(455 275)	
Cash generated / (used) in financing activities		4 187 499	1 033 732	
Changes in cash and cash equivalents		7 045 870	(118 830)	
Opening cash and cash equivalents	18.	2 921 324	3 048 578	
Cash exchange gains/losses	7.	(19 078)	(8 424)	
Closing cash and cash equivalents	18.	9 948 117	2 921 324	

The notes constitute an integral part of the financial statements. The references in the Notes refer to Chapter V of the financial statements.

## II. General information and significant accounting policies and the basis for the preparation of the financial statements

#### 1. Statement of IFRS compliance

ALTEO Energiaszolgáltató Nyrt. (the "Company") declares that its separate Financial Statements as of the parent company for the year 2022 were prepared in accordance with the International Financial Reporting Standards as adopted by the EU, based on the Company's best knowledge, providing a true and fair view of the assets, liabilities, financial situation of the Company as an issuer, as well as of its profit and loss. Furthermore, the Company declares that its separate Financial Statements of the parent company for the year 2022 provide a true and fair view of the situation, development and performance of the issuer, outlining the main risks and uncertainties.

#### 2. Statement of compliance with decrees of the Ministry of Finance

ALTEO Energiaszolgáltató Nyrt. (the Company) represents and warrants that with regard to its individual data reporting obligations as parent company for 2022 it has complied with the statutory requirement concerning its disclosure obligation regarding publicly traded securities as set out in Decree 24/2008 (VIII. 15.) of the Minister of Finance. The Company has fully complied with the requirements set out in Annex 1 to the aforementioned legislative provision.

#### 3. Statement of compliance with Act CXX of 2001 on the Capital Market

ALTEO Energiaszolgáltató Nyrt. (the Company) states that with regard to its individual data reporting obligations as parent company for year 2022 it has complied with the legal obligations concerning its disclosure obligation set out in Section 54 of Act CXX of 2001 on the Capital Market.

#### 4. Introduction to ALTEO Nyrt.

ALTEO Nyrt. is an energy and engineering service provider listed on the Equities Prime Market of the BSE, its scope of business activities includes the operation of renewable-based energy generating and trading companies based as well as industrial energy management. We provide our customers with a reliable and environmentally responsible energy supply management based on the sustainable use of renewable energy.

ALTEO is a dynamically developing company, and we are always on the lookout for new opportunities for investment and growth and we work continuously to ensure that we provide our customers and partners with the most innovative range of services of the highest quality in an effort to achieve a continuous increase in shareholder value.

The shares of the company, admitted to the Budapest Stock Exchange in 2010, have been listed on the Equities Prime Market of the BSE since 2018, but ALTEO is a member of the Hungarian stock exchange through its corporate bonds as well.

ALTEO strives to be not only a financially profitable, but also environmentally and socially sustainable and responsible energy company. Throughout its operations, it is constantly seeking solutions that can respond to the challenges of energy supply in a sustainable and also profitable manner.

This is an extremely popular concept in western countries but still relatively new in Hungary, with ALTEO as a responsible company being one of the first representatives in the country. The essence of impact investment is for a given investment to be also socially and environmentally sustainable, in addition to generating financial returns. It is important to emphasize that the three factors together make up this investment strategy, so in terms of its positive impact on the environment and society, it is not a donation: return is clearly one of the most important measures of investment also in this case.

#### 5. Basic information of ALTEO Nyrt.

The Company was founded on April 28, 2008 as a private limited company for an indefinite period of time. The legal form was changed to public limited company as of September 6, 2010 and the company was listed on the Budapest Stock Exchange.

Basic information of ALTEO Nyrt.					
The Company's name	ALTEO Energiaszolgáltató				
	Nyilvánosan Működő Részvénytársaság				
The Company's abbreviated name	ALTEO Nyrt.				
Registered office and center of operations of the	H-1033 Budapest, Kórház utca 6-12.				
Company					
The Company's telephone number	+36 1 236 8050				
The Company's central electronic mailing address	info@alteo.hu				
The Company's web address	www.alteo.hu				
The Company's place of registration,	Budapest				
date of registration	April 28, 2008				
Company registration number	Cg.01-10-045985				
The Company's tax number	14292615-2-44				
The Company's EU VAT number	HU14292615				
The Company's statistical code	14292615-7112-114-01				
Duration of the Company's operation	indefinite				
The Company's legal form	public limited company				
Registered core activity of the Company	Engineering activities and related technical				
	consultancy (Hungarian NACE 7112'08)				
Governing law	Hungarian				
The Company's share capital	HUF 249,143,425				
Date of the effective Articles of Association	11/07/2022				

#### Ownership structure of the Company

The majority shareholder of the Company is Wallis Asset Management Zártkörűen Működő Részvénytársaság (H-1055 Budapest, Honvéd utca 20, company registration number: 01-10-046529). The Company's ultimate parent company as at December 31, 2021 was WALLIS PORTFOLIÓ Korlátolt Felelősségű Társaság (H-1055 Budapest, Honvéd utca 20, company registration number: 01-09-925865). The shareholders of this entity are all private individuals. Ownership structure of ALTEO Nyrt. based on the share register as at December 31, 2022:

Present shareholders of the Company based	Quantity (	of shares)	Face value (H	UF thousand)	Ownership ratio (%)		
on the share register as at December 30, 2022	2022	2021	2022	2021	2022	2021	
Wallis Asset Management Zrt. and its subsidiaries	10 278 009	12 274 864	128 475	153 436	51,57%	63,32%	
Consortium led by MOL RES Investments Zrt.	1 991 040	-	24 888	-	9,99%	0,00%	
Members of the Board of Directors, the Supervisory Board and the Executive Board	914 324	923 509	11 429	11 544	4,59%	4,77%	
Repurchased own shares	6 220	7 487	78	94	0,03%	0,04%	
ALTEO ESOP Organization	1 158 263	477 363	14 478	5 967	5,81%	2,46%	
Free float	5 583 618	5 703 051	69 795	71 288	28,01%	29,41%	
TOTAL	19 931 474	19 386 274	249 143	242 328	100,00%	100,00%	

The publicly issued shares of the Company are listed on the Budapest Stock Exchange; the closing exchange rate of the shares on the last trading day of 2022 (on December 30) was HUF 3,200, which is 46.78% higher than the same value in the last year (HUF 2,180). The share trading volume in 2022 was 2,386,394 shares in the value of HUF 6,111 million.

In its Resolution No. H-KE-III-77/2023. dated February 3, 2023, the Central Bank of Hungary (hereinafter: "Supervisory Authority") approved the statutory public takeover bid submitted (and amended on February 2, 2023) by MOL RES Investment Zrt. designated offeror wholly owned by MOL and Főnix Private Equity Fund managed by Diófa Alapkezelő Zrt., and Riverland Private Equity Fund managed by Indotek-Investments Zrt. as persons acting in concert for the purchase of registered ordinary shares issued by ALTEO Energiaszolgáltató Nyilvánosan Működő Részvénytársaság (hereinafter: "Alteo") with a face value of HUF 12.5 each (ISIN identifier: HU0000155726) on December 16, 2022 to obtain control exceeding the level specified in Section 68(1)b) of Act CXX of 2001 on the Capital Market (hereinafter: "Capital Market Act"). The offer price per share specified in the statutory public takeover bid was HUF 3,040. The first day of the period open for issuing a declaration of acceptance regarding the statutory public takeover bid is February 10, 2023 (09:00 a.m.), while the last day of that period is March 13, 2023 (03:00 p.m.).

#### Scopes of consolidation

The Company's parent company involving it in consolidation is WALLIS PORTFOLIÓ Kft.

ALTEO Nyrt., as parent company, is obligated to prepare a consolidated annual report and a consolidated business report. In accordance with Section 10 (2) of the effective Act C of 2000 on Accounting, the Company complies with its consolidation obligation by publishing a report and a Board of Directors report compiled in accordance with the IFRSs.

#### 6. The basis for preparation of the financial statements

These Financial Statements were prepared in accordance with Act C of 2000 on Accounting ("Accounting Act") as currently in force. In accordance with the Accounting Act's rules for the preparation of IFRS financial statements, the International Financial Reporting Standard ("IFRS") established by the International Accounting Standards Board ("IASB"), as endorsed by the European Union, applies. Where an IFRS does not provide detailed guidelines for certain rules but the Accounting Act has such rules, the provisions of the Accounting Act shall be applied.

These financial statements present the financial position, performance and financial situation of ALTEO Energiaszolgáltató Nyilvánosan Működő Részvénytársaság. The Company first published separate financial statements prepared under IFRS for its 2017 business year.

Beside the above, the Company prepared the financial statements considering the provisions of Decree No. 24/2008 (VIII. 15.) of the Minister of Finance on the detailed regulations on information obligation in connection with the securities trade on the stock exchange and Act CXX of 2001 on the Capital Market.

These financial statements contain information for a comparable period and were prepared based on the same principles.

#### Going concern requirement

The Company's Board of Directors determined that the Company will be able to continue as a going concern, which means that there are no signs that would imply that the Company intends to terminate or significantly reduce its operations in the foreseeable future (within one year from the reporting date).

#### Critical accounting assumptions and estimates

The Company generally measures its assets on a historical cost basis, except for cases where a given item should be measured at fair value under the IFRSs. In the financial statements the trading financial instruments, the derivatives and in certain situations the assets held for sale had to be evaluated at fair value.

#### Preparation, approval and publication of the financial statements

The Company's CEO acting on behalf of the Board of Directors ensures that the Company's financial statements and the related Separate Business (Management) Report are prepared. The Board of Directors publishes the finished financial statements and the Separate Business (Management) Report and submits them to the General Meeting after having them reviewed by the Supervisory Board.

The Company publishes its financial statements at its places of disclosure.

#### The Company's places of disclosure

- On the electronic reporting portal operated by the Ministry of Justice (www.e-beszamolo.im.gov.hu),
- on the website operated by the Central Bank of Hungary www.kozzetetelek.mnb.hu,
- on the website of the Budapest Stock Exchange (www.bet.hu), and
- on its own website (www.alteo.hu).

The authorized signatories of the annual report are Attila László Chikán (H-1144 Budapest, Gvadányi utca 15. 8. ép. B. Iház. fszt. 2.), member of the Board of Directors, CEO, and Zoltán Bodnár (H-2045 Törökbálint, Honfoglalás utca 12.) CFO.

The person commissioned to control and lead the auditing tasks in accordance with Section 88 (9) of Act C of 2000: Dóra Éva Juhász Vadászné (registration number: 123304).

#### 7. Significant accounting policies

#### Presentation of the separate financial statements

The separate financial statements of ALTEO Nyrt. comprise the following (parts):

- separate statement of income;
- separate statement of financial position;
- separate statement of other comprehensive income;
- separate statement of changes in equity;
- separate statement of cash flows;
- notes to the separate financial statements.
- Management report

The Company is not required to prepare a report containing information on corporate tax because the Company and its consolidated affiliated companies publish a report in compliance with Article 89 of Directive 2013/36/EU of the European Parliament and of the Council, and that report contains the information covered by this chapter for all our activities and, in the case of the top-level parent companies, all the activities of all consolidated affiliated companies.

The Company presents the separate statement of income and the statement of other profit or loss in separate statements.

The Other comprehensive income line presents items that increase or decrease net assets (i.e. the difference between assets and liabilities) and where such decrease may not be recognized against any asset, any liability or profit or loss, but instead they change an element of equity directly in connection with the broadly defined performance of the Company. Other comprehensive income does not include, amongst others, equity transactions which result in a change in the available equity and transactions conducted by the Company with the owner acting in its capacity as owner.

#### Currency of presentation of the financial statements

The Company's functional currency is the Hungarian Forint. The financial statements were drawn up in HUF (presentation currency) and the figures displayed are in thousand HUF unless otherwise indicated. The foreign currency relevant to the Company is the Euro. The exchange rate of the currency in the reporting period was as follows (currency unit per HUF according to the exchange rates of the Central Bank of Hungary):

	Currency	12.31.2022	2022 average	12.31.2021	2021 average
euro (EUR)		400,25	391,33	369,00	358,57

#### Significant decisions regarding presentation

The financial statements cover a period of one calendar year. The reporting date of the financial statements for each year is the last day of the calendar year, i.e. December 31. The Company prepares and publishes separate financial statements annually. No interim separate financial statements are prepared.

The financial statements contain one set of comparative data, except when the figures for a period had to be restated or when the accounting policies had to be amended. In such cases, the opening figures of the statement of financial position for the comparative period are also presented.

In the event an item needs to be reclassified for comparative presentation purposes (e.g. due to a new line in the financial statements), the figures for the previous year are adjusted by the Company so as to ensure comparability.

The Company discloses operating segment information in the notes to the financial statements. Operating segments are determined in accordance with the strategic requirements of the management.

The Company's management established the following segments:

Name of segment	Description of segment
Operation Business	Operation and maintenance of power plants
Ventures and Power Plant	Construction-installation activities
Construction Business	
Other (admin and management)	Other non-segment activities and central administration.

The activity of the Company is limited to Hungary only, the management did not consider it necessary to establish regional segments for the area of the country.

#### Changes in comparative data

The previous IFRS financial statement of the Company was drawn up for the fiscal year of 2021. The financial statements contain one set of comparative data, except when the figures for a period had to be restated or when the accounting policies had to be amended. In such cases, the opening carrying values for the comparative period are also presented by the Company.

In the event that an item needs to be reclassified for presentation purposes (e.g. due to a new line in the financial statements), the figures for the previous year are adjusted by the Group so as to ensure comparability. There were no reclassifications in 2022.

#### Accounting policies related to the separate statement of income

#### Revenues

The Company accounted for its revenues in accordance with the rules of IFRS 15.

IFRS 15 established a unified model for revenues originating from contracts. With the help of the unified five step model the standard determines when and in what amount do revenues have to be recognized. The standard states explicit expectations for the situation when several elements are transferred to the customer at the same time. IFRS 15 describes two methods for timing the recognition of revenue: revenue accounted for at a given time and during a given period. The IFRS 15 standard also creates theoretical rules concerning what happens with the costs in connection with acquiring and providing — not recognized elsewhere — the contract. The standard does not apply to financial instruments; they are regulated by IFRS 9.

According to the IFRS 15 standard, revenue elements shall be accounted for in accordance with the termination of performance obligations. Performance obligations shall be considered as terminated when an entity transfers the control over the goods or services to the buyer. Revenues must be accounted for when the Company realized them – that is, if the Company contractually performed towards its customers and the financial settlement of the claim (the realization of the economic advantage in connection with the transaction by the company) is likely, and the amount of that and the related costs can be adequately (reliably) measured.

The Company does not recognize items collected on behalf of other entities to be recharged later as part of revenue because the Company has no control over these items. The Company identified the following as such items:

Name	Content of item
Products, services	If forwarding a given procurement (service or product) is done in the
acquired for third parties	same form in unchanged amount by the Company and no practical risk
in agent status and	arises on the part of the Company in connection with this, then reselling
forwarded in unchanged	is done in an "agency structure" and the item is no part of the revenue.
form	
Value added tax	Value added tax within the meaning of Act CXXVII of 2007.

In connection with the customer contracts, the Company applies the 5-step model specified in the standard. In most of the existing contracts, the date of performance is not separate from the billing period, therefore, the realization of the revenues is not separate from the actual billing. Regarding contracts where several elements are transferred (or are recognized as being transferred) to the buyer at the same time, the Company realizes of the revenue – allocates it to contractual elements or periods – according to the underlying economic content.

The following contracts or contractual elements are included in this category:

- general construction-installation contracts
- overhaul component in operation and maintenance contracts

In the case of general construction-installation contracts, revenues are accounted for depending on the stage of completion of the project in question. The determination of the stage of completion shall be performed proportionately to the ratio of any actually occurred costs to the total planned costs. If, in the case of the project as a whole, a loss may be expected, that expected loss must be accounted for immediately.

The Company performs individual assessments and investigations of its buyers' contracts. Due to the individual character of the contracts, the portfolio method is not applicable, either to the contract portfolio or any part thereof.

Wherever a contract or a contractual element contains a significant financing element which is more favorable than the market practice, with the deferral of payment exceeding one year, then that financial component must be recognized separately. In such cases, only the present value of the invoiced consideration can be accounted for as revenue. The Company found that its contracts do not contain such an element.

#### Contractual assets

If, in connection with a long-term contract, costs directly related to that contract incur where the return is guaranteed by the contract for the full contractual period, these costs shall be recognized as assets related to that contract and amortized over the term of the contract. Such elements may include various legal, intermediation and contingency fees.

The Company presents any proceeds from leases strictly related to its activities as revenues.

#### Expenses related to operation

Non-finance expenses are to be classified as follows:

- material expenses;
- personnel expenses;
- depreciation and amortization.
- Changes in the inventory of stocks produced by the Company
- Capitalized value of assets produced by the Company

#### Other revenues and expenses

Other income recognized by the Company includes the consideration for sales that cannot be classified as revenue, as well as any income that cannot be considered finance income or an item increasing other comprehensive income. Other expenses include those that are directly related to operations and are not classified as financial expenses or do not reduce other comprehensive income. Other income

and other expenses are recognized by the Company in the statement of profit or loss and other comprehensive income as net figures.

#### Finance income and expenses

The Company accounts for its finance income and expenses according to the IFRS 9 regulation.

IFRS 9 introduced the expected impairment model. The basis of determination is the expected impairment, as opposed to the objective, incurred (already happened) impairment. The expected impairment model brings the time of recognizing (occurrence) of impairments closer. The accepted model includes the simplified method that allows it for the entity to apply rules other than the complex ones in connection with certain financial assets (e.g.: trade receivables and similar instruments).

The IFRS 9 regulates hedge accounting as well; according to this, far more connections (economic phenomena) meet the application conditions of hedge accounting, and the previous conditions of compliance (extent of efficiency, proving the existence of efficiency) have been relaxed.

Dividend income and interest income are recognized as finance income. Interest income shall be accounted for on a pro rata temporis basis. Dividend income must be recognized if a final decision on dividend payment has been made by the entity disbursing such dividend. Interest expenses are calculated using the effective interest rate method and are classified as financial expenses. Exchange differences on foreign currency items (if not a part of other comprehensive income under IAS 21 – The Effects of Changes in Foreign Exchange Rates) are recognized by the Company in finance income. The Company shows finance income in its statement of profit or loss and other comprehensive income after offsetting.

#### Income taxes

The following are recognized as income tax:

- corporate tax (Act LXXXI of 1996 on Corporate Tax and Dividend Tax)
- local business tax (Act C of 1990 on Local Taxes)
- innovation contribution (Act LXXVI of 2014 on Scientific Research, Development and Innovation)

#### Offsetting

In addition to the requirements under IFRS, the impact of a transaction is recognized in the Company's financial statements on a net basis if the nature of the given transaction requires such recognition and the item in question is not relevant to business operations (e.g. sale of a used asset outside business operations).

#### **Discontinued activities**

According to the provisions of the standard, the Company recognizes its discontinuing operations separately, if they are significant. It does not qualify as a discontinuing operation if the legal form of

a given activity gets changed but the underlying economic content does not change significantly. There were no separate presentations in 2021 and 2022, the Company had no discontinued activities.

#### Application and concept of EBITDA

To facilitate the assessment of profit or loss, the Company management discloses the EBITDA figure with the content defined by the Company. The method of EBITDA calculation is presented below:

**EBITDA** = Net profit or loss +/- the following items:

- + finance income
- + Income taxes

Depreciation, amortization

Impairment of goodwill

where The Company modifies the net profit or loss with the following items:

**Finance income**: the Company adjusts the net income with all items included in the finance income (effective interest, exchange rate differences, dividends, etc.) so the Company fully neutralizes the effect of the finance income when calculating this indicator.

*Income taxes:* income taxes in the net profit or loss (current and deferred taxes alike) are neutralized by the Company when calculating the indicator.

Depreciation and amortization, impairment of fixed assets: the depreciation, amortization of assets belonging under IAS 16, IAS 40 and IAS 38 and assets recognized at the Company as assets and given to operating lease or concession as well as impairment recognized regarding fixed assets are eliminated when calculating the indicator (they are "returned"). The non-systematic decrease of such assets (typically: impairment) is adjusted by the Company retroactively, similar to depreciation and amortization. We do not adjust the impairment of other assets, financial instruments (e.g. trade receivables, inventories) when calculating the indicator. However, the amount of any adjustments recognized in respect of the measurement of certain liabilities (e.g. amortization, revaluation of a deferred purchase price) is adjusted.

#### EPS – earnings per share the shareholders are entitled to

When calculating earnings per share, the Company presents them in Section IV.34 of its consolidated financial statements based on the net profit or loss of the ALTEO Group. The EPS indicators of the individual IFRS report are not presented in the numeric reports of the financial statements.

Accounting policies relating to the statement of financial position and the recognition and measurement of assets and liabilities

#### Property, plant and equipment

Only assets which are used in production or for administrative purposes, and are used for more than one year after commissioning are classified by the Company as property, plant and equipment. In

terms of their purpose, the Group makes a distinction between production and non-production (other) assets.

The initial carrying amount of an asset comprises all items which are related to the purchase or creation of the given asset, including borrowing costs (for details, see the accounting policy on borrowing costs).

If an asset needs to be removed or demolished at the end of its useful life (or if the given asset is no longer used, it is sold or abandoned), then the costs incurred to retire it (asset retirement obligation or ARO) are added to the initial value of the asset and a provision is recognized in this respect, given that the Company has at least a constructive obligation for the retirement. No provisions are made for ARO is the estimated expense of deconstruction is not significant, that is, it remains under HUF 500,000. Assets that belong together are reviewed as a group and if the decommissioning costs of a group of assets that belong together is significant in total, then provisions must be made for ARO concerning the group of assets.

The Company estimates the ARO using a percentage coefficient between 0% and 10%. The Company used a discount rate of 8.57% for discounting in 2022. For the present PPE inventory, no ARO need to be recognized.

The discounted liability is increased each year, taking into account the passing of time (unwinding of the discount) and future changes in the estimation of unwinding costs. The increase in the liability arising from the unwinding of the discount is accounted for as interest expense.

The Company uses the component approach, which means that the parts of a physically uniform asset which have different useful lives are treated separately, mainly in the case of production assets.

The Company measures the fixed assets subsequent to initial recognition using the cost model (initial value reduced by accumulated depreciation and accumulated impairment losses).

The base of depreciation is the initial cost reduced by the residual value. Residual value is determined if its amount is significant. Residual value is equal to the income that can be realized after the asset is decommissioned, reduced by the cost of disposal.

The Company calculates depreciation for each component on the basis of the depreciable value and uses the straight-line depreciation method.

The following depreciation rates are used for assets:

Asset group	Extent of depreciation
Land	non-depreciable
Buildings, leased real estate	1–6%
Power plant equipment	1–20%
Non-production machinery	14–33%
Office equipment	14–50%

The useful life of each component must be reviewed, and it must be determined whether the asset can be utilized during its remaining useful life and whether the residual value is realistic. If not, then the depreciable amount and/or the residual value are adjusted for the future.

The value of a fixed asset is increased by significant repair projects which involve substantial cost and occur regularly but not every year. These projects are treated by the Company as a component of the given asset and the Company examines whether the asset's useful life is aligned with the next (expected) occurrence of such projects.

Income from the sale of a fixed asset is recognized among other items, with the remaining carrying amount of the asset deducted. Expenses arising upon the scrapping of fixed assets are also recognized among other items. Only expenses are accounted for in this case and no income.

#### **Investment property**

The Company owns no investment property.

#### Intangible assets

The initial recognition cost of intangible assets is determined using the method described in the case of fixed assets.

Intangible assets with indefinite useful lives are not amortized; instead, they are subject to impairment testing in each period or immediately when there is an indication of impairment.

For all other intangible assets, the existence of any contractual periods which restrict the use of such rights must be considered. In such cases, the depreciation period may not be longer (though it may be shorter) than this period. By default, the term of the contract is accepted as the useful life.

For software and other similar intangible assets, straight-line amortization rates of 20% to 33% are used. Subsequent to initial recognition, intangible assets are uniformly measured using the cost model. The residual value of intangible assets is considered zero, unless proven otherwise.

#### Internally developed assets

The Company management considered the recognition of internally developed assets.

In the opinion of the Company's management, the development activity aimed at generating other intangible assets meets the IAS 38 recognition criteria and the know-how created as a result of the activity will be recovered through increased income or reduced costs. The cost of the development project is recognized among intangible assets. The cost of intangible assets shows the certified and accrued expenses directly related to the project.

#### Leases

Leases are contractual arrangements where the owner of an asset transfers the right to use that asset in return for a series of payments.

The Company applies the recognition exceptions provided by IFRS 16 for short-term leases and low value assets (below USD 5,000). No right-of-use asset and associated liability are recognized for leases where the indefinite duration and the related contractual termination conditions, or the absence of a fixed fee element, do not permit such a determination.

The leasing component must be separated in the case of complex sales or supply contracts where one of the contractual elements meets the standard's conditions.

For the initial recognition of a lease, in the case of establishment of the value of the right of use and the obligation, the existing comparative data of the ALTEO Group must be used when determining the market interest rate. If such data are not available, the statistics published by the Central Bank of Hungary shall be taken into account. The right-of-use asset is amortized taking into account the same useful life as the lease term.

For contracts with a term of more than 12 months and high value, the initial cost of the right-of-use asset is determined by the Company at the discounted present value of payments due for the remaining lease term. For establishing the market interest rate the Company used the statistics published by the Central Bank of Hungary.

#### **Borrowing costs**

In accordance with the provisions of IAS 23, borrowing costs are capitalized by the Company if it uses the loan to finance a qualifying asset. For dedicated borrowings (those that are assigned to a specific purpose), the amount to be capitalized is determined using the effective interest rate of the borrowing. For general purpose borrowings, the capitalization rate is calculated manually. The capitalization rate is the average of the effective interest rates of general purpose borrowings weighted by the time elapsed since the date of payment or, if later, the time elapsed since the start of capitalization and the amount of the payment.

An asset (project) can be considered as a qualifying asset as follows:

- if a construction contract is involved that is longer than six months;
- if an asset is involved whose construction, preparation or transformation takes longer than six months (regardless of whether the asset in question is created by the Company or third parties).

The classification is independent of the value of the asset.

The capitalization of borrowing costs starts when an irrevocable commitment to acquire the asset or implement the project exists or is probable. For assets, this is usually when the cost necessary to build the asset is incurred; for projects, this occurs when the actual work begins or, if planning is also done by the Company, the start of the preparation of the plan subject to the licensing process.

The capitalization of borrowing costs is suspended if work is interrupted for a period of time that is longer than technologically reasonable.

The capitalization of borrowing costs is finished when the asset is ready or when the actual work on the project is completed or, if earlier, the asset created in the course of the project is in use or its use has been approved. In 2022 no borrowing costs were incurred or capitalized.

#### **Government grants**

As a general rule, grants are recognized by the Company as income. Income is distributed over the periods for which it is granted. The part that cannot be credited to profit or loss is recognized in liabilities as deferred income. Items to be credited to profit or loss are deducted from the related expenses where possible.

If a grant is related to expenses, then such grant is principally accounted for by reducing expenses. If this is not possible (e.g. asset-related grant), it is recognized as other income.

In the case of asset-related grants, the revenue recognition period is during which the subsidized asset is used.

#### Grants may be accounted for if

- it is essentially certain that the Company will meet the requirements for the grant, and
- it is certain that the Grant will be awarded to the Group.

In the event that a grant must be repaid subsequently, a liability is recognized when this becomes known by increasing the value of the asset or the expense.

If any advance is paid against the government grant, it must be recognized among liabilities. In the case of such a grant construct deferred income may only be recognized if the grant settlement is done.

• In the reporting period, the Issuer had no unfulfilled and other contingent liabilities attached to government assistance, therefore it has no items specified in para. 39(c) of IAS 20.

#### Assets held for sale

Non-current assets whose carrying amount will be recovered principally through an imminent sale transaction rather than through continuing use are classified as assets held for sale. Assets held for sale also include so-called disposal groups which comprise assets and closely related liabilities that are expected to be disposed of subsequently as part of a transaction (e.g. a subsidiary to be sold).

This classification may be used if it is highly probable that the sale in question will be completed within one year from the date of classification and the asset or disposal group is available for immediate sale in its present condition, the activities necessary for the sale to take place are underway and the asset or disposal group is being offered at a reasonable price.

Assets held for sale are separately presented by the Company in its statement of financial position and their value is not included in either non-current or current assets. These assets are not depreciated by the Company and are measured at the lower of their carrying amount as at the reporting date and fair value less the cost of disposal. The resulting difference is recognized by the Company against profit or loss.

If an asset needs to be subsequently reclassified as a non-current asset due to the fact that the conditions of classification are no longer met, then after the reclassification the asset is measured at the lower of the value adjusted by the unrecognized depreciation and the recoverable amount. The resulting difference is recognized in profit or loss.

#### **Inventories**

Inventories are stated in the financial statements at the lower of their cost or net realizable value. The Company determines the closing value of inventories based on their average cost and the value of inventories includes all costs which are required for the use of inventories in the intended manner and at the intended location.

Accounting for impairment losses other than financial instruments and identifying CGUs

The groups of assets that generate cash income independently from other designated asset groups are considered by the Company to be cash-generating units (CGU).

The Company defines its cash-generating units as follows:

- The entirety of the Company's power plant equipment generating heat and electricity under the control of the AVPP (Ancillary Services asset group) All major production assets are under the control of the ALTEO virtual power plant (AVPP), responsible for controlling the capacities and the production of the Company. The virtual power plant allows the Company to exploit synergies between various producers, to be present in markets where individual producers would not be able to, and to achieve significantly higher profitability than individual producers would. Through immediate, complex (mostly automated) decision-making, the AVPP strives to optimize the utilization of the entire portfolio at any time.
- Business lines with no substantial assets:
  - Operation
  - Maintenance
  - Project implementation

The Company tests its assets for impairment each year. Testing consists of two stages. The first stage is to examine whether there are signs indicating that the assets in question are impaired. The following may be signs that a given asset is impaired:

- damage;
- decline in income;
- unfavorable changes in market conditions and a decline in demand;
- increase in market interest rates.

If an asset is impaired, the appropriate value calculation needs to be performed, which allows the recoverable amount of the asset to be determined (this is the second step). The recoverable amount is the higher of the fair value of the asset reduced by the cost of disposal and the present value of the cash flows derived from continuous use.

If the value in use of a group of assets cannot be determined as it does not generate any cash flows itself (it is not in use), the test is performed with respect to the cash-generating units (CGUs).

If the value in use can only be determined with respect to the CGUs and impairment needs to be accounted for, impairment losses are split as follows:

- first, damaged assets are impaired;
- second, the remaining amount of impairment losses are split among fixed assets (PPE) and intangible assets in proportion to their carrying amount prior to impairment.

The value of assets may not drop below their fair value reduced by their individual cost of disposal.

#### **Provisions**

Only existing liabilities which are based on past events and have uncertain value and timing may be recognized as provisions. No provisions may be recognized for liabilities which are not linked to present legal or constructive obligations.

If the existence of a liability cannot be clearly identified, then a provision may only be recognized if its existence is more likely than not (probable obligation). If the probability is lower than this, a contingent liability is disclosed (possible obligation). Such items may not be shown in the statement of financial position; instead, they are presented in the notes to the financial statements.

Provisions are shown as liabilities and are classified as non-current and current liabilities. If the time value of money in respect of a provision is considered material (as it will be due in the distant future), the expected cash flows are discounted. The time value of money is considered material if cash flows are still generated after 3 years or even later.

The following items are typically included in provisions:

- onerous contracts
- compensation payable in relation to legal cases;
- indemnification or compensation based on an agreement;
- warranty liabilities;
- asset decommissioning liabilities;
- severance pay and costs arising due to restructuring;

If a decision needs to be made in respect of a specific obligation, then the value of the provision will be the most likely unique outcome, while the effect of all remaining outcomes must be reasonably taken into account. If the value of the provision needs to be estimated based on a set of data (guarantees, payments concerning a large number of persons), then the fair value (probability-weighted average) of the expected outcomes is used as the value of the provision.

If a contract has been signed by the Company where the costs arising from the contract exceed the benefits derived therefrom, then a provision is recognized for the lower of the legal ramifications of a failure to carry out the contract and the losses arising from executing the contract (onerous contracts).

A restructuring provision (e.g. for severance pay) may be recognized if there is a formal plan for the restructuring which has been approved and communicated to those affected. Provisions may be recognized for costs associated with discontinued operations. But no provision can be recognized for continuing operations (e.g. cost of retraining or relocation).

No provisions may be recognized for:

- future operating losses;
- "safety purposes" to cover unforeseeable losses;
- write-offs (e.g. for the write-down of receivables and inventories) these reduce the value of the relevant assets.

#### Employee benefits

The Company provides predominantly short-term employee benefits to its employees. These are recognized by the Company in profit or loss after they have vested.

Employee bonuses and other items of similar nature are shown in the statement of financial position if they result in liabilities, i.e.

- if they are subject to a contractual condition and such condition has been fulfilled (e.g. a given revenue level is reached); in such cases, the item is accounted for not in the period when the Group established that the contractual condition was fulfilled, but in the period when such condition was fulfilled (when the employees rendered the service entitling them to the benefit).
- if such an item is created as a result of a management decision instead of a contractual condition, then the item may be recognized when the decision is communicated to the company affected (constructive obligation).

The Company operates a defined contribution retirement benefit plan only and the contribution is calculated on the basis of salaries paid; therefore, such contribution is accounted for at the same time as salaries.

The Company operates in a legal environment in which employees are entitled to paid leave. If there is a legal possibility or an agreement between the employer and employees which provides that any unused leave may be carried forward to subsequent years, then a liability is recognized against employee benefits with respect to such unused leave accrued by the end of the year.

#### Financial instruments

Financial instruments are contracts which create financial assets for one party and financial liability or equity instruments for the other party. Financial instruments include financial assets, financial liabilities and equity instruments.

#### Financial assets

These include cash, equity instruments of another entity, contractual rights which entitle the Company to future cash flows as well as those which entitle the Company to exchange financial instruments at potentially favorable conditions.

Financial assets are classified by the Company as follows:

- a) Cash and cash equivalents
- b) Debt

- c) equity instrument
- d) derivative

#### a) cash and cash equivalents:

Those low-risk, highly liquid, short-term investments which can be converted without any limitation to known amounts of cash, and no fluctuation in interest rates has any material effect on their values.

#### b) in the case of debt instruments:

Loans and receivables (assets evaluated at amortized cost): this group includes financial assets with fixed (or at least determinable) cash flows that are not quoted in an active market and are not classified into any of the remaining three categories. The Company typically records the following items in this category:

- loans given
- trade receivables
- advances given
- other receivables

The purpose of holding these assets is to collect contractual cash flows, that is, these assets are held by the Company not for trading purposes, and not for achieving short-term profits based on these instruments. These assets are priced at fair value and the follow-up valuation is performed based on amortized cost. The valuation of the assets is performed individually. At present, the Company has no assets with massive multiplicity or assets with similar characteristics in the case of which the portfolio method could be applied.

c) capital instruments include only assets that represent a shareholding and do not fall within the scope of the standards regulating group accounts, that is, are not subsidiaries, joint organizations or associates.

d) derivatives include all instruments whose value is a function of a change in an underlying variable; their initial investment need is negligible and their settlement takes place in the future. In the case of the Company, these are typically derivative transactions, except where the rules on hedge accounting provide otherwise. If the Company concludes a transaction (such as forward foreign exchange contracts or interest rate swaps) which do not comply with the hedge accounting rules, these will be classified as FVTPL.

#### **Financial liabilities** must be classified into the following groups.

a) Financial liabilities measured at fair value through profit or loss: derivative transactions and forward contracts acquired for trading purposes are included by the Company in this category. Typically, the Company does not enter into contracts which result in such financial assets, with the exception of forward foreign exchange contracts and interest rate swaps.

- b) Other financial liabilities: All other financial liabilities are classified into this category. Typical items include:
  - trade payables;
  - loans and borrowings payable;
  - bond payables;
  - advances received.
- c) Issued instruments that represent an interest in the residual assets of the Company and no repayment obligation is attached thereto are classified by the Company as equity instruments.

At initial recognition, all financial instruments are measured by the Company at fair value. Transaction costs are capitalized unless the instrument is classified as FVTPL. In this case the transaction cost is expensed.

In the case of a follow-up valuation based on amortized cost, the rules applicable to follow-up valuation of financial instruments are:

#### Items not resulting in interest expense or interest income

For initial measurement these items are measured at fair value. Fair value is the present value of the expected future cash flows. Where the time value of money is material, the item is discounted. For subsequent measurement purposes these items are measured at amortized cost.

The value of a receivable is reduced by write-offs if such receivable is not settled after 180 days from its due date or there is any other indication at the reporting date which requires impairment to be recognized. Receivables that have been overdue for more than one year may only be shown in the financial statements with a value assigned to them if there is an agreement on deferred payment or rescheduled payment and the debtor has provided collateral. This rule is not applicable to tax assets. Collective assessment is used for calculation of impairment in case of large portfolios of individually insignificant assets based on statistical data.

In the case of liabilities, rules concerning delay are, accordingly, not applicable. An item may not be reclassified as a long-term liability merely because the Company has failed to meet its payment obligation. Only an irrevocable contractual commitment may provide a basis for reclassification. Items which are repayable on demand (those that have no fixed maturity) are classified as short-term liabilities.

#### Items resulting in interest expense or interest income

These items are measured at amortized initial recognition cost. The principles for calculating amortized initial recognition cost are as follows: the Company determines the cash flows relating to the given borrowing or receivable. In addition to principal and interest rate payments, these cash flows also include all items directly associated with the given movement of cash (e.g. disbursement commission, contracting fee, fee for the certification of the contract by a public notary, etc.) and the interest rate (effective interest rate) at which the net present value of the cash flows will be zero is determined. The interest expense for the period is calculated using this effective interest rate. Changes in interest

rates for a floating rate instrument may be accounted for only with respect to the future. If impairment needs to be recognized with respect to such an asset (receivable), then the last applicable interest rate is used by the Company as the effective interest rate.

The Company also issues bonds through public placement in order to fund its operations. Liabilities resulting from the bonds are recognized using the effective interest method, i.e. the effective interest rate is determined on the basis of all bond-related cash flows. For zero coupon bonds, the difference between the issue price and the redemption price is regarded by the Group as interest.

The Company derecognizes financial assets when substantially all of the risks and rewards of ownership of the asset are permanently transferred to another entity or the asset is repaid or expired.

Financial liabilities are derecognized when they are discharged (e.g. settled) or when they no longer need to be met for any other reason (e.g. expired or ended).

#### <u>Definition of fair value</u>

IFRS 13 defines fair value as the price that would be received to sell an asset or paid to transfer a liability in an orderly transaction between market participants at the measurement date.

The fair value of financial instruments is the quoted market price at the end of the reporting period minus transaction costs. If no quoted price is available, the fair value of the instrument is determined using pricing models or discounted cash flow techniques. When using discounted cash flow techniques, the estimated future cash flow is based on the economic estimates of the Group, and the discount rate is a market rate that is effective, on the reporting date, for a given instrument under similar terms and conditions. When using pricing models, data are based on market valuations performed at the end of the reporting period.

IFRS 13 sets up a fair value hierarchy which categorizes the inputs used in the valuation techniques used to determine fair value into three levels:

Level 1: Level 1 inputs are quoted prices in active markets for identical assets or liabilities (publicly available) that the Group can access at the measurement date.

Level 2: Level 2 inputs are inputs other than quoted market prices included that are observable for the asset or liability, either directly or indirectly.

Level 3: Level 3 inputs are unobservable inputs for the asset or liability. The estimation of the fair value of derivatives not traded on a regulated market is based on the amount that the Group would obtain, under regular business conditions, upon the termination of the contract at the end of the reporting period, taking into consideration the effective market conditions and the current creditworthiness of the parties.

The Group measures the fair value of assets and liabilities based on the Level 3 inputs of the fair value hierarchy.

#### Application of the expected credit loss (ECL) model

The management of the Company updated its estimates for the model in the current year. The applied rates were redefined by taking account of the risks associated with that business line. The extent of the Company's recognized impairments is low, due to the receivable management processes developed in the past years. In the case of the related transactions (including the majority shareholder, the WALLIS Group), previously there was no need to account for impairment.

#### Hedge accounting

The hedge accounting provisions of IFRS 9 and the methodology of their application are described in detail in the accounting policy of the Company. In the case of cash flow hedge transactions, in accordance with IFRS 9, the difference arising on hedge instruments is recognized in other comprehensive income instead of net profit or loss to the extent of the effective portion, and the resulting difference is accumulated in a separate reserve in equity (the cash flow hedging reserve). The concerned part of this reserve is recognized in the statement of profit or loss when the hedged cash flow (interest) occurs or when the hedge becomes ineffective.

To qualify for hedge accounting, the relevant transaction must be formally designated and there must be evidence for hedge effectiveness. In 2022 the Company used hedging transactions with regard to the settlement of trade payables in the context of the procurement of the electric boiler in Sopron.

#### Interest in other entities

The Company holds several investments in other entities that are consolidated or must be treated as associates. In the separate financial statements, these shall be valued by the Company at their initial recognition cost, reduced by accumulated impairment. Dividends received from a subsidiary are recognized by the Company in the profits.

Detailed information on subsidiaries are presented in Section 1 Information on the Group.

The Company had no joint ventures.

The cash flow generated by the companies involved in the consolidation is freely available to the Company (there are no restrictions on access). The rate of control within the Company is determined based on voting rights. The ownership-based rate of control in the subsidiaries of the Company was not affected by any management contracts.

The Company has no interests where voting rights do not serve the management of the relevant activities leading to control (structured entities).

None of the Company members qualify as an investment entity.

The Company recognizes its controlled subsidiaries at cost.

#### Share-based payments

The Company motivates certain employees with share option benefits within the framework of an ESOP organization. The internal value of the share options in question must be accounted for as

expense under the vesting period in accordance with the provisions of IFRS 2 against personnel expenses.

Upon the management's decision, the Company grants Shares to the employees who have become eligible to them on the basis of the Company's recognition plan. The number of shares corresponding to the amount granted as a reward is determined by the market price effective on the date of the transfer. The amount of the benefit must be accounted for as expense at the moment when it is granted, in accordance with the provisions of IFRS 2, against personnel expenses.

#### Current income tax expense and deferred taxes

The actual income tax expense for the current year is calculated by the Company in accordance with the applicable tax laws and is recognized in current liabilities (or current receivables, as the case may be). In addition, deferred taxes are also estimated and are shown in long-term liabilities or non-current assets. Deferred taxes are calculated using the balance sheet method, with the effects of subsequent changes in tax rates taken into account. Deferred tax assets are recognized only if it is certain that the item in question will be realized (reversed). Deferred taxes are determined using the tax rate effective at the expected date of reversal.

#### General accounting policies relating to the statement of cash flows

The Company's statement of cash flows is based on the indirect method for cash flows from operating activities. Cash flows from investing activities and cash flows from financing activities are calculated using the direct method. Overdrafts are regarded as cash equivalents until proven otherwise.

**Equity**The Company recognizes the following items in the statements as parts of the equity:

Name of capital element	Content of capital element
Issued capital – Certificate of	Number of issued shares times the face value.
Incorporation	
Issued capital – redeemed	Number of redeemed own shares times the face value.
Issued capital IFRS	Number of issued shares times the face value. The face value
	of own shares bought back is deducted from the capital
	element
Share Premium – reserves	The entirety of payments for the issued shares above their
	face value, the value of transactions conducted with capital
	owners as such, presenting allocations for the owners
	(e.g. part of the shares bought back above face value)
	separately
Retained earnings	The amount of the cumulated profit or loss not paid as
	dividend (that is, the aggregate profit or loss), development
	reserve generated
Share-based payments reserve	Reserves established based on the IFRS 2 standard

Name of capital element	Content of capital element
Cash flow hedge reserve	Reserves established in accordance with the provisions of
	the IFRS9 standard, based on the value of the non-realized
	cash flow positions at the end of the period. Only the
	efficient part according to the documentation of the cash
	flow hedge transactions can be recognized as part of the
	reserves.

In the notes the Company publishes information concerning the following shares with regards to all classes of the share capital:

- number of shares authorized for issuing;
- number of shares issued and fully paid, and the number of shares issued but not yet fully paid;
- face value of shares;
- checking the number of shares in circulation at the beginning and the end of the period;
- rights, preferential rights and limitations assigned to the share class in question, including
- limitations concerning dividend payment and capital repayment;
- ESOPs and their particulars
- shares owned by the Company or its subsidiaries or associates;
- shares reserved to be issued under options and contracts concerning sale of shares, including terms and amounts.

The Company prepares the equity correlation table prescribed in Section 114/B of the Accounting Act. The equity correlation table contains the opening and closing data of the individual elements of equity according to the IFRSs and, deduced from that, the opening and closing data of the following equity elements:

Name of element	Content
Equity	Amount of the equity according to the IFRSs, increased by the amount of the received additional monetary contribution recognized as liabilities according to the IFRSs, decreased by the amount of the paid additional monetary contributions recognized as assets according to the IFRSs, increased by the amount recognized as deferred income from the value of financial assets, assets received to be transferred into capital reserve according to legal regulations, decreased by the amount of the receivable recognized against shareholders due to capital increase qualifying as capital instrument.
Issued capital	The issued capital as determined by the articles of association if it qualifies
registered at the	as capital instrument.
court of registration	
Issued capital	The issued capital as determined by the articles of association minus the
according to the	nominal value of shares bought back, if the issued capital qualifies as capital
IFRSs	instrument.
Issued but yet unpaid capital	The amount not yet at the disposal of the business entity from the issued capital according to the IFRSs.
Capital reserve	The amount of all the elements of equity not belonging to the concepts of issued capital, the issued but unpaid capital, the retained earnings, the evaluation reserve, the profit after taxes or allocated reserve according to the IFRSs.
Retained earnings	Accumulated profit after taxes recognized in the annual report according to the IFRSs not yet paid to the shareholders, including amount accounted for the benefit or against the accumulated profit or loss according to the IFRSs; it cannot contain other comprehensive income according to the standard

Name of element	Content
	IAS 1 Presentation of Financial Statements with the exception of reclassification modifications. Amounts generated this way must be decreased by the amount of the paid additional monetary contribution recognized as asset according to the IFRSs and the amount of the unused development reserve decreased by the related deferred tax calculated based on the standard IAS 12 Income Taxes.
Evaluation reserve	the cumulated amount of the other comprehensive income in the comprehensive income statements according to the standard IAS1 Presentation of Financial Statement also including the other comprehensive income in the current year.
Profit or loss after taxes	the concept defined in Section 114/A (9) of the Accounting Act.
Allocated reserves	the amount of the received additional monetary contribution recognized as liability according to the IFRSs, increased by the amount of the unused development reserve decreased by the related deferred tax calculated based on the standard IAS 12 Income Taxes.

#### **Dividends**

Dividend is paid on the Company's registered, dematerialized ordinary "A" series shares with a face value of HUF 12.5, recorded with the identifier HU0000155726ISIN — excluding the treasury shares held by the Group, as well as shares that do not entitle their holders to dividend pursuant to Section 3:298(3) of the Civil Code.

#### Other accounting policies

Transactions denominated in foreign currencies

The functional currency is the currency which reflects the operation of the entity in question the most accurately. The Company's functional currency is the Hungarian Forint (HUF).

An entity may incur exchange differences on translation only with respect to a foreign currency. Transactions in foreign currencies are translated into forint using the foreign exchange rate announced by the Central Bank of Hungary, effective on the day of performance. Incoming supplier and outgoing customer invoices where the exchange rate calculation according to the provisions concerning the determination of the tax base in Hungarian forint, within the meaning of Act CXXVII of 2007 on the Value Added Tax shall be applied, are exceptions.

During the year the realized exchange rate gain/loss amounts are from the difference between the exchange rates effective on the day of performance and the day of financial performance; these amounts are recognized by the Company among other incomes, expenses of financial transactions.

The Company classifies its assets and liabilities as monetary and non-monetary items. Monetary items include those whose settlement or inflow involves the movement of cash, and also include cash itself. Items relating to receivables or liabilities which do not involve the movement of cash (e.g. advances given for services or inventories) do not qualify as monetary items.

At the reporting date, monetary items denominated in foreign currency are revalued to the spot rate effective at the reporting date. For the purpose of translation, the Company uses the exchange rate for the reporting date published by the Central Bank of Hungary.

## Objectives of accounting system maintenance

The Company established the structure of its financial system (e.g. chart of accounts, analytics) beyond the provisions of the IFRS so that data required by other fields of expertise can be retrieved.

#### Significance, faults and fault effects

According to the rules of the IFRS an item qualifies as significant if omission or false presentation of the item can influence the decisions of users made based on the financial statements. Considering significance the Company uses the value limit of the fault with a significant amount as defined in Act C of 2000 on Accounting.

An item is always significant if the total amount (regardless of sign) of faults and fault effects increasing or decreasing profits, equity, discovered in the year of discovering the fault, in the course of the series of reviews – concerning the same year – exceeds 2 percent of the Company' statement of financial position total of the business year under review. If 2% of the statement of financial position total exceeds HUF 150 million, then the limit of significance is HUF 150 million. At the same time the management of the Company reserves the right to qualify an item of smaller amount significant, depending on the evaluation of the extent and nature of the omission or false presentation under the given circumstances. When evaluating an item the size and nature of the item in question or the combination of the two is the decisive factor.

With regards to their content, the faults can be omissions or false presentations in the financial statements of the entity for one or more previous periods, originating from not using or improper usage of reliable information. Such faults can be mathematical faults, faults in the application of the accounting policy, disregarding or incorrect interpretation of facts and the effects of fraud.

Earlier periodical faults shall be corrected with retroactive re-establishment, except if the effects or cumulative effects of the fault concerning individual periods are impossible to determine. Impossibility occurs if the Company cannot correct a fault or cannot apply a new rule retroactively even after doing everything that can be reasonably expected for the right application. The causes of impossibility can be for example uncertainties of calculations due to the lack of available data.

# 8. Description of risks

The management of the Company considered and assessed the specific risk factors associated with ALTEO and the securities issued by the Company as well as the potential risks involved in making an informed investment decision, based on the probability of the occurrence of such risks and the anticipated extent of their negative impact. These Financial Statements only contain the risk factors that were assessed as material by the Company. The Company provides the results of the materiality analysis using a qualitative scale, indicating a "low", "medium" or "high" risk level next to each risk factor. The risk factors have been ordered within their respective categories based on their materiality.

# Risk categories:

# A/ Macroeconomic and legal system related risks

type	number	Risk	2022	2021	change
Α	1	Risks stemming from the legal system	high	high	none
Α	2	Macroeconomic factors	medium	medium	none
Α	3	Taxation	high	medium	yes
Α	4	Risks related to the United Kingdom leaving the European Union (Brexit)	none	low	yes
Α	5	State of danger in Hungary	high	n/a	yes
Α	6	Energy emergency	high	n/a	yes

# B/ Risks specific to the market and the industry

type	number	Risk	2022	2021	change
В	7	Energy market regulation	high	high	none
В	8	Regulated prices	high	high	none
В	9	Electricity balancing reserve capacity system risks	high	high	none
В	10	Changes to network connection rules	high	n/a	yes
В	11	Government grants	high	high	none
В	12	CO <sub>2</sub> emission market, CO <sub>2</sub> quota allocation system and CO <sub>2</sub> quota prices	medium	medium	none
В	13	Changes in technology	medium	medium	none
В	14	Competitive situation	medium	medium	none
В	15	Funding risk	high	medium	yes
В	16	Foreign exchange rate changes	medium	low	yes
В	17	Impact of international market developments on domestic trade	medium	medium	none
В	18	Risk of changing natural gas, electricity and heat energy price margins	medium	medium	none
В	19	Environmental legislation	medium	medium	none
В	20	Risks related to the spread of COVID-19	medium	high	yes
В	21	Illness of the workforce	low	n/a	yes
В	22	War risks	medium	high	yes

#### C/ Risks specific to the ALTEO Group:

type	number	Risk	2022	2021	change
С	23	Risks arising from operating the Virtual Power Plant	high	high	none
С	24	Political risks	high	medium	yes
С	25	Dependence on weather	high	high	none
С	26	The impact of weather on heat use	high	n/a	yes
С	27	Risks of growth	high	medium	yes
С	28	Risks stemming from acquisitions, buying out projects and companies	medium	medium	none
С	29	Risks related to power plant project development and green-field investment	medium	medium	none
С	30	Large-scale, customized projects	medium	medium	none
С	31	Energy trade risks	high	medium	yes
С	32	Operating risks	medium	medium	none
С	33	Fuel risk	medium	medium	none
С	34	Renewing and/or refinancing outstanding debts	medium	medium	none
С	35	Information technology systems	medium	medium	none
С	36	Wholesale partner risks	medium	medium	none
С	37	Dependence on third-party suppliers	medium	medium	none
С	38	Buyer risk	medium	medium	none
С	39	The risk of key managers and/or employees leaving the Company	medium	medium	none
С	40	The risk of introducing and using new power plant technologies	medium	medium	none
С	41	Authority risk	low	low	none
С	42	Key licenses and qualifications	low	low	none
		The risk of not fulfilling the obligations associated with operating its own balancing			
С	43	group	low	low	none
С	44	Risks related to the RPM business	medium	n/a	yes
С	45	Options to purchase certain means of production	low	low	none
С	46	Business relationships associated with the Owners' Group	low	low	none
С	47	The risk of being categorized as a de facto group of companies	low	low	none
С	48	Taxation	low	low	none
С	49	Environmental risks	low	low	none
С	50	Risk of bankruptcy and liquidation proceedings	low	low	none
		Any discrepancies between the data in the consolidated and IFRS reports and the			
С	51	data in the reports prepared in line with the Hungarian Accounting Standards (HAS)	low	low	none
С	52	The risk of entering new geographical markets	low	low	none

# a. Macroeconomic and legal system related risk factors

# 1. Risks stemming from the legal system

The legal system can be considered relatively underdeveloped in Hungary and in certain other strategic target countries where ALTEO Nyrt. operates. According to conventional wisdom throughout these countries, laws change quite frequently, authority and court decisions are, on occasion, contradictory or inconsistent or difficult to construe. These circumstances can make it difficult for the Company to perform its tasks in a manner fully compliant with legal regulations, and this can expose the Company to arbitration, litigious, non-litigious and other risks of legal nature that affect its profitability.

#### 2. Macroeconomic factors

ALTEO Nyrt's profitability stands exposed to macroeconomic developments in Hungary and the countries of the European Union, particularly to how economic growth and industrial production as well as the financial position of general government shapes up. Certain negative developments in the macroeconomic environment may have adverse effects on the profitability of specific ALTEO Nyrt. operations.

#### 3. Taxation

The current taxation, contribution and stamp duty regulations applicable to ALTEO Nyrt are subject to change in the future, meaning, in particular, that it is impossible to rule out potential increases in the rate of the special tax imposed on energy generators and energy traders, moreover that new taxes with adverse effects on enterprises active in the electricity sector could be imposed, any of which would, in turn, increase ALTEO Nyrt's tax liability. Applicable tax regulations are open to frequent and major changes, even with retroactive effect, which could impact ALTEO Nyrt's sales revenue and profitability alike.

# 4. State of danger in Hungary

In view of the armed conflict and humanitarian disaster in the Ukraine, and in order to avert their consequences in Hungary, the Government has declared a state of danger for the whole territory of Hungary with effect from May 25, 2022. It is not known when the armed conflict in the Ukraine will end and how long the resulting state of danger in Hungary will persist.

During the period of the special legal order, the Hungarian Government by taking over the legislative powers of the National Assembly may govern by decree, suspend or amend certain laws, and therefore the legislative environment may change frequently and in less predictable fashion. The energy sector, in which ALTEO Nyrt. is active, is considered to be of strategic importance and may, therefore, be particularly exposed to the uncertainties of state of danger-related legislation, and the Hungarian government may also place ALTEO Nyrt. under its supervision, thereby taking over the powers of ALTEO's supreme decision-making body. Such state of danger-related changes, uncertainties and measures may affect ALTEO Nyrt.'s operations, revenues and profitability.

#### 5. **Energy emergency**

Several countries in the European Union have declared a first (early warning) or second (alert) level crisis situation in the first half of 2022 under their natural gas supply emergency plans, and the Hungarian Government declared an energy emergency on July 15, 2022, primarily due to the shortage of energy carriers in Europe as a result of the Russian-Ukrainian war and its consequences.

The energy emergency and its possible escalation may trigger processes other than normal market operation, and may lead to restrictions and state intervention in the energy sector. Such processes and interventions may adversely affect the operations and profitability of ALTEO Nyrt.

# 6. Risks related to the United Kingdom leaving the European Union (Brexit)

The risk is not considered relevant to the Company's operations. Further description and further monitoring of the risk has been discontinued.

# b. Risks specific to the market and the industry

#### 7. Energy market regulation

The operation and profitability of the ALTEO Group greatly depend on the energy market regulations in Hungary and in the European Union, as well as on the application of such regulations, including in particular laws, authority and court practice, Hungarian and international processes, trade and operational regulations, as well as other applicable regulations relating to electricity generation, electricity trade, the market of ancillary services in the electricity industry, the utilization of renewable energy sources, energy and heat produced in cogeneration power plants, district heat generation and district heating services, natural gas trade, as well as allowance allocation and trade. In 2018, the European Union adopted new energy-related laws under the title "Clean Energy For All Europeans". Changes in these regulations and the transposition of the EU regulatory framework may have a significant impact on the operation, profitability, market position and competitiveness of ALTEO Nyrt.

#### 8. Regulated prices

The various affiliates of the ALTEO Nyrt. engage in activity whose price is determined or capped through laws or authority regulations (including in particular those of the HEPURA, ministries and municipalities). These prices, which are prescribed by law or set by an authority, and any modifications in the material scope of official price regulation may have a significant impact on the profitability and competitiveness of the Company, as well as its various Subsidiaries.

# 9. Electricity balancing reserve capacity system risks

In addition to the development of the price margin between electricity and heat energy, the financial position of gas-fired power plants is significantly influenced by the pricing and accessibility of the electricity markets for balancing reserve capacity and energy within the electricity system. If, for some reason, access to these markets becomes limited with respect to production units within the sphere of business interests of ALTEO Nyrt., including a drop in service volumes attributable to a substantial fall in market prices, this may have an adverse impact on the business activity and profitability of ALTEO Nyrt. Considering that ALTEO Nyrt. is present on the balancing energy market(s) as a service provider as well as a buyer of services, price changes in such market(s) may have a significant effect on the capacity of the Company to generate financial income.

#### 10. Changes to network connection rules

The financial position of gas-fired power plants is significantly influenced by the pricing and accessibility of the balancing reserve capacity and energy markets of the electricity system. If, for some reason, access to these markets becomes limited with respect to production units within the sphere of business interests of ALTEO Nyrt., including a drop in service volumes attributable to a substantial fall in market prices, this may have an adverse impact on the business activity and profitability of ALTEO Nyrt. Considering that ALTEO Nyrt. is present on the balancing energy markets as a service provider as

well as a buyer of services, a change in pricing in such markets may have a significant effect on the capacity of the Company to generate financial income.

#### 11. Government grants

The operation and profitability of ALTEO Nyrt. may depend on the amount of state subsidies applicable to the utilization of renewable energy sources and cogenerated energy, as well as those for investment projects and operation, moreover on future changes in government grants.

The European Commission has issued new guidelines for assessing the compatibility of all state aid subject to notification granted or planned to be granted from January 27, 2022 onwards in the fields of climate, environmental protection and energy (CEEAG). In the CEEAG, the Commission proposes that EU Member States amend their existing environmental and energy support schemes to comply with the CEEAG by December 31, 2023. Changes in state subsidy regimes, and especially in the KÁT and METÁR regulations, or a possible cancellation of applicable grants may have a significant impact on the operation, profitability, market position and competitiveness of the Company.

#### 12. CO<sub>2</sub> emission market, CO<sub>2</sub> quota allocation system and CO<sub>2</sub> quota prices

The fourth EU ETS trading period (2021–2030) began on 1 January 2021. During this period, in addition to emission allowances received free of charge, emitters can acquire emission allowances solely at auctions or through secondary commercial channels. In the period between 2021 and 2030, specific power plants of ALTEO Nyrt. are going to be allocated, free of charge, an emission unit allowance that will decrease every year, based on the National Implementation Measure published by the Ministry for Innovation and Technology and approved by the European Commission. A significant change compared to the third trading period is that in trading period IV, the free allocation available for a given year is largely determined by the level of activity of installations to be certified each year, as well as its changes. In the event of a 15% change in the activity level compared to the base period, the predetermined quota levels will need to be adjusted and approved by the European Commission. This is to ensure that the allocation better reflects the real activity of the facilities.

Changes in the legal environmental and allocation system rules to achieve the climate policy targets, and the increase in the price of emission allowances can have a considerable impact on the operating costs and economic results of ALTEO Nyrt.

#### 13. Changes in technology

Technological innovations can significantly improve the efficiency of the energy industry, especially in the area of renewable energy production. Technological development can not only reshape the technologies ALTEO Nyrt. uses, but, in certain cases, might even completely eliminate their use. If ALTEO Nyrt. has no appropriate experience with or cannot access (on account of patent protection or due to other grounds) solutions and technologies that become prominent, this may lead to ALTEO Nyrt. losing market share, and a decrease in its revenues and profitability. There is no way to guarantee that ALTEO Nyrt. will always be in a position to choose and procure, then operate—in a most profitable way—the most efficient technology.

#### 14. Competitive situation

There are multiple companies both in Europe and Hungary that have significant positions and experience, as well as advanced technologies, major capacities and financial strength, including state or municipality owned and controlled companies, that compete or may start competing with ALTEO Nyrt. in the future on the various markets where ALTEO Nyrt. is also present. Should it become more intensive in the future, competition may necessitate unforeseen improvements and investments, furthermore, might also have a negative effect on the price of services by ALTEO Nyrt., or increase the Group's costs, which may have an adverse effect on the bottom line of ALTEO Nyrt., as measured on a consolidated basis.

#### 15. Funding risk

Preparing for and implementing investments and developments in the energy segment are capital-intensive processes requiring substantial funding. Changes in certain factors (including the general economic environment, credit markets, bank interest rates and foreign exchange [FX] rates) may increase financing needs of ALTEO Nyrt., and/or the costs of funding, make access to and the repayment of funding more difficult, and cause delays in the same or even render it outright impossible, and this is understood to also include financing schemes already established on the date of this Information Memorandum.

The bank loans taken out by ALTEO Nyrt. have variable interest rates, and are linked to reference interest rates, such as BUBOR. Any unfavorable change in interest rates could have an adverse effect on the profitability of ALTEO Nyrt. ALTEO Nyrt. enters into interest rate swap (IRS) transactions to mitigate its interest rate exposure. Such transactions are concluded after due consideration of the respective economic environment, and facility-related terms and conditions. These transactions allow for reducing risk, however, ALTEO Nyrt. cannot completely eliminate negative risks stemming from variable interest rates.

ALTEO's current indebtedness in bonds fully comprises HUF-denominated, fixed annual interest-bearing bonds.

The increase in energy prices and their growing volatility are increasing the deposit and bank guarantee requirements associated with the conclusion and maintenance of forward products. Additionally, late payments embodied in much shorter trade payment dates and the larger trade receivable portfolio arising from higher specific prices may increase the working capital financing needs of ALTEO Nyrt. members. As a result, ALTEO Nyrt. must use a much larger proportion of its financial assets to finance the increased deposit and bank guarantee, and working capital needs than in previous years, which may divert funds from otherwise attractive investment opportunities. The time factor of these financing needs is uncertain, and it is not possible to predict when they will start and end.

#### 16. Foreign exchange rate changes

The part of the sales revenue of ALTEO Nyrt. generated in HUF and, on the expenditure side, not covered with FX-revenue, to be settled in FX or subject to foreign exchange rates, the Group may incur gain or loss, due to the changes in HUF and FX prices. As a consequence, any change in foreign exchange

rates that is unfavorable for ALTEO Nyrt. might have a negative effect on the business activity and profitability of ALTEO Nyrt. ALTEO Nyrt. manages this exposure through hedging of the relevant items, however, even so the resulting risks cannot be completely excluded.

#### 17. Impact of international market developments on domestic trade

Market prices seen on foreign commodity exchanges have a major influence on energy prices in Hungary, even though these prices move, to a significant degree, on the basis of economic processes, as well as supply/demand conditions outside Hungary. The significant volatility of energy prices may force market players to reduce their risk exposure, which could lead to less favorable conditions for ALTEO Nyrt., which in turn may have a negative impact on the profitability of ALTEO Nyrt.

#### 18. Risk of changing natural gas, electricity and heat energy price margins

Any changes in the difference between (margin on) the (procurement) price of natural gas and the price of electricity and/or heat that is sold influence the financial position of natural gas-fired power plants significantly. Were this margin to drop significantly, it could have a negative effect on the business and profitability of ALTEO Nyrt.

# 19. **Environmental legislation**

Any unfavorable changes in the environmental legislation applicable to ALTEO Nyrt. may generate surplus costs or additional investment requirements for ALTEO Nyrt.

#### 20. Risks related to the spread of COVID-19

To the best of its knowledge, ALTEO Nyrt. does not have any direct customers or suppliers for its revenue-generating activities or services who are domiciled in countries that are under quarantine due to the COVID-19 virus as at the date of publication of this Basic Information Memorandum. However, the COVID-19 virus may affect the markets where ALTEO Nyrt. operates, thus it may have an indirect impact on the operations and profitability of ALTEO Nyrt. The management of ALTEO Nyrt. is not in a position to assess the risks from the potential outcomes of the COVID-19 virus in the entire supply chain or the risks indirectly affecting the Company.

The personnel of ALTEO Nyrt. itself, as well as the workforce of its subcontractors and suppliers involved in specific ongoing projects may be affected by the spread of COVID-19 and the measures taken or to be taken in that context. Potential illnesses can have a negative impact on the workflows of ALTEO Nyrt., the scheduling of ongoing projects, and can have adverse labor market consequences. The state of danger introduced in Hungary may have a negative impact on the profitability and solvency of the customers and users of ALTEO Nyrt., and may result in a reduction in their energy needs and willingness to invest, which may adversely affect the profit earned by ALTEO Nyrt. ALTEO Nyrt. has taken the necessary measures to address the risks related to the protection of its employees' health, and has set up a Pandemic Executive Board, and adopted a Pandemic Plan.

The management of ALTEO Nyrt. continuously monitors events related to the COVID-19 virus, and is prepared to take the necessary measures. At the same time, the effects of the COVID-19 virus and

pandemic could be unpredictable and far reaching and thus, despite the preparedness of ALTEO Nyrt., could have a negative impact on the business activity and profitability of ALTEO Nyrt.

#### 21. Illness of the workforce

In addition to COVID-19, there is a risk that the staff of ALTEO Nyrt. itself, and the workforce of its subcontractors and suppliers involved in certain ongoing projects may be affected by a contagious virus, bacteria, fungus, parasite or radiation-related illness, which could have a negative impact on ALTEO Nyrt.'s work processes, the scheduling of ongoing projects and have adverse labor market consequences.

#### 22. War risks

The ongoing war between Russia and Ukraine, and other wars and armed conflicts in general, can disrupt supply chains, affect procurement prices, cause delays or even the complete inability to implement investment projects and adversely affect labor market processes. Changes in these factors could result in additional costs, additional investment requirements or the failure of investment projects for ALTEO Nyrt., and their scheduling is uncertain and cannot be predicted. As such, wars and armed conflicts may have a negative impact on the business and profitability of ALTEO Nyrt.

# c. Risks specific to the ALTEO Group

#### 23. Risks arising from operating the Virtual Power Plant

The income generating capacity of the ALTEO Virtual Power Plant and related production units within the sphere of business interests of the ALTEO Group is highly dependent on the availability and pricing of balancing reserve capacity and energy markets in the electricity system. If, for any reason, access to these markets becomes limited with respect to the ALTEO Virtual Power Plant, including a drop in service volume attributable to a substantial fall in market prices, this may have a highly adverse impact on the business activity and profitability of the ALTEO Group.

#### 24. **Political risks**

The ALTEO Group provides some of its services to institutions which are owned by municipalities or are under the influence of municipalities or certain statutory corporations. Furthermore, the agreements made with such institutions have a major effect on the operation of certain members and projects of the ALTEO Group. The considerations governing the motivation of bodies having influence over such institutions may differ from the considerations of a rational, profit-oriented market player, which is a risk in terms of contract performance. Such risks arise primarily relating to the district heating generation activities of Alteo Therm at its sites in Sopron, Kazincbarcika, Tiszaújváros and Zugló.

The occurrence of events that may be classified as political risks may have an adverse impact on the exposed Subsidiaries of ALTEO Group and, overall, the profitability of the ALTEO Group.

#### 25. Weather-dependent energy production

Part of the ALTEO Group's energy production capacities (e.g. wind turbines, solar power plants, hydropower plants) and the energy demand of certain buyers (e.g. heat demands) depend on the weather, therefore, changes in weather may significantly affect the profitability of the ALTEO Group. In the case of weather-dependent energy production, no major change can be expected in the average annual output, but within a year and between years, differences may occur. In the case of a weather-dependent change in energy demand, even longer-term trends of changes may develop (such as milder winters).

In the case of weather-dependent energy production, the Company relies on meteorological forecasts to estimate (schedule) the quantity of electricity that can potentially be generated. If the weather is not as predicted, there will be changes in the amount of electricity produced as compared to the plans (Day-Ahead or Intra-Day schedules), which may cause a significant loss for the ALTEO Group. See also Electricity balancing reserve capacity system risks.

The Company's strategy is to keep on developing weather-dependent, renewable energy production projects,

and that might increase the dependence on weather in the future.

#### 26. The impact of weather on heat use

Various ALTEO Group Subsidiaries produce and sell heat and district heating. The needs of heat and district heating customers can be significantly affected by the weather and outside temperatures. Some of the heat supply and district heating sales agreements concluded by the Subsidiaries do not stipulate a mandatory minimum offtake quantity. In these cases, unplanned weather conditions may affect the revenues from the sale of heat and district heating and the adequacy of the hedging transactions entered into by ALTEO Group. Consequently, the impact of the weather on heat use may adversely affect the business activity and profitability of the ALTEO Group.

#### 27. Risks of growth

The ALTEO Group is in the phase of business growth, coupled with the growth of employee staffing, the number and value of the facilities and tools. The ALTEO Group is planning to expand further both in terms of business activities and geographical areas. There is no guarantee that the Company strategy will be successful and the Company will be able to manage this growth efficiently and successfully. With contributions from its Subsidiaries, in accordance with the present Financial Statements, the Company is currently preparing for the implementation of several projects. In addition to the Company's intention, these project implementations depend on a number of other external factors. It cannot be guaranteed that these projects will be actually implemented, or will be implemented in accordance with the present Financial Statements; furthermore, the implementation of other future projects may precede or substitute projects known on the date of the present Financial Statements. Any of the potential risk events associated with growth may result in stagnation of the Company's growth or even operation at a loss.

#### 28. Risks stemming from acquisitions, buying out projects and companies

The ALTEO Group wishes to implement its business plans partially via acquisition of already existing energy projects and/or buying out companies. Although acquisition targets always undergo detailed screening before the transaction, we cannot exclude the possibility of such financial, legal or technical events occurring in relation to an acquired project or company that may have an adverse effect on the business and profitability of the ALTEO Group.

Any of the potential risk events associated with the acquisition strategy may result in stagnation of the Company's growth or even operation at a loss.

# 29. Risks related to power plant project development and green-field investment

In ALTEO Group's business plans, licensing and implementation of green-field energy investments plays an important role. Although the ALTEO Group draws up careful technical, legal and profitability plans when preparing for project implementation, there is always a possibility that the authorization of specific projects becomes unreasonably long or impossible. During implementation phases, the ALTEO Group strives to contract main and subcontractors that offer appropriate guarantees and references, but even so, the possibility of disputes arising between the parties cannot be excluded in these phases. Any of the potential risk events associated with green-field investments or development projects in power plants may result in stagnation of the ALTEO Group's growth or even operation at a loss.

#### 30. Large-scale, customized projects

In line with the characteristics of the industry, a significant share of ALTEO Group's revenues comes from large-scale, customized projects. Consequently, completing or not implementing just a few projects may already make a big difference in terms of the Company's future revenues and profitability. These large-scale projects are frequently long-term (may take even several years), require a long-term allocation of significant resources and are, in several cases, implemented using subcontractors. An eventual failure of or loss on such large-scale investments may have a significant negative impact on ALTEO Group's profitability.

## 31. Energy trade risks

Changes in the demand on electricity and natural gas markets may have a profound impact on the revenues, profitability and strategic expansion plans of the ALTEO Group.

During ALTEO Group's energy trading activities, portfolio planning is done on the basis of data service from consumers and the Group's calculations. A planning error or incorrect data report may lead to an inappropriate procurement strategy, where a subsequent correction can cause losses to the ALTEO Group.

The Company seeks to cover 100% of the annual consumer demand, in shorter periods, however, open positions may remain due to natural seasonality, which are mainly closed on the spot and balancing

energy markets. Prices on the spot and balancing energy markets cannot be planned in advance, any change in these markets may impact the profitability of the ALTEO Group.

Natural gas and electricity volumes are mainly contracted through low-risk wholesale partners and, to a lesser extent, through exchanges. Trading is continuous, and therefore the prices of products change on a daily basis, given that the trading in exchange-traded products is continuous. Day-by-day price movements, sometimes with significant changes, may represent a risk in the case of longer-term consumer proposals, however such risk is mitigated by the Company by issuing indicative quotes (not binding for the trader). Even though the ALTEO Group performs its retail trade activities on the basis of a risk management procedure adopted by the Board of Directors; a potential erroneous transaction may have a significant negative effect on the profitability of the ALTEO Group.

The income generating capacity of the ALTEO Virtual Power Plant and related production units within the sphere of business interests of the ALTEO Group is highly exposed to trading on various futures and spot markets. The hedging of electricity positions for planned heat and electricity sales takes place on the wholesale markets, while the short-term adjustment of positions and certain contractual electricity sales obligations on the spot markets (HUPX DAM and IDM). If the electricity generation positions to be taken and hedged are incorrectly determined, their adjustment may affect the profitability of the ALTEO Group due to changes in the market price environment. Furthermore, the loss of access to spot markets due to mismanaged collateral needs could also have a significant impact on the finance income of the ALTEO Group.

ALTEO Group has a strategic fuel purchase contract, where the amount of the financial guarantee is greatly exposed to the changes in the market price of the given fuel. In the event of an adverse price movement, additional collateral may be required, which could have a negative impact on the financial position of the ALTEO Group.

# 32. **Operating risks**

The economic performance of the ALTEO Group depends on the proper operation of its projects, which may be influenced by several factors, such as:

- costs of general and unexpected maintenance or renewals;
- unplanned outage or shutdown due to malfunction of the equipment;
- natural disasters (fire, flood, earthquake, storm and other natural disasters);
- change in operative parameters;
- change in operating costs;
- eventual errors during operations; and
- dependence on third-party operators.

The energy generating companies of the ALTEO Group have in place "all risk" type property insurance policies for machinery breakdown and outage, as well certain natural disasters. These provide cover for damages traceable to such causes and also apply to liability insurance policies as well, where a cover is provided for third-party damage caused by energy generating activities. However, it is not excluded that a loss event is partially or entirely outside the scope of the risk assumed by the insurer,

and so, the insurant—either as the injured party or the responsible party—may be obliged to bear the damage.

The occurrence of any operational risks may have a highly adverse impact on the perception and profitability of the ALTEO Group.

#### 33. Fuel risk

The price of strategic fuels used by the ALTEO Group is in line with the market processes. The possibility that the price of the fuels procured by the ALTEO Group will increase in the future cannot be excluded, which can have a negative effect on the Group's profitability.

For ALTEO Group's power plants burning hydrocarbons, the key types of fuel (primarily natural gas) are procured from third-party suppliers. The natural gas transport agreements made by the ALTEO Group are in line with the practices used by the entire industry. Despite that, there is no guarantee that the fuel required for fueling the power plants will always be available, and it is especially difficult to plan with fuel supply in the case of external events. The natural gas transport agreements made by the ALTEO Group are also in line with the practices used by the entire industry and these may include an offtake (a.k.a. "take-or-pay") obligation, for the respective period, with a certain tolerance band. In the event of a significant drop in natural gas consumption, incurrence of a penalty by the ALTEO Group due to gas not taken over cannot be completely ruled out, and such an occurrence would have an adverse impact on the profitability of the Company.

# 34. Renewing and/or refinancing outstanding debts

In addition to loans granted by financial institutions, ALTEO Group uses in part bonds – issued by ALTEO either in a private or public offering – to fund its financing needs. As at the date of this Information Memorandum, the ALTEO Group holds a bond portfolio with a face value of HUF 12,400 million.

Negative changes and risks in the business prospects of the ALTEO Group, in the general financing environment, in the interest environment or in the general capital market atmosphere may have a negative effect on the renewal of bond debt and the refinancing of the ALTEO Group's outstanding loans would be possible only with significantly worse conditions or it might even become impossible. These circumstances may have a negative effect on future financing and on the financial situation of the ALTEO Group.

#### 35. Information technology systems

The activity of the ALTEO Group (in particular, the supervision of the power plants) depends on how information technology systems operate. The improper operation or security of the ALTEO Group's information technology (IT) systems may have adverse consequences for the business and profitability of the ALTEO Group.

# 36. Wholesale partner risks

If the partner in a wholesale transaction does not deliver or accept the contracted amount of energy, or cannot pay for the energy delivered, such failed transactions may lead to short- or long-term losses

for the Company. Although the ALTEO Group exercises utmost care in selecting its partners, any failure by them to meet their obligations would have a negative impact on the profitability of the ALTEO Group.

#### 37. Dependence on third-party suppliers

During the implementation of energy investments, the ALTEO Group greatly depends on the suppliers, manufacturers of certain equipment, as well as on the implementers and subcontractors, and that may have an impact on the implementation of the investments. The ALTEO Group does not always have full control over the equipment, installations and materials. If, for any reason, manufacturers or suppliers fail to deliver the equipment ordered by the ALTEO Group at the right time, for the right price and in the right quality, delays may occur in the implementation of investments and additional costs may arise, which may have an adverse impact on the profitability of the ALTEO Group.

#### 38. **Buyer risk**

A significant share of the ALTEO Group's revenues comes from a small number of buyers making large purchases. Consequently, winning or losing a client contract may already make a big difference in terms of the Company's future revenues and profitability.

As a consequence of having significant buyers, the ALTEO Group is exposed to non-payment risk. If an important buyer of the ALTEO Group fails to pay or pays lately, that might cause a significant loss to the ALTEO Group.

The ALTEO Group has fixed-term contracts with its significant buyers, suppliers and financing partners. There is no guarantee that after the expiry of these contracts, the parties can reach an agreement regarding the extension of these contracts. Even fixed-term contracts offer no guarantee against their termination before the end of their specified term due to some unexpected or exceptional event.

ALTEO Group sells electricity and provides district heating services for certain public institution users. Upon request from such users, the relevant Subsidiary is obliged to provide an exemption from termination due to late payment (a moratorium), for a specified period, subject to the conditions laid down by law. Costs occurred due to the moratorium must be borne by the relevant Subsidiary.

#### 39. The risk of key managers and/or employees leaving the Company

The performance and success of the ALTEO Group greatly depends on the experience and availability of its managers and key employees. Managers or key employees leaving the Company or their absence may have a negative impact on the ALTEO Group's operation and profitability.

## 40. The risk of introducing and using new power plant technologies

In accordance with its business plans, the ALTEO Group may introduce into the portfolio certain technologies that were not included in their power plant portfolio until now. Although the ALTEO Group implements only proven technologies holding a number of references, if the performance of a given technology is lower than previously projected, it may cause a loss to the ALTEO Group.

#### 41. Official decisions

In addition to the tax authority, several other authorities (such as the Central Bank of Hungary and HEPURA) are entitled to check the proper functioning of the rules at the ALTEO Group. The ALTEO Group does everything that can reasonably be expected of it to ensure the compliance of its operation with the requirements stipulated by the law or the authorities. Nevertheless, the possibility that future inspections by the authorities will result in statements leading to substantial expenses for the ALTEO Group, or that the competent authorities will impose certain sanctions (penalty, suspension of operation or withdrawal of the license required for operation) against some companies of the ALTEO Group cannot be excluded, which may have an adverse impact on the perception and profitability of the Company.

#### 42. Key licenses and qualifications

For performing their activities, members of the ALTEO Group need several permissions (such as small power plant consolidated permit, KÁT permit, as well as environmental and water rights licenses). If these certificates, qualifications and licenses are revoked or not extended, the business of the ALTEO Group would be profoundly limited. Therefore, this could have a significant negative impact on the Group's profitability.

# 43. The risk of not fulfilling the obligations associated with operating its own balancing group

As part of electricity trading activity, the various ALTEO Group Subsidiaries operate a balancing group of their own, an accounting organization with the membership of electricity users and electricity producers in contractual relationship with the various ALTEO Group Subsidiaries, and perform their related tasks specified in the laws and electricity supply regulations. The various ALTEO Group Subsidiaries themselves have all licenses, financial securities, assets and resources required for operating the balancing group, but in the case of a malfunctioning or a shortage, they may not be able to perform their duties as the entities responsible for the balancing group, therefore, they would have to bear all relevant damages and fines.

The various ALTEO Group Subsidiaries are involved in a balancing group cooperation with several balancing group managers. Should these balancing group managers suspend or terminate their activities, the transfer of their tasks may imply significant costs for the ALTEO Group and, if the transfer of the tasks performed by the balancing group managers cannot be settled immediately, without problems, then, even a significant amount of surcharge payment obligation may result from it.

#### 44. Risks related to the RPM business

In relation to the RPM Business, short-term (~1 year) contracts are typically concluded. Within the framework of this business, certain Subsidiaries of the ALTEO Group also perform scheduling group representative functions, which includes them being responsible for the submission of schedules on time and in compliance with legal and other regulations. If the schedules deviate from the actual

production profile, such deviation generates balancing energy costs for the ALTEO Group. Such costs may reduce the profitability of the RPM Business, which may even become loss-making.

#### 45. Options to purchase certain means of production

Third parties have options to purchase certain means of production of the ALTEO Group. If the relevant contracts are not amended or new service contracts are not signed, these assets will not contribute to the Company's revenues and profits after the time when they are sold. Apart from that, the Company may suffer losses from such sale transactions. In its business plans, the Company anticipates the expiration of these contracts and the loss of ownership of the means of production; any contract renewals or the retention or more favorable sale of ownership will result in additional profits compared to the plans.

On the basis of the investment and long-term heat supply contracts concluded between the legal predecessors of Alteo Therm Kft. and the local municipalities of Kazincbarcika, Ózd and Tiszaújváros, the municipalities are entitled to buy those heating power plants upon the expiry of such contracts, at the value specified in the accounting records.

Under a purchase option contract between MOL Petrochemicals Co. Ltd. and Sinergy on the Tisza-WTP business quota, MOL Petrochemicals Co. Ltd. is entitled to purchase, until June 30, 2027 at the latest, the Tisza-WTP business quota at a price calculated according to the methodology specified in the contract.

Under a long term contract concluded by Zugló-Therm and FŐTÁV Zrt. on purchasing and selling heat energy, as well as an agreement establishing a purchase option concluded at the same time, upon expiry of that contract (expected by May 31, 2030) or in the case of termination by Zugló-Therm, FŐTÁV Zrt. is entitled to buy the gas engine block heating power plant established by Zugló-Therm for an amount of EUR 1, further to its decision adopted at its discretion. If FŐTÁV Zrt. fails to exercise their purchase option, and the parties are unable to reach an agreement on the future of the heating power plant, Zugló-Therm will be obliged to demolish it at its own expense and restore the property used by it for this purpose to its original condition.

#### 46. Business relationships associated with the Owners' Group

The ALTEO Group is part of the Owners' Group, and there are several business relationships between the two groups. A portion of the ALTEO Group's revenues and services used comes from the Ownership Group. There is no guarantee that in the case of an eventual future change in the ownership structure of the Company or of these businesses the relationship of the ALTEO Group with these businesses remains unchanged. The termination of these buyer, financing and supplier relationships may have a negative effect on the profitability of the ALTEO Group and limit its options to access funding in the future.

#### 47. The risk of being categorized as a de facto group of companies

The ALTEO Group includes several Subsidiaries. In the case of ALTEO Group, in the absence of a uniform business policy or, in the case of certain Subsidiaries, the lack of other conditions, no control

agreement was concluded and ALTEO Group does not qualify as a recognized company group. At the same time, it cannot be excluded that based on the request of a legal entity with an interest of legal nature, the court will oblige the member companies of ALTEO Group to enter into a subordination agreement and to initiate the registration of the company group with the Court of Registration, or categorize ALTEO Group as an actual company group even in the lack of a court registration. In a situation like that, if a subsidiary was liquidated, the Company would be obligated to honor its debt repayment obligations toward the creditors, except if it can prove that the insolvency was not the consequence of the company group's integrated business policy.

#### 48. **Taxation**

The ALTEO Group does everything that can reasonably be expected of it to ensure that its operation is in compliance with the regulations, but it cannot be excluded that a future tax audit will result in substantial expenses in the form of a tax liability payable by the Company or its subsidiaries. The National Tax and Customs Administration of Hungary (abbreviation in Hungarian: NAV) performed a comprehensive tax audit at the Company for the year 2020. The audit findings did not result in any noteworthy changes in the tax positions of the Company, and the Company met all obligations imposed on it on the basis of those findings.

In certain acquisition contracts, the parties to the contract acting as sellers to the ALTEO Group accepted a full guarantee for the period of tax law limitation for the reimbursement of the tax debts of the target companies for the periods prior to their joining the ALTEO Group. Nevertheless, there is no guarantee that any claims for reimbursement against the sellers may be fully enforceable, which may result in a loss for the ALTEO Group.

# 49. Environmental risks

During their activities the ALTEO Group's companies use materials and apply technologies that could be harmful to the environment if used inappropriately, not complying with the laws or the applicable licenses. Members of the ALTEO Group have the necessary environmental licenses and policies in place, and their expert staff do their job with special care as required by the nature of this business. But there could be extraordinary events which may entail invoking the environmental remediation obligation of the affected company or imposing a fine, or may lead to enforcing claims against the affected company. The ALTEO Group's insurance policies may not provide any cover or full cover for damages and costs resulting from such events, which may result in a loss for the ALTEO Group.

# 50. Risk of bankruptcy and liquidation proceedings

If the court requires bankruptcy proceedings to be instituted against the Company, the Company will be granted a payment extension. Pursuant to Section 10(4) of the Bankruptcy Act, the term of payment is extended until 00:00 a.m. on the second business day following the 120<sup>th</sup> day from the publication of the decision on the bankruptcy proceedings. Under certain conditions, the extension may be prolonged for up to 365 days from the start date of the bankruptcy proceedings. In the event of liquidation proceedings, the Bond claims of Bond holders will be satisfied as other receivables pursuant

to Section 57(e) of the Bankruptcy Act. Any bankruptcy or liquidation proceedings initiated against the Company would have a significantly adverse impact on the rate of Bonds and the probability of their full repayment.

# Any discrepancies between the data in the consolidated and IFRS reports and the data in the reports prepared in line with the Hungarian Accounting Standards (HAS)

The Company and its Subsidiaries prepare individual reports in line with HAS for each financial year. Beginning with the fiscal year of 2010, the Company prepares a consolidated financial statement according to the IFRS standards in addition to the separate HAS report. As of 2017, the Company has prepared its separate financial statement in line with the IFRS standards. Valuation and presentation principles applied in the reports of subsidiaries and of the Company prepared according to the HAS requirements are different from those applied in the consolidated financial statement. Due to the differences in the accounting systems, the information content of the simple aggregation of the separate HAS financial statements and that of the consolidated IFRS financial statement are independent and separate.

#### 52. The risk of entering new geographical markets

The ALTEO Group might implement acquisitions and green-field investments overseas as well, therefore, any unfavorable changes in the macroeconomic, business, regulatory and/or legal environment of the target countries may have an adverse effect on the financial performance of the projects obtained through acquisition or implemented through green-field investments and consequently, on the profitability of the ALTEO Group.

# III. Changes in accounting policies, potential impact of IFRSs and IFRICs not yet effective as at the reporting date of the financial statements and earlier application

The Company's accounting policies applied earlier did not change, with the exception of the listed items.

New accounting policies as of January 1, 2022

# The following standards and interpretations (and their respective amendments) became effective during the 2022 fiscal year

New and amended standards and interpretations published by IASB and accepted by the EU that become effective from this reporting period:

New and amended standards – to be applied for the financial years starting from January 01, 2022:	Effective date	EU endorsement	ALTEO Group
Annual IFRS developments: 2018-2020 cycle	01/01/2022	approved	none
Conceptual framework for financial reporting (amendments to IFRS 3)	01/01/2022	approved	none
IAS 37 Provisions, contingent liabilities and contingent assets (Amendment - Onerous contracts - Cost of contract performance)	01/01/2022	approved	none
IAS 16 Property, plant and equipment (Amendment - Revenue before use)	01/01/2022	approved	none

#### Amendments to the existing Standards issued by IASB and adopted by the EU but not yet effective

At the date of authorization of these financial statements the following standards issued by IASB and adopted by the EU and amendments to the existing standards and interpretations were in issue but not yet effective.

The implementation of these amendments, new standards and interpretations would not influence the financial statements of the Company in a significant manner.

Application for subsequent business years:	Effective date	EU endorsement	ALTEO Group
IFRS 17 Insurance Contracts (issued on May 18, 2017, endorsed by the EU)	01/01/2023	approved	there will be no effect
Disclosure of material accounting policy information amending IAS 1 and IAS 8, and IFRS Practice Statement 2	01/01/2023	approved	there will be no effect
Definition of accounting estimates amending IAS 8	01/01/2023	approved	there will be no effect
Amendment of IAS 12 Income Taxes	01/01/2023	approved	there will be no effect
IFRS 16 Leases (Amendment - Liabilities under leaseback)	01/01/2024	approved	there will be no effect
IAS 1 Presentation of financial statements (Amendment - Classification of liabilities as short or long-term)	01/01/2024	approved	there will be no effect
IAS 1 Presentation of financial statements (Amendment - Short-term liabilities with Covenants)	01/01/2024	approved	there will be no effect

The IFRSs adopted by the EU currently do not significantly differ from the regulations adopted by the International Accounting Standards Board (IASB), with the exception of the new standards listed below, any amendments of the existing standards and new interpretations that were not yet adopted by the EU by the disclosure date of the financial statements.

The implementation of these amendments, new standards and interpretations would not influence the financial statements of the Group in a significant manner.

# IV. Critical estimates used in preparing the financial statements and other sources of uncertainty

In preparing its financial statements, the Company made critical estimates in connection with the following topics which, as a result, are sources of uncertainty.

Changes in accounting estimates is done by assessing the modification of the carrying amount of an asset or liability or the amount of the periodical use of the asset, performed based on the evaluation of the present situation of the assets and liabilities and the related expected future profits and commitments. Changes in accounting estimates are caused by new information or new developments, so, accordingly, these do not qualify as corrections. It is not necessary to change the modification of the data of the comparative period if the accounting estimates change. The estimates are always based on the best information available at that time.

The management of the Company must review the accounting estimates of the following areas at least annually: The management of the Company uses estimates when preparing the financial statements.

Estimates concerning the depreciation of the fixed assets (e.g.: useful life) The useful lives and
residual values of fixed assets and the related decommissioning liability can be determined
using estimates. With regard to the R&D project, the amortization rate has been set in
proportion to the expected recovery. Due to the high value of fixed assets, even slight changes
in such estimates can have a considerable effect.

- With regard to the cost of right-of-use assets and lease liabilities, the interest rate used for discounting could not be determined using actual market data; instead, alternative methods had to be employed.
- Revenues and profit or loss recognized in connection with the construction-installation projects were determined based on the present circumstances.
- The recovery of deferred tax assets recognized was accounted for based on the present market environment and tax legal regulations. Changes in any of these factors may modify actual recovery.
- Estimates concerning the creation of provisions (e.g.: methodology of calculation, indicators for determining provisions)
- Estimates concerning the evaluation of inventories and receivables The management's
  judgement in calculating the impairment of trade receivables is a critical decision which
  directly impacts profit or loss.
- In the case of an obligation arising from a conditional purchase price, the management estimates applied influence the size of the obligation.

#### Estimates concerning fair value

In the case of an obligation arising from a conditional purchase price, the management estimates applied influence the size of the obligation.

Tax assets and liabilities in the statement of financial position Deferred tax assets were recorded due to considerable deferred losses and are expected to be recovered according to the Company's plans; however, changes in the legal environment may result in a significant change in the value of such assets.

Changes or observations giving rise to the review of accounting estimates:

- Changes in laws,
- Changes in the economic environment,
- Changes in the operation or procedures of the companies.

Many of the Company's assets can be tested for impairment at CGU level. Identifying CGUs requires complex professional judgement. In addition, when determining the recoverable value of CGUs, the Company's management is forced to rely on forecasts for the future which are uncertain by nature. The estimation of the recoverable value involves significant amounts even at the level of the financial statements.

The management's judgement in calculating the impairment of trade receivables is a critical decision which directly impacts profit or loss.

Whether the assets and know-how created under the Research and Development project can be utilized is highly dependent on the market and regulatory environment.

Of the power plant units of certain subsidiaries of the Company, the energy production of

- wind turbines,
- heating power plants,
- hydropower plants,
- solar power plants

depends on the weather, therefore, changes in certain elements of the weather (wind force, temperature, water yield) can also have a significant impact on the efficiency of the units in question.

In the case of certain subsidiaries of the Company, much of the capacities of power plants of are devoted to one or two clients. Power plants where the Group has not signed long-term supply contracts with clients are exposed to the risk of clients being lost.

The operation and profitability of the Company and its subsidiaries depends on the government regulation of the market, especially on the taxation policy adopted by the state.

# V. Statements of profit or loss and of financial position

Allocation of the Company's statement of profit or loss to segments has been performed. Presentation of the profit by segments is included in Note 32.

#### 1. Revenue

On the Company's revenue line only items attributable to the Company's core activity are accounted for, not being revenues connected to discontinued activities.

The revenue of the Company is the sum of the following items:

- Revenue from services and sales performed (invoiced)
- Revenue from seasonal (continuously performed) activities disclosed as accrued income.
- In the case of the energy industry projects, the recognized revenue was determined taking account of the stage of completion.
- The Company leaves out taxes, fees recovered on behalf of the state or some other party from its revenues and recognizes then as items decreasing expenses.
- Lease income on subsidiaries recognized under leases according to IFRS16 rules are recognized as revenues. Apart from the energy storage units and the electric boiler installed in Sopron, the Company does not keep any separate assets for leasing purposes, nor does it lease its own assets. The Company does not sublease its leased assets.
- The Company did not have royalty or dividend which should have been recognized as revenue.

Composition of revenues by geographic distribution:

Davision	2022	2021
Revenues	HUF thousand	HUF thousand
Domestic sales revenue	24 776 281	13 761 753
Export sales revenue	36 279	568
	24 812 560	13 762 321

The breakdown of revenue by activities is as follows:

Sales revenues	2022 HUF thousand	2021 HUF thousand
Operation, maintenance and management services	23 529 917	13 157 161
Project development	906 510	350 959
Operating lease	297 087	169 000
Accounting services	72 954	68 748
Lease fee revenue	-	3 753
Other	6 093	12 699
	24 812 560	13 762 321

Revenue from operation, maintenance and management services: the operation, maintenance and management services provided by the Company.

<u>Project development</u> Project work, power plant construction, engineering services.

Operating lease: revenue from the lease of energy storage units and means of production.

Operating lease maturity analysis:

Operating lease	2018	2019	2020	Year 2021	2022	2023	2024	2025	2026	2027
Operating lease	HUF thousand	<b>HUF thousand</b>	<b>HUF</b> thousand	<b>HUF</b> thousand	HUF thousand					
Energy storage facility Budapest	36 000	144 000	144 000	144 000	144 000	144 000	144 000	144 000	144 000	144 000
Energy storage facility Kazincbarcika	-	-	-	25 000	150 000	150 000	150 000	150 000	150 000	150 000
Sopron electric boiler	-	-	-	-	3 087	56 376	60 886	65 757	68 387	73 858

<u>Accounting services</u>: administration, tax consultancy and accountancy services provided by the Company. <u>Other</u>: any revenue not disclosed above.

# 2. Material expenses

Material expenses include items attributable to the Company's core activity only, not being expenses connected to discontinued activities.

Material expenses	2022 HUF thousand	2021 HUF thousand
Operation, maintenance and project development	(4 186 801)	(3 036 668)
Expert fees /accounting, auditing, consultancy/	(671 027)	(473 084)
Rent /office, car, other devices, IT/	(147 354)	(182 906)
Marketing, education, further training costs	(156 543)	(118 352)
Fuel	(96 387)	(60 419)
Bank expenses, insurance	(57 311)	(70 289)
Office maintenance exp. /operation, telephone, materials/	(54 677)	(50 216)
Membership fees, duties	(8 967)	(5 909)
Other costs	(77 831)	(55 992)
	(5 456 898)	(4 053 835)

The Company applies exemptions as specified in IFRS 16. The Standards provide exemption from the recognition requirements applicable to leases in case of short-term leases and the lease of low-value assets, and allows for their recognition as an expense during the lease term, that is, under the current rules of recognition governing operating leases. The Company recognizes the following items as lease payments: car leases maturing within one year, and the lease of certain IT equipment of small value, the lease of working clothes and of other assets. The lease of these assets is recognized directly in the statement of financial position of the period in question among the material expenses.

Rental fees	2022 HUF thousand	2021 HUF thousand
Property rent	(22 293)	(67 465)
Vehicle rental	(47 698)	(23 882)
Site premises rent	(38 530)	(36 660)
Workwear rent	(16 052)	(35 805)
IT equipment rent	(8 587)	(4 605)
Rental fee of machinery, equipment	(938)	(3 311)
Other rental fees	(13 256)	(11 178)
	(147 354)	(182 906)

# 3. Personnel expenses

Personnel expenses	2022	2021
r et soffiliet expenses	HUF thousand	<b>HUF thousand</b>
Wages	(3 906 112)	(2 960 051)
Costs of share-based benefits	(830 840)	(263 734)
of which ESOP II 2020-2022	(184 073)	(263 734)
of which ESOP II 2022-2024	(373 192)	-
of which ESOP II 2022-2025	(273 575)	-
Contributions	(580 200)	(550 623)
Other personnel expenses	(440 469)	(415 305)
	(5 757 621)	(4 189 712)

<u>Wages:</u> Salaries paid to employees. The increase is attributable to growing headcount and the rate of wage increases following inflation.

<u>Costs of share-based benefits:</u> The obligations of the Company relating to ESOP benefits are explained in Sections 19.4 and 24, while privately placed ordinary shares are discussed in Section 19.1.

Contributions: Taxes relating to wages, personnel and other in-kind benefits.

Other personnel expenses: Benefits in kind, entertainment expenses and reimbursements to employees.

Average statistical headcount (persons)	2022	2021
Alteo Nyrt.	291	270

Headcount 2021	Average statistical headcount	Total gross wages	Of total gross wages bonus, premium	Personnel-type payments	Of personnel-type payments bonus, premium	Social contr. payable
Full-time						
blue-collar	97	760 795	63 457	58 082	-	117 923
white-collar	167	2 089 957	459 445	93 760	263 734	323 943
Part-time						
blue-collar	-	-	-	-	-	-
white-collar	6	48 993	10 637	1774	-	7 594
Other employees not on payroll	-	60 306	17 187	3 533	-	9 347
ad hoc	-	-	-	-	-	-
	270	2 960 051	550 726	157 149	263 734	458 808

Headcount 2022	Average statistical headcount	Total gross wages	Of total gross wages bonus, premium	Personnel-type payments	Of personnel-type payments bonus, premium	Social contr. payable
Full-time						
blue-collar	104	968 295	89 265	47 123	-	139 524
white-collar	182	2 837 306	647 011	917 520	830 840	408 833
Part-time						
blue-collar	-	-	-	-	-	-
white-collar	5	47 390	10 828	1 000	-	6 828
Other employees not on payroll	-	52 981	4 825	4 781	-	7 634
ad hoc	-	140	-	-	-	20
	291	3 906 112	751 929	970 424	830 840	562 840

# 4. Depreciation and amortization

Depreciation and amortization	2022	2021
Depreciation and amortization	HUF thousand	<b>HUF thousand</b>
Depreciation and amortization	(704 636)	(460 830)
	(704 636)	(460 830)

Depreciation is explained in detail in Section 9.

# 5. Capitalized own production

Capitalized own production	2022 HUF thousand	2021 HUF thousand
Capitalized value of assets produced by the Company, wages	233 951	201 929
Other own performance - wages and material expenses	11 422	5 768
	245 373	207 697

Capitalized own production includes personnel and other material expenditures incurred directly in connection with the assets produced within the Group. The capitalized value of own production is explained in Section 9.

# 6. Other revenues and expenses, net

Other income and expenses incurred in the current year and the comparative period were as follows:

Other revenues and expenses, net	2022 HUF thousand	2021 HUF thousand
Impairment	(127 383)	(90 751)
Receivable released	(127 167)	(49 895)
Cash transferred	(32 222)	(3 050)
Fines, compensation, default interest imposed (paid)	(5 728)	(182)
Inventory difference	(2 057)	(3 167)
Taxes and other payment obligations	(363)	(388)
Sale/scrapping of fixed and intangible assets	1 608	(582)
Other settlements	3 748	11 192
Subsidies and grants received	51 254	51 254
	(238 310)	(85 569)

<u>Impairment:</u> No impairment has been reversed in the current year. Individual impairment and impairment recognized based on the ECL model for 2022 amounted to HUF 127,383 thousand.

<u>Receivable released:</u> HUF 30,000 thousand of the loan receivables from the subsidiary Alteo-Go Kft. A loan of HUF 95,543 thousand and interest of HUF 1,624 thousand was released with regard to Sinergy Energiaszolgáltató Kft.

<u>Cash transferred:</u> The Company provided grants to foundations and nonprofit organizations in the total amount of HUF 32,222 thousand.

<u>Fines, compensation, default interest received/paid:</u> The effect of the legal consequences arising during the usual course of business of the Company, recognized on a net basis.

<u>Inventory difference:</u> Discrepancies identified during stocktaking of inventories.

<u>Taxes and other payment obligations:</u> The taxes disclosed are not income taxes. These contain deductions imposed by municipalities (vehicle tax), taxes to be credited to other expenses (environmental product tax) and other fees.

<u>Sale/scrapping of fixed and intangible assets:</u> The profit or loss on Fixed asset other than amortization, resulting from the derecognition of rights of use and the proceeds of sales of fixed assets.

<u>Other settlements:</u> This line contains gains relating to insurance policies as well as other expenses and incomes that cannot be categorized, such as partner and tax current account settlements, time-proportionate personnel repayments due to the departure of staff, rounding differences.

<u>Subsidies and grants received:</u> The time-proportionate income from subsidies and grants recognized in deferred income.

# 7. Finance income, expenditures, net

Finance income consists of the following items:

Financial profit	2022 HUF thousand	2021 HUF thousand
Dividend received	2 502 000	1 930 000
Received/receivable interest	931 487	294 218
Foreign exchange difference	154 351	33 855
Other financial settlements	-	775
Income from financial transactions	3 587 838	2 258 848
Impairments	(13 886)	(13 156)
Interests paid/payable	(626 979)	(493 175)
Foreign exchange difference	(171 331)	(65 240)
Expenses on financial transactions	(812 196)	(571 571)
	2 775 642	1 687 277

<u>Dividend received:</u> The Company is entitled to dividend after its shares in its subsidiaries. In 2022 dividends received included the following:

Domaszék Kft.
 Monsolar 2MW Kft.
 Sunteo Kft.
 Pannon Szélerőmű Kft.
 Euro Green Energy Kft.
 HUF 30,000 thousand
 HUF 40,000 thousand
 HUF 1,100,000 thousand
 HUF 1,300,000 thousand

<u>Interest received/due, Interests paid/payable (Net interest expenses):</u> Interest on loan receivables and payables to related parties, interest on bonds relating to the current year, interest on term deposits and cash-pool as well as interest on lease right-of-use assets.

Foreign exchange difference: foreign exchange difference realized on items settled in Euro.

The Company recorded no cash flow hedge transactions in its financial income in 2022.

<u>Impairment</u>: recognized impairment of shares was determined based on the discounted cash flow model considering the recoverable amount. The share traffic table in Note 11 contains the distribution of recognized impairment concerning certain subsidiaries.

# 8. Income taxes in profit or loss

The Company pays tax under Hungarian tax law. In the Hungarian tax system, such tax expenses for the Company included corporate tax, the innovation contribution and the local business tax.

Income taxes	2022	2021
income taxes	HUF thousand	<b>HUF thousand</b>
Corporate tax	(6 844)	(49 801)
Business tax	(438 737)	(235 671)
Innovation contribution	(67 209)	(36 418)
Deferred tax expenses	(1 136 333)	(283 341)
	(1 649 123)	(605 231)

Tax matters often require estimates and decisions which will later contradict the opinion of the tax authority; therefore, a subsequent tax audit may reveal additional tax liabilities for periods for which a tax return has already been submitted. The Company operates in a tax environment which grants tax authorities a wide range of powers to reclassify items and taxpayers are usually helpless against these powers. The Company does everything that can reasonably be expected of it to ensure that its operation is in compliance with the regulations, but it cannot be excluded that a future tax audit will result in substantial expenses in the form of a tax liability payable by the Company.

The NAV performed a comprehensive tax audit at the Company for the fiscal years of 2018 and 2020. In the course of the audit, no tax deficiencies were identified, and no negative sanctions arising from legal consequences were established.

# Elaboration of corporate tax

Elaboration of the tax base	comm.	2022	2021
IFRS profit or loss before taxes	12.	HUF thousand 15 685 436	HUF thousand 6 867 349
Increasing items	12.	1 903 941	2 503 089
Planned and extraordinary depreciation charge recognized in the tax year	-		
pursuant to the Accounting Act	9.	705 664	461 656
Fines established in final decisions or obligations arising from legal consequences, recognized as expenses	6.	433	157
Amount of impairment recognized regarding receivables	6.	141 268	130 594
Receivables released (except to the benefit of a private individual)	6.	159 389	54 618
Other		66 347	36 078
Amount of Share based payment to employees for equity instruments recognized against profit or loss before taxes, and the specified sum of the ESOP organization relating to equity instruments	3.	830 840	1 819 986
Decreasing items	-	17 589 377	8 817 089
Amount written off from the loss carried forward (negative tax base) from	12.	-	550 965
previous years		505.004	
Depreciation recognized in accordance with the tax legislation	9.	595 901	346 940
Allocated reserves within retained earnings, but not more than 50% of profit before taxation or HUF 500 million per tax year (development reserve)	19.3	13 660 786	3 150 000
Dividends, shares received and recognized as income	7.	2 502 000	1 930 000
Impairment reversed regarding receivables in the tax year, irrecoverable	6.	-	26 726
portion of the cost of receivables		17.425	
Determined amount of grant, benefit	6.	17 435	-
Amount of Share based payment to employees for equity instruments recognized against profit or loss before taxes, and the specified sum of the ESOP organization relating to equity instruments	19.4	297 983	2 540 369
Local business tax, innovation contribution	31.	515 272	272 089
Tax base		-	553 349
Tax (9%)		-	49 801
Benefit (reducing taxes)		-	(11 368)
Tax pursuant to the Corporate Tax Act		-	38 433
Support for sports and arts entitling to tax benefit		-	-
Amendment of corporate tax for previous years	31.	6 844	11 368
Effect of corporate tax on profit or loss		6 844	49 801
Deferred tax asset (Fixed assets, Intangible assets)	12.	1 495 023	984 200
Deferred tax asset (Impairment)	12.	(578 278)	(438 925)
Deferred tax asset (ESOP Program 2024 long-term liability)	12.	(373 192)	-
Deferred tax asset (ESOP Program 2025 long-term liability)	12.	(273 575)	-
Deferred tax asset (Holiday accrual) Deferred tax asset (share purchase)	12. 12.	(56 660) (287)	_
Deferred tax asset (employee share award)	12.	(9 685)	-
Recognition of deferred tax liabilities (Provisions)	12.	(15 500)	(15 500)
Recognition of deferred tax liabilities (Development reserve)	19.3	16 117 856	3 150 000
Effect of deferred taxes on profit or loss		1 136 333	283 342
Local business tax expenditure	31.	448 063	235 670
Adjustment of local business tax of previous years	31.	(9 326)	-
Innovation contribution expenditure	31.	67 209	36 418
Effect of income taxes on profit or loss		1 649 123	605 231

The amount of deferred taxes disclosed in the statement of financial position is included in Note 12. The tax authority may review books and records at any time within the 6 years following the relevant tax year and may impose additional taxes or fines. The management of the company is not aware of any circumstances from which a significant obligation might originate burdening the Company under such a legal title.

The recognized tax expense can be related to the theoretical tax (which is the profit or loss before taxes times the effective tax rate):

Income Access		2022	2021
Income taxes	comm.	HUF thousand	<b>HUF thousand</b>
Profit or loss before taxes	12.	15 676 110	6 867 348
Theoretical tax (9%)	12.	(1 410 850)	(618 061)
Explanation:			
Tax adjustment for previous year	12.	(6 844)	-
Current tax	12.	-	(49 801)
Tax benefits	12.	-	11 368
Tax for discontinued activities	12.	-	-
Timing differences (deferred tax)	12.	(1 136 333)	(283 341)
Permanent differences and unrecognized tax assets	12.	(274 517)	(284 919)
Amount of theoretical tax (corporate tax)		(1 410 850)	(618 061)

# 9. Fixed and intangible assets

The changes in assets are detailed in the following table:

Gross value (HUF thousand)	Property, plant and equipment	Other intangible assets	R&D	Rights of use	Total
January 1, 2021	1 312 397	286 115	378 432	328 164	2 305 108
Acquisition/put to use	1 325 512	97 315	-	919 007	2 341 834
Own production/investment capitalization	59 618	82 582	59 729	-	201 929
Decrease IFRS 16	-	-	-	(29 602)	(29 602)
Investment	52 378	-	-	-	52 378
Sale	(962)	-	-	-	(962)
December 31, 2021	2 748 943	466 012	438 161	1 217 569	4 870 685
Acquisition/put to use	655 669	58 996	-	242 943	957 608
Own production/investment capitalization	94 811	139 140	-	-	233 951
Decrease IFRS 16	-	-	-	(35 914)	(35 914)
Investment	60 439	-	-	-	60 439
Sale	(1 239)	-	-	-	(1 239)
December 31, 2022	3 558 623	664 148	438 161	1 424 598	6 085 530

Accumulated depreciation (HUF thousand)	Property, plant and equipment	Other intangible assets	R&D	Rights of use	Total
January 1, 2021	328 992	109 591	45 552	99 281	583 416
De-recognition, sale	(551)	-	-	(29 187)	(29 738)
Rounding	1	-	-	-	1
Depreciation and amortization	229 377	52 016	38 183	141 254	460 830
December 31, 2021	557 819	161 607	83 735	211 348	1 014 509
De-recognition due to reclassification	(977)	-	-	(23 244)	(24 221)
Depreciation and amortization	350 838	101 334	47 156	205 308	704 636
December 31, 2022	907 680	262 941	130 891	393 412	1 694 924

Net value (HUF thousand)	Property, plant and equipment	Other intangible assets	R&D	Rights of use	Total
2018.12.31	1 010 392	86 207	243 563	-	1 340 162
2019.12.31	1 050 319	153 545	353 097	131 874	1 688 834
2020.12.31	983 405	176 524	332 880	228 884	1 721 692
2021.12.31	2 191 124	304 405	354 426	1 006 221	3 856 176
2022.12.31	2 650 943	401 207	307 270	1 031 186	4 390 606

The depreciation of fixed assets is determined as explained in the accounting policy, in a straight-line manner.

<u>Property</u>, plant and equipment: This class of assets includes constructions on leased real estate, IT assets, as well as machinery, equipment and tools required for operation and maintenance.

Other intangible assets: This item includes the software and the corporate governance system used by the Company.

Experimental development assets: Between July 01, 2017 and June 30, 2019, co-funded by the National Research Development and Innovation Fund, the Company successfully produced a know-how asset as a result of its activity in connection with the integration of small heat and electricity cogeneration plants and weather-dependent electricity generators, electricity-based heat energy production units and a battery electricity storage facility belonging to the existing virtual power plant. In the opinion of the Company's management, the research activity aimed at generating other intangible assets meets the IAS 38 recognition criteria and the know-how created as a result of the activity generates revenue. Costs incurred in the course of the development project are recognized among intangible assets.

The Company's management is of the view that the fixed assets acquired and intangible asset recorded under the project for "Developing an innovative model for battery energy storage applications" acquired through succession as part of the merger by absorption in 2018 can be recognized and will deliver a return on investment as indicated by existing business plans. The asset meets the IAS 38 criteria.

The Company's management is of the view that the fixed assets acquired and intangible asset recorded under the project for "Developing an innovative model for battery energy storage applications" launched in 2019 and implemented in 2021 can be recognized and will deliver a return on investment as indicated by existing business plans. The asset meets the IAS 38 criteria. The 5 MW battery energy storage facility implemented at the Kazincbarcika Heating Power Plant in addition to the primary (FCR) regulatory objective, provides gradient support to the secondary (aFRR) regulation required for the maintenance of balance in the system. It participates in frequency regulation (FCR) and secondary regulation (aFRR) alike. The invested amount is around HUF 1,015 billion, to be amortized over 10 years.

The Company's project started at the end of 2021: construction and development of real-time autonomous energy information and production management system, consisting of two parts: Installation of an electric boiler in Sopron: The construction started in December 2022; the Company utilizes the asset through leasing.

Artemis (Autonomous Real-Time Energy Management Information System): Production management system; the Rényi Institute is involved in its development. It uses self-learning algorithms and artificial intelligence to optimize and balance the production of connected devices in real time. It collects data in real time from the connected production devices. The developed production management system will be capable of data mining, processing, analysis that allow the system to make and implement decisions. Based on the available technical and market data the system can make real-time decisions to ensure that assets in multi-element portfolios can operate at a load level that allows technical and economic optimum to be achieved. The process is supported by AI and self-learning algorithms that are very fast and efficient despite their extremely high computing requirements.

<u>Rights of use:</u> The 1532.29 m2 of office space rented in the Globe 3 Office Building since July 2021 is recognized under rights of use in IFRS 16. The office lease has a term of 5+5 years with a gross value of

HUF 808,720 thousand in the Company's books. The rent for the warehouse located in the Polgár Industrial Park, which serves as the site for the maintenance unit of the Company, is recognized as a right-of-use asset from 2022 on. The area includes 903.32 m2 of warehouse and 112.24 m2 of office space.

There are no assets that might need to be removed at the end of their useful life and such removal would involve significant expenses. There is no asset to which the component approach needs to be applied.

As at December 31, 2022 the Company had no asset to be considered as a qualifying asset, so no borrowing costs had to be capitalized; and there is no asset that is subject to a lien under a loan agreement.

The Company does not possess assets which are expected to cause environmental damage that the Company would be required to neutralize.

Apart from the energy storage units and the electric boiler in Sopron, the Company does not keep any separate assets for leasing purposes, nor does it lease its own assets.

The Company had no assets, either in the previous or in the current year, classified as assets held for sale.

The Company does not possess assets regarding which it would employ the revaluation model. The Company does not possess intangible assets with indefinite lifecycles.

The management of the Company performs the necessary tests for CGUs as at each reporting date to determine whether the recognized value can be considered recoverable. In the current year, the tests performed showed the Group's assets to be recoverable so it is not necessary to recognize impairment.

# 10. Long-term loans given

In the current year, long-term loans given were as follows:

Long-term loans given (HUF thousand)	January 01, 2022 Opening gross portfolio	January 01, 2022 opening impairment	Provision	Repayment	Impairment	Forgiveness	interest capitalization	Reclassification as short-term	12.31.2022
Alte Go Kft.	166 452		10 000		-	(30 000)	-		146 452
ALTEO Energiakereskedő Zrt.			-	-		-	-		-
ALTEO-DEPÓNIA Kft.	139 000		-	(139 000)	-	-	-		-
Alteo-Therm Kft.			-	-		-	-		-
Domaszék Kft.	22 292		-		-	-	-		22 292
Edelyn-Solar Kft.			103 012	-		-	-		103 012
Energigas Kft.	166 886	(166 886)	-		(13 528)	-	13 528		-
Euro-Green Energy Kft. * (absorber)	3 272 386		-	-		-	-		3 274 386
of which e-WIND Kft. * (absorbed)	359 886				-			-	359 886
of which Tisza-BioTerm Kft. *(absorbed)	2 500		2 000						4 500
of which WINDEO Kft.* (absorbed)	810 000				-			-	810 000
FE-Group Zrt.			300 400	-		-	-		300 400
Monsolar Kft.	431 288		-		-	-	-		431 288
Pannon Szélerőmű Kft.	1 550 000		-	-		-	-		1 550 000
Sinergy Energiaszolgáltató Kft.	200 000		-	(104 457)	-	(95 543)	-		-
SUNTEO Kft.	1 090 417		-	-		-	-		1 090 417
Loans given - principal	7 038 721	(166 886)	415 412	(243 457)	(13 528)	(125 543)	13 528		6 918 247
Interests on loans given to associates and affiliated companies	151 431		31 157	-		(1 624)	-		180 694
Loans to employees	14 279		12 124	(4 259)		-	-	(22 144)	-
ECL model interest	-	(7 302)	(602)	-		-	-		(7 904)
ECL model principal		(7 023)	-	243		-	-		(6 780)
Loans given	7 204 431	(181 211)	458 091	(247 473)	(13 528)	(127 167)	13 528	(22 144)	7 084 527

The Companies marked with  ${\rm *}$  were absorbed by Euro Green Energy Kft. on June 30, 2022.

The Company adjusted the interest rates of loans given to those of the sources of funding (cf. terms and conditions of financing in Section 23. *Debts on the issue of bonds*). The recoverable values of loans given are shown in the statement of financial position.

<u>Impairment:</u> Based on the assessment of the management of the Company, the 100% of the loan given to Energigas Kft. has been impaired. The items relating to the ECL impairment applied to financial assets are presented in detail in section 17.

<u>Forgiveness:</u> The Company remitted HUF 30,000 of the loans granted to Alte-Go, working in the E-mobility business, as well a loan amount of HUF 95,543 thousand and interest of HUF 1,624 thousand to Sinergy Energiaszolgáltató Kft.

<u>Merger by absorption:</u> Euro Green Energy Kft. is liable, as a legal successor, for the loan and the interest liabilities of the absorbed companies.

<u>Interest capitalization:</u> Capitalization of annual interests set out in the loan agreement into principal. <u>Reclassification as short-term:</u> Loan receivables due in 2023.

# 11. Shares in subsidiaries:

#### Shares in subsidiaries:

Long-term participation in subsidiary (HUF thousand)	12.31.2021	Merger by absorption	Acquisition of participation	12.31.2022	Transformation	1.1.2023
ALTE-A Kft.	1 070	-	-	1 070	-	1 070
ALTE-GO Kft.	20 000	-	-	20 000	-	20 000
ALTEO Energiakereskedő Zrt.	48 094	-	-	48 095	-	48 095
ALTEO-DEPÓNIA Kft.	13 000	-	-	13 000	-	13 000
Alteo-Therm Kft.	4 082 025	-	-	4 082 025	-	4 082 025
Domaszék Kft.	173 160	-	-	173 160	-	173 160
Eco First Kft.	3 000	-	-	3 000	-	3 000
Edelyn-Solar Kft.	-	-	735 304	735 304	-	735 304
Euro Green Energy Kft.* (absorber)	2 717 352	31 000	-	2 748 352	-	2 748 352
FE-Group Zrt.	-	-	360 480	360 480	-	360 480
HIDROGÁZ Kft.* (absorbed)	10 000	(10 000)	-	-	-	-
Monsolar Kft.	38 000	-	-	38 000	-	38 000
Pannon Szélerőmű Kft.	2 405 890	-	-	2 405 890	-	2 405 890
Sinergy Energiakereskedő Kft.	100 000	-	-	100 000	-	100 000
Sinergy Kft.	245 353	-	-	245 353	-	245 353
SUNTEO Kft.	634 915	-	-	634 915	-	634 915
Tisza-Bioterm Kft. *(absorbed)	21 000	(21 000)	-	-	-	-
Participating interests total	10 512 859	-	1 095 784	11 608 644	-	11 608 644
Long-term participation in associate (HUF thousand)	12.31.2021	Purchase	Purchase price	12.31.2022	Transformation	1.1.2023
Energigas Kft.	100	-	-	100	-	100
Participating interests total	100	-	-	100	-	100

The Companies marked with \* were absorbed by Euro Green Energy Kft. on June 30, 2022.

Shares are described in the Section ALTEO members on the reporting date

#### Investments recognized as leases:

Tisza-WTP Vízelőkészítő és Szolgáltató Korlátolt Felelősségű Társaság

The Company recognized its subsidiary not under shares, but rather as lease receivables in accordance with the IFRS 16 (formerly IFRIC4) rules (see Note 13). The Company has a 100% share in the undertaking.

# Valuation of investments in the current period:

The management of the Company performs the necessary tests for shares by every reporting date to determine whether the reported value is considered recoverable.

For subsidiaries where the tests performed showed that the shares, fully or in part, were not recoverable, impairment was recognized in the current year. No impairment of shares were recognized or derecognized in 2022.

Concerning subsidiaries, the Company applied the DCF model with the discount rate according to the activity of the subsidiary in question (renewable/traditional energy production) and the date of the generated cash flows 10.67%-11.36%).

#### Breakdown of the discount rates used:

Classification	Rate
Alteo Group	11,36%
Cogeneration Virtual Power Plant	10,94%
Renewables industry	10,67%
Alteo Complex	11,36%

#### 12. Deferred tax liabilities

When calculating deferred taxes, the Company compares the amounts to be considered for taxation purposes with the carrying amount of each asset and liability. If the difference is reversible (i.e. the difference is equalized in the foreseeable future), then a deferred tax liability or asset is recorded in a positive or negative amount as appropriate. Recoverability was separately examined by the Company when recording each asset.

When computing taxes, the Company used a 9% rate upon reversal for both years as the assets and liabilities in question will turn into actual taxes in periods when the tax rate is 9% as specified by the effective laws.

Deferred tax assets are supported by a tax strategy which confirms that the asset is expected to be recovered based on the information available. The change in deferred taxes was recognized by the Company in the statement of profit or loss.

The tax balances and temporary differences for 2021 are as follows:

Deferred tax liability (HUF thousand) 12/31/2021	comm.	Tax value	Accounting value	Difference
Fixed and intangible assets	9.	2 871 976	3 856 176	984 200
Impairments	15.	-	(438 925)	(438 925)
Provisions	22.	-	15 500	(15 500)
Development reserve 2021	19.	(3 150 000)	-	3 150 000
Deductible temporary difference			(454 425)	
Taxable temporary difference			4 134 200	
Deferred tax liability (9%)			331 180	

The following differences were identified in 2022:

Deferred tax liability (HUF thousand) 12/31/2022	comm.	Tax value	Accounting value	Difference
Fixed and intangible assets	9.	2 835 145	4 330 168	1 495 023
Impairments	15.	-	578 278	(578 278)
Provisions	22.	-	15 500	(15 500)
ESOP Program 2022-2025 long-term liabilities	24.	-	373 192	(373 192)
ESOP program 2022-2024 long-term liabilities	24.	-	273 575	(273 575)
Leave not taken	29.	-	56 660	(56 660)
Result of share purchase	19.	-	286	(286)
Recognition of employee share award	29.	-	9 686	(9 686)
Development reserve	19.	(16 117 856)	-	16 117 856
Deductible temporary difference			(1 307 177)	
Taxable temporary difference			17 612 879	
Deferred tax liability (9%)			1 467 513	

The correlation of the recognized tax expense and the theoretical tax is described in Note 8.

The Issuer presents the disclosures required under IAS 12 in Section 8 – Taxes of its Separate Financial Statement. The development reserves are recognized directly relating to equity. The Issuer has no other comprehensive income items, no related tax is applicable. The Issuer identified no temporary differences relating to its investments in subsidiaries, therefore no related disclosures are made in the report.

Defermed to	2022	2021
Deferred tax	HUF thousand	<b>HUF</b> thousand
Deferred tax opening	283 341	47 838
Generated in capital	-	-
Returning in capital	-	-
Generated in profit and loss	852 992	235 503
Deferred tax closing	1 136 333	283 341

#### 13. Lease receivables

The shares held by The Company in its Tisza-WTP Kft. and BC-Therm Kft. subsidiaries are recognized as lease receivables and liabilities as per the IFRS16 (formerly IFRIC4) rules.

#### Tisza WTP Kft.

The Tisza WTP Kft. lease receivable has zero value since December 31, 2019. The Company did not identify any unguaranteed residual values regarding the contract. There are no contingent fees in the relevant contracts. Pursuant to the agreement dated on November 08, 2016, MOL Petrolkémia Zrt. has a purchase option on the business quota of Tisza WTP Kft. Due to the special conditions, the lease deal cannot be cancelled, only terminated by calling the buy option.

The O&M services provided to the subsidiary have an impact on the profit or loss of the Company. The Company is in possession of some publicly available information that the business combination of Tisza WTP Kft. using the service is consolidated by MOL Nyrt.

#### 14. Inventories

Inventories include parts of the gas engine, wind turbine and solar power plant equipment purchased for the performance of O&M contracts in the amount of HUF 721,215 thousand, and materials and services not transferred related to the gas engine project development in the amount of HUF 777,785 thousand.

Stocks (HUF thousand)	12.31.2022	12.31.2021
Parts O&M	721 215	555 181
Project development inventories	777 785	517 170
	1 499 000	1 072 351

The Company recognized impairment among inventories, regarding the implementation designs and preparatory works. Impairment was recognized in 2020 regarding the biomass power plants in Tiszaújváros and Kazincbarcika due to the uncertainties of project implementation. No impairment regarding inventories was reversed in the current year and in the preceding year.

Depreciation of stocks (HUF thousand)	12.31.2022	12.31.2021
Opening	(20 761)	(20 761)
Impairment reversed	-	-
Impairment recognized	-	-
Closing	(20 761)	(20 761)

# 15. Trade receivables

Relevant information on trade receivables and impairment losses of trade receivables:

Trade receivables (HUF thousand)	12.31.2022	12.31.2021
Gross value of trade receivables	11 123 191	7 028 965
Recognized impairment	(344 241)	(231 627)
	10 778 950	6 797 338

- The impairment of receivables and write-offs are accounted for in other expenses.
- Buyers are qualified on a case by case basis.
- The Company possesses guarantees as required in its contracts regarding project development works. No guarantees had to be enforced vis-á-vis customers during the presentation periods.
- The maximum credit risk is equal to the carrying amount of trade receivables.
- Recognized impairment: The items relating to the ECL impairment applied to financial assets are presented in detail in Sections 17 and 35.

## Statement of changes in impairment:

Impairment of trade receivables (HUF thousand)	12.31.2022	12.31.2021
Opening balance	231 627	142 458
Impairment reversed	-	(27 418)
Impairment recognized	112 614	116 587
Closing balance	344 241	231 627

## The aging list of trade receivables:

Trade receivables ageing (HUF thousand) December 31, 2022	Not past due	1 to 30 days	31 to 60 days	61 to 90 days	91 to 180 days	181-365 days	over 365 days	Total
eivable at initial recognition cost	990 413	858 861	23 767	14 545	7 830 068	1 404 584	953	11 123 191
of which third party	575 252	18 610	23 767	14 545	7 830 068	-	953	8 463 195
of which related parties	415 161	840 250	-	-	-	1 404 584	-	2 659 996
trade receivables	(44 568)	(31 823)	(14 136)	(14 545)	(213 204)	(25 012)	(953)	(344 241)
Individual impaired trade receivables	(34 386)	(17 677)	-	(14 545)	(83 054)	-	-	(149 662)
Impairment recognized based on the ECL mo-	(10 182)	(14 146)	(14 136)	=	(130 150)	(25 012)	(953)	(194 579)
of which third party	(3 207)	(30)	(14 136)	-	-	(1 415)	(953)	(19 741)
of which related parties	(6 975)	(14 116)	-	-	(130 150)	(23 597)	•	(174 838)
Total trade receivables	945 845	827 038	9 631	-	7 616 864	1 379 572	-	10 778 950

Items involving related parties are presented in Section 33.

The Company's five largest customers in terms of turnover:

2022 Largest customer	2022 Total sales revenue percentage ratio	2021 Largest customer	2021 Total sales revenue percentage ratio
Sinergy Energiakereskedő Zrt.	41,41%	Sinergy Energiakereskedő Zrt.	52,25%
Alteo-Therm Kft.	20,96%	Alteo-Therm Kft.	15,90%
Alteo Energiakereskedő Zrt.	9,45%	TVK Erőmű Kft.	9,12%
TVK Erőmű Kft.	6,67%	Alteo Energiakereskedő Zrt.	7,07%
BC-Erőmű Kft.	4,04%	Tisza-WTP Kft.	4,64%

## 16. Other receivables and income tax receivables

Other receivables and income tax receivables (HUF thousand)	12.31.2022	12.31.2021
Accrued revenues	7 940 984	2 075 021
of which related parties	7 818 542	2 075 021
of which third party	122 442	-
Advances given	157 706	51 935
Receivables from affiliated companies	734 299	347 033
Receivables due from the customer	650 384	68 291
Other cash	26 760	36 572
Accrued expenses	142 149	58 527
of which related parties	13 218	-
of which third party	128 931	58 527
Other receivables	173 178	12 262
	9 825 460	2 649 641

<u>Accrued revenues</u>: they relate to the operation contracts of the Company. Items involving related parties are presented in Note 33.

Advances given: Advances paid in the course of the usual course of business.

Receivables from affiliated companies: Items involving related parties are presented in Note 33.

<u>Receivables due from the customer:</u> The receivables recognized in relation to contracts for construction and installation services are presented in detail in Section 40.

Other cash: Cash on a separate security bank account

<u>Accrued expenses:</u> Expenses regarding which the documentation was entered into the books in 2022, but the period of performance extends to 2023.

#### Other receivables:

- Housing loans and advances on salaries to employees HUF 23,044 thousand.
- Remaining contingent purchase price of FE-Group Zrt. HUF 52,500 thousand
- Deposits made on tenders HUF 50,718 thousand
- Overpayments on tax current account HUF 40,357 thousand
- Overpayments to suppliers HUF 2,863 thousand
- Other receivables not classified elsewhere: HUF 3,696,000

## 17. Application of the expected loss model (ECL – Expected Credit Loss) to financial assets

#### Application of the expected loss model (ECL)

The management of the Company has performed the risk analysis of its financial assets. Risks of financial assets are presented in Section 34. Financial assets are classified into the following categories:

Category	Definition	Application of ECL
Performing	The partner is trustworthy and non-payments did not occur	Recognition of 12-month
	in the past. All related items are considered performing.	expected credit loss
Delinquent	Significant delay by an external partner but no direct	Recognition of full lifetime
	evidence of risk of non-payment	expected credit loss
Non-performing	Item past due for 365+ days in the case of an external	Recognition of full lifetime
	partner, direct evidence for risk of non-payment	expected credit loss

The Company reviewed its previous year's practice on related party receivables and, in the current year, recognizes impairment on related party receivables and performing outstanding external party receivables in accordance with the logic of the above table.

Impairment recognized for the financial assets of the Company by classification category (and not by the statement of financial position) are presented in the ECL amount column:

Application of the expected loss model to financial assets	External credit rating	Internal credit rating	ECL%	Gross value (HUF thousand)	ECL amount (HUF thousand)	Net amount (HUF thousand)
Customers - with large corporate background	N/A	Performing	3,38%	543 401	(329)	543 072
Customers - public sector	N/A	Performing	3,41%	20 614	(18 420)	2 194
Customer - other	N/A	Performing	1,68%	2 230	(973)	1 257
Trade receivable - Intercompany	N/A	Performing	1,68%	10 407 010	(174 838)	10 232 172
Customer - employees	N/A	Performing	1,68%	273	(18)	255
Long-term loan - Intercompany	N/A	Performing	1,68%	7 091 307	(6 779)	7 084 528
Deposits, security deposits given	N/A	Performing	1,68%	63 910	(1 404)	62 506
Advances given	N/A	Performing	1,68%	160 521	(1915)	158 606
Other receivables - Intercompany	N/A	Performing	1,68%	734 299	(12 336)	721 963
Long-term loan Third party	N/A	non-performing	100,00%	188 318	(188 318)	-
Customer - Energigas	N/A	non-performing	100,00%	149 663	(149 663)	-
Other receivables	N/A	non-performing	100,00%	25 200	(25 200)	-

In current year's valuation, the management of the Company uses the data available in public databases to determine ECL rates. In the opinion of the Company's management, the overall credit risk in the market of the partners and segments showed a 0 to 0.03% change in the recent period.

#### <u>Presentation of individual impairments:</u>

There was no reversed impairment for individual assets or cash-generating units recorded in the separate financial statement of the Issuer.

In the current year, individual impairment was recorded with regard to the interest on the loan to Energigas Kft. in the amount of HUF 13,886 thousand, and with regard to the outstanding trade receivables in the amount of HUF 48,788 thousand.

## 18. Cash and cash equivalents

Cash and cash equivalents (HUF thousand)	12/31/2022	12/31/2021
Bank accounts	9,948,117	2,921,324
of which: exchange gain/loss	(19,078)	(8,424)
Cash desk	-	-
	9,948,117	2,921,324

Cash only includes the balances of items which can be converted to cash and used three months from acquiring. Exchange gains/losses arise from the year-end revaluation of FX current accounts. The Company fixes free cash on its current account weekly, at an interest rate of the O/N interest rate published by the central bank -1%.

The detailed reasons for changes in cash are included in the statement of cash flows (page 9).

## 19. Elements of equity

By transforming its capital structure, the Company intends to retain its capacity to operate continuously in order to provide profit for its shareholders and maintain an optimal capital structure for the sake of reducing the cost of capital. In order to preserve or adjust capital structure, the Board of Directors proposes to the General Meeting the amount of dividends to be paid to shareholders, and acting within its authorization received from the General Meeting, it decides, in connection with the capital structure or at its discretion, on capital increase and issuing new shares, or submits a proposal to that effect to the General Meeting.

The Company complies with the statutory capital requirements applicable to it. In performing a review of that, the Group observes the requirements of Act V of 2013 on the Civil Code (of Hungary). The table below shows equity and its ratio relative to issued capital:

Equity to issued capital ratio	12.31.2022	12.31.2021
Issued capital	249 066	242 235
Equity	26 450 497	14 470 592
Equity to issued capital ratio	106,20	59,74

#### 19.1. Shares traded:

On April 20, 2022, the Board of Directors decided to increase the share capital of the Company by way of a private placement of 545,200 new ordinary shares (hereinafter the "New Shares"). The New Shares issued have been offered exclusively to the ALTEO Employee Share Ownership Program Organization (hereinafter the "ALTEO ESOP Organization") in order to secure the amount of ALTEO Nyrt. ordinary shares necessary to implement the Remuneration Policy of the ALTEO ESOP Organization for 2022-2024 and 2022-2025.

The Company reports its registered capital less the value of the redeemed own shares in the Issued capital line.

The movements in ordinary shares are listed in the following table:

Date	Event	Number of shares	Face value (HUF/share)	Issued capital change (HUF thousand)	Issued capital balance (HUF thousand)	Share premium change (HUF thousand)
1.1.2021	Opening balance	18 637 728	12,5		232 972	
2.1.2021	Transfer of employee share award	3 837	12,5	48		4 252
4.13.2021	ESOP Program I (2017-2019) exercise of option	577 644	12,5	7 221		267 160
4.13.2021	Own share purchase due to ESOP Program II (2020-2022)	(249 422)	12,5	(3 118)		
12.22.2021	ESOP Program II (2020-2022) transfer of own shares to ESOP	409 000	12,5	5 112		476 526
12.31.2021	Closing balance	19 378 787	12,5		242 235	747 938
2.4.2022	Transfer of employee share award	1 267	12,5	16		2 645
4.20.2022	Private placement	545 200	12,5	6 815		1 129 927
12.31.2022	Closing balance	19 925 254	12,5		249 066	1 880 510

The development of capital elements is illustrated in the Equity table.

#### 19.2. Share Premium – reserves

Share Premium – reserves contain the reserves generated because of the ESOPs and employee share award programs, the reserve required due to the IFRS transition, the reserves generated in the course of share subscription throughout the life of the Company and receivables from the ESOP, as well as reserves related to share movements.

serves (HUF thousand)	12.31.2022	12.31.2021
Opening	5 237 704	4 717 549
Employee share award reserves	2 645	4 252
ESOP I (2017-2019) program exercise of option	-	62 819
ESOP I (2017-2019) program completion	-	267 159
ESOP II (2020-2022) program cash and cash equivalen	-	(100 000)
ESOP II (2020-2022) program own shares transferred	-	(5 112)
Own share purchase reserves	-	(290 601)
Non-controlled ESOP participation	-	575 020
Receivable form ESOP organization	2 063	6 618
Capital increase reserves	1 129 927	-
Dividend paid to ESOP	63 145	-
	6 435 484	5 237 704

#### **Changes:**

On February 4, 2022, 1,267 shares were distributed under the employee reward scheme, where the excess over and above the issued capital was transferred to the capital reserve in the value of HUF 2,645 thousand.

On April 20, 2022, 545,200 shares were granted to the ESOP organization in the framework of a private placement, at the price of HUF 2,085 per share. The nominal value of the shares is HUF 12.5 per share, the amount in excess of this is disclosed in capital reserves.

#### **Employee reward program:**

Employee rewards	Year 2022	Year 2021
Dec		
PCS.		
Opening liabilities in the statement of financial position	1 267	3 837
Transferred	(1 267)	(3 837)
Awarded as benefit	1 911	1 267
Closing	1 911	1 267
Value (HUF thousand)		
Opening liabilities in the statement of financial position	2 550	4 300
Transferred	(2 645)	(4 300)
Awarded as benefit	5 795	2 550
Closing	5 700	2 550

In the current year, the Company gave shares in the value of HUF 2,645,000 to the employees who were entitled to these on the basis of the Company's recognition plan. In connection with the shares granted, the transfer of the shares started on February 4, 2022.

The amount of reserves shown in the statements and other reserves is not identical with the amount of reserves that can be distributed to shareholders as dividends. Pursuant to the Hungarian Accounting Act, the level of dividends is determined based on the equity correlation, which is explained in Note 21.

Transactions with owners resulting from the employee share ownership program and share premiums as well as reserve generation required by the transition to IFRS accounting are presented among reserves.

## 19.3. Retained earnings

Retained earnings (HUF thousand)	12.31.2022	12.31.2021
Opening	9 197 528	3 390 685
Comprehensive income	14 026 987	6 262 118
ESOP operating expenses	(2 874)	-
Rounding	(4)	-
2021 dividend payment	(1 996 146)	(455 275)
Closing	21 225 491	9 197 528

The General Meeting approved dividends for 19,378,787 shares in circulation at HUF 103 per share, totaling at HUF 1,996,146 thousand from the profit after taxes of 2021, the dividends were disbursed on June 27, 2022.

The development reserve must be accounted for and presented separately from retained earnings.

Development reserve (HUF thousand)	12.31.2022	12.31.2021
Opening balance	3 150 000	-
Generation: 2021	-	3 150 000
Generation: 2022	13 660 786	-
Utilization: 2022	(692 930)	-
	16 117 856	3 150 000
Retained earnings development reserve before segregation	21 225 491	9 197 528
Retained earnings development reserve after segregation	5 107 635	6 047 528

The management approved a development reserve of HUF 13,660,786 thousand against profit or loss before taxes for 2022, proposed to be used between 2023 and 2026. The development reserve was taken into account as a limit on dividend payment, see Section 21 Equity correlation table required as part of Section 114/B of the Accounting Act, computation of dividend constraint Section 114/A of the Accounting Act.

## 19.4. Share-based payments reserve

Recognition of the ESOP in equity:

Name of program	Share-based benefits reserve (HUF thousand)	12.31.2022	12.31.2021
ESOP Program I (2017-2019)			
	ESOP program I Share option liability	=	62 819
	ESOP program I Share option exercise derecognition	-	(62 819)
total		-	-
ESOP Program II (2020-2022)			
	ESOP Program II obligation requirement 2020	106 871	106 871
	ESOP Program II obligation requirement 2021	261 275	261 275
	ESOP Program II obligation requirement 2022	184 073	-
	ESOP Program II share transfer	(475 021)	(475 021)
	ESOP program II transfer of cash and cash equivalents/share purchase	(400 000)	(100 000)
total		(322 802)	(206 875)
ESOP Program 2022-2024			
	ESOP Program II obligation requirement	-	-
	ESOP 2022-2024 program transfer of cash and cash equivalents	(541 412)	-
total		(541 412)	-
ESOP Program 2022-2025			
	ESOP 2022-2025 program transfer of cash and cash equivalents	(595 330)	-
total		(595 330)	-
	Closing balance	(1 459 544)	(206 875)

## ESOP Program II (2020-2022)

Name of program	Share-based payment reserve (HUF thousand)	date (year)	12.31.2022	12.31.2021	companies
ESOP Program II (2020-2022)					
	ESOP Program II obligation requirement 2020		106 871	106 871	-
	ESOP Program II obligation requirement 2021		261 275	261 275	-
	ESOP Program II obligation requirement 2022		184 073	-	-
	ESOP Program II share transfer		(475 021)	(475 021)	-
	of which shares transferred	2021	(481 638)	(481 638)	409 000
	ESOP program II transfer of cash and				
	cash equivalents/share purchase		(400 000)	(100 000)	-
	of which share purchase from cash	2021	(26 480)	(26 480)	20 000
	of which share purchase from cash	2021	(11 699)	(11 699)	<i>8 798</i>
	of which share purchase from cash	2021	(23 635)	(23 635)	16 999
	of which share purchase from cash	2021	(7 029)	(7 029)	4 988
	of which share purchase from cash	2021	(986)	(986)	700
	of which share purchase from cash	2021	(13 105)	(13 105)	9 300
	of which share purchase from cash	2021	(6 920)	(6 920)	5 000
	of which share purchase from cash	2021	(3 187)	(3 187)	2 328
	of which share purchase from cash	2021	(342)	(342)	250
	of which share purchase from cash	2022	(298 269)	-	135 577
	of which share purchase from cash	2022	(271)	-	123
	of which unspent funds		(8 077)	(6 617)	-
total			(322 802)	(206 875)	-

The above table comprises the following items:

- The part of the Company's grants calculated in accordance with IFRS2 regarding a specified period
- Cost of the assets granted by the Company for those receiving benefits in the program
- The Company has 123 excess shares over and above the number of shares defined in the program.
- The balance of cash transferred to the ESOP under the program but not used for share purchases amounts to HUF 8,077 thousand.

Chart of changes in share program	ESOP II/2020-2022		
	2022	2021	2020
PCS.			
Outstanding at the beginning of the period	408 627	118 623	=
Granted during the current period	-	-	-
Vested	204 313	322 264	118 623
Exercised during the current period	-	-	-
Expired during the current period	-	-	-
Forfeited during the current period	-	(32 260)	-
Outstanding at the end of the current period	612 940	408 627	118 623
of which:			
Available for exercise at the end of the current period	612 940	-	-
Value (HUF thousand)			
Outstanding at the beginning of the period	368 145	106 871	
Granted during the current period	-	-	-
Vested	184 073	261 274	106 871
Exercised during the current period	-	-	-
Expired during the current period	-	-	
Forfeited during the current period	-	-	_
Outstanding at the end of the current period	552 218	368 145	106 871
of which:			
Available for exercise at the end of the current period	552 218	-	-

Executive employees of the Company receive share-based benefits as of December 21, 2020 (the date of grant): the detailed rules of the Employee Share Ownership Program ("ESOP") are set forth in the Company's Remuneration Policy for 2020, published and effective on December 21, 2020.

https://alteo.hu/wp-content/uploads/2020/12/ALTEO 2020 evi MRP Jav Pol 20201221.pdf

https://www.bet.hu/site/newkib/hu/2020.12./Tajekoztatas az ALTEO MRP Szervezet 2020. evi Javadalmazasi Politikajarol 128504486

The ESOP applies to the 9 executive Employees specified in the 2020 Remuneration Policy. The Employee is eligible to acquire the Available Shares if their legal relationship making them eligible to participate in the Remuneration Policy for 2020 is in place with the Company on the day of publication of the Company's consolidated financial statement for 2022. The number of persons participating in the remuneration policy decreased to 8 due to termination of an employment relationship, thus the number of shares that can be distributed at maximum fell from 645,200 to 612,940.

The Available Shares may be handed over, provided the criteria set out below are met, after the closing of the 2022 fiscal year of the Company (following the adoption of the consolidated financial statement). The Available Shares are acquired by Employees without consideration. Employees receive the available shares in the form of dematerialized securities.

Employees may acquire the following ratios (specified as a %) of the full volume of Available Shares, provided that certain performance conditions also presented below are met in full:

- 1. ALTEO Share Price: in the period between January 1, 2022 and December 31, 2022, the volume-weighted average trading price on the BSE reaches HUF 1,178. (15% weight, partial performance is not possible)
- 2. Turnover: The aggregate turnover of ALTEO Shares as traded on the BSE in the period between January 1, 2022 and December 31, 2022 exceeds HUF 2,479 million and the volume-weighted average trading price in the same period is at least HUF 950. (15% weight, partial performance is not possible)
- 3. The audited profit after taxation filtered from ESOP effect per share reaches or exceeds HUF 54.7 in 2022. (25% weight, partial performance is possible)
- 4. The audited EBITDA filtered from ESOP effect per share reaches or exceeds HUF 320 in 2022. (45% weight, partial performance is possible)
- 5. Excluding criterion: the rating of the bonds of ALTEO Nyrt. at Scope or an alternative credit rating agency drops below B+. In the event of the occurrence of the excluding criterion, 0 (zero) Available Shares may be distributed, regardless of whether criteria 1-4 are fulfilled.

The vesting period of ESOP is January 1, 2020 – December 31, 2022, that is 3 years, with the emphasis on meeting 2022 target figures. Given that the above conditions may be met by December 31, 2022, the date of vesting is that date.

The ESOP Organization is entitled to withhold a ratio of Available Shares whose market value at the time of provision provides coverage for the fulfillment of tax and contribution payment obligations borne by the Employee.

Early exercise of the option is not possible. No option was exercised before the reporting date.

#### **Principles of presentation**

Considering that ESOP is a transaction related to services received from employees, the fair value of which cannot be measured reliably, their fair value was determined based on the fair value of the equity instrument provided.

Not applying the provisions of the Remuneration Policy for 2020, the beneficiary Employees irrevocably waived their right of choice retroactively to 12/21/2020 and according to such waiver they intend to acquire the shares that may be acquired in the form of securities. Consequently, the accounting treatment of ESOP is governed by the rules for share-based payment transactions where the terms of the arrangement are no longer affected by the choice and the method of settlement under which the *equity component of a* complex financial *instrument* needs to be accounted for. In view of this, the ESOP as a whole was accounted for as an equity instrument.

## Calculation principles for fair valuation

As of the reporting date, the fair value of ESOP is equal to the time-vested part of the fair value of a share multiplied by the number of shares expected to be acquired (i.e. the fair value of the total liability).

- The starting point of the current fair value of the shares is the market price, i.e. the closing price observed on the Budapest Stock Exchange and valid as at the grant date.
- The market price is reduced by the present value of the dividends expected to be paid during the vesting period (2021-2022) as the Employees will not be entitled to them prior to fulfillment of the criteria. The expected amount of the dividend payment is based on the dividend paid in the past.

The number of benefits expected to be vested has been determined on the basis of the best estimate available, using analyzes and simulations for the financial indicators underlying the performance conditions (see vesting criteria).

The Company recognizes expenses when they are provided by the employee during the vesting period, that is, between the beginning of the program (January 01, 2020) and the date of vesting (December 31, 2022). The value of the liability on the reporting date is the time-vested part of the total liability, i.e. three thirds.

#### ESOP Program I (2017-2019)

Share and cash movements to be executed in non-IFRS2 capital instruments that relate to the ESOPs, but have no options for their execution under the program, or represent obligations to be settled in cash in the Company's books, are disclosed among the reserves for share-based payment.

Name of program	Share-based benefits reserve (HUF thousand)	12.31.2022	12.31.2021
ESOP Program I (2017-2019)			
	ESOP program I Share option liability	-	62 819
	ESOP program I Share option exercise derecognition	-	(62 819)
total		-	-

#### ESOP 2022-2024 and ESOP 2022-2025 Program

Name of program	Share-based benefits reserve (HUF thousand)	12.31.2022	12.31.2021
ESOP Program 2024			
	ESOP Program II obligation requirement	-	-
	ESOP 2024 program transfer of cash and cash equivalents	(541 412)	-
	of which share subscription from cash received	(541 412)	-
total		(541 412)	-
ESOP Program 2025			
	ESOP 2022-2025 program transfer of cash and cash equivalents	(595 330)	-
	of which share subscription from cash received	(595 330)	-
total		(595 330)	-

The ESOP 2022-2024 and ESOP 2022-2025 programs are described in Section 24.

## 20. Cash flow hedge reserve

The accounting policy of the Company established hedge connection between certain transactions and certain derivatives. These hedges qualify as cash flow hedges. The Company recognizes profits and losses from the hedging item of the cash flow hedge as other comprehensive income, and gathers such profits and losses in this equity component. The balance in the cash flow hedge fund is reclassified by the Company in the net profit or loss at the closing of the transaction (or if the hedge connection is cancelled from any other reason). In 2022 such transaction was recognized in connection with the gas boiler in Sopron, resulting in the adjustment of the investment amount.

# 21. Equity correlation table required as part of Section 114/B of the Accounting Act, computation of dividend constraint Section 114/A of the Accounting Act

The correlation table presents the impact of transactions that modify equity compared to the format required by the annual report <u>according</u> to the Accounting Act applied earlier.

Equity correlation table (HUF thousand)	comment	12.31.2022	12.31.2021
Section 114/B(4)(a) Equity			
Supplementary payments received, recognized as liabilities under the IFRS (+)			
Equity under the IFRSs			
Section 114/B(4)(b) Issued capital under the IFRSs	19.1.	249 066	242 235
Face value of repurchased own shares	19.1.	77	93
Issued capital according to Hungarian Accounting Standards		249 143	242 328
Section 114/B(4)(d) Capital reserve	19.2.	6 435 484,00	5 237 704,00
Capital reserve total		6 435 484	5 237 704
Section 114/B(4)(e) Retained earnings	19.3.	21 225 491	9 197 528
Subject year profit or loss	19.3.	(14 026 987)	(6 262 118)
Face value of repurchased own shares (-)	19.1.	(77)	(93)
Share-based payments	19.4.	(1 459 544)	(206 875)
Transactions with owners	19.2.	-	-
Unused development reserve (-)	19.3.	(16 117 856)	(3 150 000)
Deferred tax relating to unused development reserve calculated as per IAS 12 (+)	19.3.	1 450 607	283 500
Total retained earnings (excluding current year profit/loss and deferred tax)		(8 928 366)	(138 058)
Section 114/B(4)(f) Valuation reserve		-	-
Valuation reserve total		-	-
Section 114/B(4)(g) Current year profit/loss	19.3.	14 026 987	6 262 118
Current year profit/loss (-)		14 026 987	6 262 118
Section 114/B(4)(h) Allocated reserve (without deferred tax effect)	19.3.	16 117 856	3 150 000
Total allocated reserve		16 117 856	3 150 000
Section 114/B(5)(a) Reconciliation of the amount of capital registered with			
the Court of Registration and the amount of issued capital under the IFRSs:			
Issued capital registered at the Court of Registration	19.1.	249 143	242 328
Issued capital according to the IFRSs	19.1.	249 066	242 235
Deviation (face value of repurchased own shares)	19.1.	77	93
Section 114/B(5)(b) Free retained earnings available for dividend payment:			
Retained earnings (including the profit/loss for the financial year closed by		5 098 621	6 124 060
the latest annual report)		3 030 021	0 12 . 000
Cumulative unrealized profit recognized due to the fair value increase of		<u>-</u>	<u>-</u>
investment properties as per IAS 40			
Div			
Free retained earnings available for dividend payment		5 098 621	6 124 060

The dividend per share available under the Accounting Act is presented in the consolidated annual report pursuant to Section 70(a) and (b) of IAS 33.

#### 22. Provisions – Non-current liabilities

Provisions – Long-term liabilities (HUF thousand)	12.31.2022	12.31.2021
Provisions opening	15 500	15 500
Generation of provisions against profit/loss	-	-
Release of provisions for the benefit of profit/loss	-	-
	15 500	15 500

The Company recognized provisions in respect of its O&M contractual obligations. The entire amount relates to the resin replacement of the mixed bed at Tisza WTP Kft., facilitating the production of distilled water at the TVK power plant. These contractual obligations still existed unchanged in the current year. In the opinion of the Company's management, the provisions are expected to be released **beyond one year.** Tisza WTP provides ion exchange water to the entire area of the TVK power plant, where Alteo Nyrt. has a long-term contract for operation.

#### 23. Debts on the issue of bonds

Debts on the issue of bonds (HUF thousand)	12.31.2022	12.31.2021
Opening principal and interest:	15 033 402	14 957 926
ALTEO Nyrt. "2022/I" bond	-	649 051
ALTEO Nyrt. "2022/II" bond	-	1 663 087
ALTEO Nyrt. NKP1 2029	8 787 318	8 805 893
Alteo Nyrt. NKP1 2031	3 906 556	3 915 371
Interest recognized in the current period	368 101	439 476
ALTEO Nyrt. "2022/I" bond	949	33 691
ALTEO Nyrt. "2022/II" bond	30 543	68 470
ALTEO Nyrt. NKP1 2029	252 324	252 844
Alteo Nyrt. NKP1 2031	84 285	84 472
Principal and interest payments in the current period	(2 707 630)	(364 000)
ALTEO Nyrt. "2022/I" bond	(650 000)	-
ALTEO Nyrt. "2022/II" bond	(1 693 630)	-
ALTEO Nyrt. NKP1 2029	(270 900)	(270 900)
Alteo Nyrt. NKP1 2031	(93 100)	(93 100)
Closing principal and interest	12 693 874	15 033 402
ALTEO Nyrt. "2022/I" bond	-	1 663 087
ALTEO Nyrt. "2022/II" bond	-	649 051
ALTEO Nyrt. NKP1 2029	25 167	43 743
Alteo Nyrt. NKP1 2031	10 432	19 247
Reclassification into short-term liabilities	35 599	2 375 128
Debts on the issue of bonds	12 658 274	12 658 274
Short-term bond payables	35 599	2 375 128

Terms of borrowings and repayment schedule:

Frequenc	y of repayments	Amou	nts paid	Currenc	у р	Nominal liabilities December 31, 2022	Maturity date
Interest paym	ent per annum	8 818	284 700	HUF	8	600 000 000	10.28.2029
Interest paym	ent per annum	3 912	499 250	HUF	3	800 000 000	10.8.2031
2023	2024	2025	2026	20	27	up to 2031	Total
270 900	270 900	270 900	270	900 2	270 900	9 412 700	10 767 200
93 100	93 100	93 100	93	100	93 100	4 265 500	4 731 000
	Interest paym Interest paym 2023 270 900	Interest payment per annum Interest payment per annum  2023 2024 270 900 270 900	Interest payment per annum       8 818         Interest payment per annum       3 912         2023       2024       2025         270 900       270 900       270 900	Interest payment per annum 8 818 284 700 Interest payment per annum 3 912 499 250  2023 2024 2025 2026 270 900 270 900 270 900 270 90	Interest payment per annum 8 818 284 700 HUF Interest payment per annum 3 912 499 250 HUF  2023 2024 2025 2026 20 270 900 270 900 270 900 270 900 2	Interest payment per annum 8 818 284 700 HUF 8 Interest payment per annum 3 912 499 250 HUF 3  2023 2024 2025 2026 2027  270 900 270 900 270 900 270 900 270 900	Frequency of repayments         Amounts paid         Currency         liabilities December 31, 2022           Interest payment per annum Interest payment per ann

On January 10, 2017 the Company issued dematerialized zero coupon bonds with a maturity of 5 years by private placement under the designation "ALTEO 2022/I". The total face value of the issue is HUF

650.000.00, the issue value is 76.6963% of the face value. The Company repaid the bond debt on January 10, 2022.

On June 7, 2019 the Company issued dematerialized zero coupon bonds with a maturity of 3 years by private placement under the designation "ALTEO 2022/II". The total face value of the issue is HUF 1,693,630,000, the issue value is 88.9158% of the face value. The bonds were admitted to listing on the regulated market on November 22, 2019. The Company repaid the bond debt on June 7, 2022.

On October 24, 2019, the Company issued bonds designated as "ALTEO NKP/2029" with a total face value of HUF 8.6 billion. The average issue value of the bonds was 102.5382% of the face value. The bonds have a fixed rate of 3.15% and the maturity is 10 years. The bonds were admitted to listing on the regulated market on January 24, 2020.

On October 8, 2020, the parent company of the Company issued bonds designated as "ALTEO NKP 1/2031" with a total face value of HUF 3.8 billion. The average issue value of the bonds was 102.9605% of the face value. The bonds have a fixed rate coupon of 2.45% and the maturity is 11 years.

## 24. Other long-term liabilities, long-term loans and borrowings

Other long-term liabilities (HUF thousand)	12.31.2022	12.31.2021
ESOP 2022-2024 program liabilities	373 192	-
ESOP 2022-2025 program liabilities	273 575	-
Conditional purchase price liabilities	267 448	294 408
	914 215	294 408

## ESOP 2022-2024 and 2022-2025:

Under the programs time proportionate expenses were recognized among liabilities. The liability shown in the statement of financial position at the end of the period does not contain any amounts regarding cash with vested rights. The ESOP includes no share options, therefore disclosures applicable specifically to options are not relevant for such ESOPs. There were no expenditures arising from share-based payment transactions where the goods and services received would have failed to satisfy the conditions of recognition as an asset.

	ESOP 2022-2024 Program	ESOP 2022-2025 Program
	2022	2022
Outstanding at the beginning of the period	-	-
Granted during the current period	-	-
Vested	120 475	88 317
Exercised during the current period	-	-
Expired during the current period	-	-
Forfeited during the current period	-	-
Outstanding at the end of the current period	120 475	88 317
of which:		
Available for exercise at the end of the o		-
Outstanding at the beginning of the period	-	-
Granted during the current period	-	-
Vested	373 192	273 575
Exercised during the current period	-	-
Expired during the current period	-	-
Forfeited during the current period	-	-
Outstanding at the end of the current period	373 192	273 575
of which:		
Available for exercise at the end of the o	ci -	-

#### **Description of the share-based payment program of the Company**

 Certain employees of the Company receive share-based benefits starting from April 20, 2022 (granting date). The detailed rules of the Employee Share Ownership Programs are set forth in the Company's Remuneration Policy for 2022-2024 and 2022-2025, published and effective from April 20, 2022.

https://investors.alteo.hu/wp-content/uploads/2022/04/ALTEO\_MRP-2024-Javadalmazasi-Politika.pdf https://www.bet.hu/newkibdata/128709817/ALTEO\_MRP%202024%20Javadalmaz%C3%A1si%20Politika.pdf

https://investors.alteo.hu/wp-content/uploads/2022/04/ALTEO\_MRP-2025-Javadalmazasi-Politika.pdf https://www.bet.hu/newkibdata/128709817/ALTEO\_MRP%202025%20Javadalmaz%C3%A1si%20Politika.pdf

- The ESOP applies to the employees specified in the Remuneration Policy. Pursuant to the 2022 to 2024 Remuneration Policy, employees are eligible to the benefit if their legal relationship making them eligible to participate in the Remuneration Policies is in effect with the Company on the day of publication of the Company's consolidated financial statement for 2023. In the case of the 2022 to 2025 Remuneration Policy, the aforesaid condition must be satisfied on the day of publication of the Company's consolidated financial statement for 2024.
- In the case of both ESOPs, the subject of the benefit is cash, the amount of which depends of the price of the Company's shares. The vested cash may be distributed, provided that the

- performance condition set out below is met, after the closing of the 2023 and 2024 fiscal years of the Company, respectively (following the adoption of the consolidated financial statement).
- Employees are entitled to the maximum available benefit if the performance condition set out below is satisfied.
- Pursuant to the 2022 to 2024 Remuneration Policy, the performance condition is met if the value of the equity, excluding other comprehensive income (OCI), as at December 31, 2023 as determined based on the audited consolidated annual report adopted by the Company's General Meeting, adjusted for changes resulting from dividend payments and other equity transactions, exceeds the value of the equity, excluding other comprehensive income (OCI), as determined in the audited consolidated annual report for the financial year ending on December 31, 2021 as the comparative period.
- Pursuant to the 2022 to 2025 Remuneration Policy, the performance condition is met if the
  value of the equity, excluding other comprehensive income (OCI), as at December 31, 2024 as
  determined based on the audited consolidated annual report adopted by the Company's
  General Meeting, adjusted for changes resulting from dividend payments and other equity
  transactions, exceeds the value of the equity, excluding other comprehensive income (OCI),
  as determined in the audited consolidated annual report for the financial year ending on
  December 31, 2022 as the comparative period.
- The Remuneration Policies allow the Company to reduce the benefit given to Employees based on performance assessment.
- Pursuant to the decision of the Management, the vesting period is the period between January 01, 2022 and December 31, 2023 (2022-2024 ESOP), and January 01, 2022 and December 31, 2024 (2022-2025 ESOP). The emphasis is on meeting the 2023 and 2024 target figures. Given that the above conditions may be met by December 31, 2023 and December 31, 2024, respectively, the dates of vesting are those dates.
- Early exercise of the option is not possible.

#### Accounting policies of the evaluation of the ESOP

- Pursuant to the Remuneration Policies, Employees may receive cash under the ESOP programs; consequently the valuation of the ESOP is governed by the valuation rules of cashsettled share-based payment transactions, that is, expenditures and liabilities are recognized during the vesting period, and liabilities are revalued at each reporting date.
- The amount of goods and services received during the vesting period and to be recognized by the entity is determined based on the best estimate available regarding the awards expected to become vested.

#### Calculation principles for the fair valuation of ESOPs

• As of the reporting date, the fair value of the ESOP programs is equal to the time-vested part of the fair value of a share multiplied by the number of shares expected to be acquired (i.e. the fair value of the total liability).

- On the reporting date, the fair value of the shares is HUF 3,098 per share.
- The starting point of the current fair value of the shares is the market price, i.e. the closing price observed on the Budapest Stock Exchange and valid as at the date of the relevant valuation.
- Pursuant to the Remuneration Policies, shares are converted into cash privately, at the unweighted average price of the 30 trading days preceding the conversion of the share.
- The ESOP Organization is not entitled to the 2021 dividend for the new share, therefore the dividends paid during 2022 must be deducted from the share prices used for the calculation of the 30-day unweighted average price. Dividends amounted to HUF 103 per share, which were paid on June 28, 2022.
- The ESOP Organization is entitled to dividends to be paid in years after 2022. The value of the 2023 and 2024 dividends are included in the share price before the payment of dividends.
   The beneficiary of dividends is the ESOP Organization, and Employees may receive the dividends through the ESOP Organization after the expiry of the ESOP programs.
- The number of benefits expected to be vested has been determined on the basis of the best estimate available, using statistical analyzes based on historical data for equity net of the changes caused by relevant other comprehensive income, dividends and other equity transactions.
- The Company recognizes expenses when they are provided by the employee during the vesting period, that is, between the beginning of the program (January 01, 2022) and the date of vesting (December 31, 2023 or December 31, 2024). The value of the liability on the reporting date is the time-vested part of the total liability.

## **Conditional purchase price liabilities:**

HUF 267,448 thousand is recorded as conditional purchase price under other long-term liabilities in relation to the Zugló-Therm Kft. share. In the current year, in addition to the impact of the amortization, an adjustment was also recognized in relation to the purchase price because the condition related to the payment of the obligation was met. The above stated items are measured by the Company at amortized cost. The liability's carrying value as of the reporting date was HUF 267,488 thousand. The fair value of the items above does not materially differ from their amortized cost.

#### 25. Lease liabilities

The Company's leases mature as follows:

Financial lease liabilities (HUF thousand)	12.31.2022	12.31.2021
Long-term liabilities relating to rights of use (over 5 years)	807 715	786 333
Long-term liabilities relating to rights of use (1-5 years)	60 027	67 983
	867 742	854 316
Instalments due within a year	196 077	168 970
	1 063 819	1 023 286

None of the lease arrangements include contingent lease payments. The ownership of leased cars is not transferred to the Company upon maturity of the lease and there is no related call option in place either. None of the lease contracts contain an automatic extension option.

If the mileage is exceeded, settlement takes place at the end of the lease term. The variable fee component is calculated based on the number of excess kilometers. The variable fee components are not recognized either as part of the right-of-use asset or the lease liability.

In addition to the operating leases of vehicles, the Company presents its offices leased in Budapest and its warehouse leased in Polgár as lease liabilities.

The Company uses the benefits as per IFRS16 in force in the current year and recognizes the following items as lease payments: the lease payments on central offices up to the date of the change of the registered office, the car leases maturing within one year and the lease of certain IT equipment of small value. The lease of these assets is recognized directly in the statement of financial position of the period in question among the material expenses. These items are presented in detail in Section 2.

Movements in rights of use in the current year are included in Note 9.

Financial lease (HUF thousand)	12.31.2022	12.31.2021
Right-of-use asset	1 031 186	1 006 221
Right-of-use liability total	1 063 819	1 023 286
Recognized amortization	182 063	112 066
Recognized interest expense	44 960	26 706

At the end of the current year, the Company shows HUF 1,031,186 thousand of right-of-use assets, with related discounted liabilities of HUF 1,063,819 thousand.

Due to the volatile interest environment, the Company applies quarterly, rather than annual, discount rates to its newly incorporated assets.

#### Description of lease terms:

Leasing partner	type	Exposure 12/31/2022 (HUF thousand)	Exposure 12/31/2021 (HUF thousand)	Currency	Interest	Maturity date
Lease Plan	vehicles	256 104	248 251	HUF	BUBOR + 2.9%	individual
HSP 612 Kft.	Office space rent	705 753	775 035	HUF	3,73%	2031.06.30
Pallér Csarnok Kft.	assembly hall rental	101 962	-	HUF	3,73%	2029.02.28
		1 063 819	1 023 286			

## 26. Deferred income

The deferred income balance sheet line contains the part of the grant received towards the RDI project not yet recognized through profit or loss. The R&D III project has not been implemented to this date. The advance payment on the project in the implementation phase is shown in the value of HUF 224,626 thousand.

The grant for the R&D storage facilities at Kazincbarcika has not yet been disbursed.

Deferred income (HUF thousand)	12.31.2022	12.31.2021
"KFI" grant	294 733	345 987
"KFIII" grant	224 626	224 626
	519 359	570 613

The main requirements of funding are the following:

	'KFI' Zugló battery storage
Purpose of the grant	Systemic integration and innovative application model of an electricity storage architecture
Conditions of the grant	The grant is tied to the performance and presentation of technical R&D work. In addition, a number of indicators need to be met also during the maintenance period:  - the creation of 1 newly developed product, technology, service or prototype  - the preparation of one know-how  - Business exploitability: the revenues from the outcome of the RDI project reach 30% (HUF 300 million) of the grant amount in two consecutive years combined during the maintenance period  - Export revenues: the average of export revenues in two consecutive years during the maintenance period is HUF 109 million  - one appearance at a domestic and international forum each (RENEXPO and the international energy trade fair, ENERGOexpo, were indicated in the grant application, however, this may be modified)  - 2 publications
Grant period	5 years from July 2019

	'KFII' Kazincbarcika energy storage unit
Purpose of	Integration into the electricity system of facilities with battery cells of various parameters
the grant	
Conditions of	The grant is tied to the performance and presentation of technical R&D work. In addition,
the grant	a number of indicators need to be met also during the maintenance period:
	- The creation of 1 newly developed product or technology
	- In the two financial years following implementation the amount of R&D expenditures
	amounts to 30% of grants as evidenced in the corporate tax returns
	- Business exploitability, with the index numbers regularly achieved during the retention
	period.
Grant period	until 12/31/2027

	'KFIII' Sopron electric boiler + Artemisz
Purpose of	Development of real-time autonomous energy information and production management
the grant	system
Conditions of	The grant is tied to the performance and presentation of technical R&D work. In addition,
the grant	a number of indicators need to be met also during the maintenance period:
	- 1 newly developed product
	- Involvement of 3 enterprises in development
	- Business exploitability, with the index numbers regularly achieved during the retention
	period.
	- 4 publications, 1 presenting private-public cooperation
	- 3 domestic publications of the project results
Grant period	until 12/31/2027

## 27. Financial liabilities – conditions

The working capital loan facility made available to ALTEO Nyrt. by Erste Bank Hungary Zrt. amounts to HUF 5,000,000 thousand, and remains available until April 15, 2023, i.e., the end of the heating season. A mortgage on receivables and a surety and mortgage on bank accounts serve as security for the working capital loan facility. The loan facility was unused as of the reporting date.

Wallis Asset Management Zrt. provided a shareholder loan of HUF 6,000,000 thousand with an interest of one-month BUBOR +1.9%, maturing on April 30, 2023. As gas prices decrease at the end of the 2023

heating season, the working capital requirement will decline and, following the change of ownership approved by the Central Bank of Hungary on February 06, 2023, the amount will be repaid.

In the case of the Company's loan not hedged by interest rate hedging transactions, a 5% change in BUBOR results in the following changes in interest expenses per day:

Interest rate risk	HUF thousand	BUBOR change +/-
Short-term parent company loan not hedged by interest rate hedging transactions	6 000 000	822

The HUF 1,735,000 thousand loan granted by Alteo Zrt. will be offset in Q1 2023 against the Company's HUF 2,210,405 thousand trade receivables following the bank's approval. The interest rate on the loan is a fixed 14.75% maturity of the loan July 31, 2023.

The terms and conditions of bonds are explained in Section 23.

The related interest terms were presented in previous notes for all instruments.

## 28. Trade payables

This line in the statement of financial position contains liabilities arising from the purchase of goods and services in the amount of HUF 584,301 thousand. Trade payables are unsecured, which means that the Company does not provide guarantees, with the exception of those routinely provided in the normal course of business.

Trade payables (HUF thousand)	12.31.2022	12.31.2021
Invoices not past due	521 134	548 057
Invoices past due for 1-30 days	20 050	96 335
Invoices past due for 31-90 days	26 088	2 912
Invoices past due for 91-180 days	10 416	3 244
Invoices past due for 181-365 days	5 799	-
Past due for over one year	814	1 979
	584 301	652 527

The Company's five largest suppliers:

2022	2021
Wärtsilä Hungary Kft.	Wärtsilä Hungary Kft.
KAZÁNTRADE Szolgáltató és Kereskedelmi Kft.	Vestas Hungary Kft.
PowerUp GmbH	HSP612 Kft.
Vestas Hungary Kft.	Siemens Energy Kft.
Motortechnika Kereskedelmi és Szolgáltató Kft.	Invitech ICT Services Kft.

## 29. Short-term loans and borrowings, other short-term liabilities and accruals

Short-term loans and borrowings (HUF thousand)	12.31.2022	12.31.2021
Loan granted by Wallis Management Zrt.	6 000 000	-
Loan granted by Alteo Energiakereskedő Zrt.	1 735 000	-
	7 735 000	_

See Note 27 for presentations relating to short-term loans.

The composition of the "other short-term liabilities and accruals" balance sheet line is as follows:

Other short-term liabilities and accruals (HUF thousand)	12.31.2022	12.31.2021
Cost accruals	1 100 544	706 512
Amounts payable to customers	982 732	1 157 343
Edelyn Solar remaining purchase price	483 494	-
Other tax liabilities	395 881	249 128
Income settlement	198 882	150 821
Income accruals	78 603	10 864
FE-Group Zrt. purchase price	52 570	-
Zugló contingent purchase price instalment	50 000	-
Other short-term liabilities	34 661	23 846
	3 377 367	2 298 514

<u>Cost accruals:</u> Periodically settled transactions and uninvoiced services related to the usual economic activities of the Company.

Amounts due to customers: for a detailed explanation, see Note 40

<u>Edelyn Solar purchase price</u>: Remaining part of the purchase price payable for the 100% business quota of Edelyn Solar Kft.

Other tax liabilities: They include the aggregated amounts of VAT, other local taxes, and other payroll taxes and contributions.

<u>Income settlement:</u> The payrolled salaries of employees for December 2022

<u>Income accruals</u> Periodically settled transactions and services invoiced in advance related to the usual economic activities of the Company.

<u>FE-Group Zrt. purchase price:</u> Contingent purchase price remaining from the purchase price of FE Group Zrt.

<u>Zugló contingent purchase price</u> Contingent purchase price remaining from the purchase price of Zugló-Therm Kft. (absorbed by Alteo-Therm Kft. on January 01, 2020)

Other short-term liabilities: Other uncategorized liabilities (child support, union fees, voluntary pension fund contributions, etc.)

## 30. Advances received

	Advances received (HUF thousand)	12.31.2022	12.31.2021
Advances received		60 853	8 989
		60 853	8 989

#### 31. Income tax liabilities

Income tax liabilities (HUF thousand)	2022.12.31	2021.12.31
Corporate tax liability	-	17 501
Innovation contribution liability	44 728	16 240
Local business tax liability	208 379	100 257
	253 107	133 998

## 32. Operating segments

No geographic segments were determined as the Company has no substantial foreign operations and its domestic business also cannot be clearly classified into regional units.

Decisions of strategic importance with respect to the operation of the Company are made by the members of the Board of Directors; thus the Company discloses classification by the following segments:

- operation,
- power plant construction,
- administrative services and management

The breakdown of the statement of profit or loss by segments:

2022	Construction – Project development	Operation	Admin. and management	Total
Sales revenues	891 460	7 154 842	16 766 258	24 812 560
Material expenses	(453 386)	(3 877 854)	(1 125 658)	(5 456 898)
Personnel expenses	(578 120)	(2 081 878)	(3 097 623)	(5 757 621)
Depreciation, amortization	(24 854)	(362 066)	(317 716)	(704 636)
Capitalized own production	94 811	11 422	139 140	245 373
Other revenues, expenses	(34 287)	(98 836)	(105 186)	(238 310)
Operating profit or loss	(104 376)	745 630	12 259 214	12 900 468

2021	Construction – Project development	Operation	Admin. and management	Total
Sales revenues	350 530	5 831 228	7 580 563	13 762 321
Material expenses	(158 956)	(2 978 036)	(916 843)	(4 053 835)
Personnel expenses	(364 566)	(1 718 805)	(2 106 341)	(4 189 712)
Depreciation, amortization	(22 251)	(246 560)	(192 019)	(460 830)
Capitalized own production	96 871	28 243	82 583	207 697
Other revenues, expenses	2 018	81 567	(169 154)	(85 569)
Operating profit or loss	(96 354)	997 637	4 278 789	5 180 072

There are no transactions between segments.

## 33. Related party disclosures

According to the judgement of the management of the Company, transactions with related parties are transactions concluded under market terms, with market based pricing.

The Company does not enter into supply contracts where the customer has the right to subsequently return the goods delivered or to withdraw from the services provided.

The entity's key management personnel qualify as related parties. The Company's management identified the following related parties for the period covered by the financial statements and in the comparative period.

For the presentation of the **Board of Directors and the Supervisory** Board, see the Business Report.

#### **Executive Board**

The Executive Board (EB) is part of the internal control structure of the Company. The members of this board make operative, financial and other decisions that are not in the jurisdiction of the Board of Directors. As a consequence, members of this board also qualify as related parties. The aforementioned members of the EB were employed by the Company during the period referred to above.

Members in 2022: Attila Chikán Jr., Domonkos Kovács, Zoltán Bodnár, Péter Luczay, Viktor Varga, Anita Simon

## Remuneration paid to related parties (executive officers):

2022	Wages, commissions, benefits	Reimbursement of costs	IFRS2 benefits
Board of Directors	96 909	10 608	129 098
Supervisory Board	25 442	1 694	2 731
Executive Board non-BoD members	184 374	20 579	178 812
Total	306 725	32 881	310 641

The Group has employee loan receivables from its executive officers in the amount of HUF 22,144 thousand.

The Company has no doubtful receivables due from related parties; the detailed presentation of the ECL model applied to related party receivables is included in Section 17.

In the current year, the Company disclosed the following outstanding balances due from affiliated

12.31.2022	Loans given	Accrued income	Accrued interest income	Trade receivables	other receivables	Trade payables	Loan received	Deferred expenses	Accrued interest expenses	Advances received from customers
ALTE-GO Kft.	146 452	-	9 228	-	-	(104)	-	-	-	-
ALTEO Energiakereskedő Zrt.	-	1 430 617	-	2 210 406	-	-	(1 735 000)	-	(56 090)	-
ALTEO-DEPÓNIA Kft.	-	34 982	-	1 212	-	-	-	-	-	-
ALTEO-Therm Kft.	-	141 584	-	900 307	-	-	-	-		-
Domaszék Kft.	22 292	-	1 785	484	4 299	-	-	-	-	-
Eco-First Hulladék Kereskedelmi	-	-	-	-	-	-	-	-		-
FE Group Zrt.	300 400	13 972	9 522	17 868	-	-	-	-	-	-
Edelyn Solar Kft.	103 013	-	4 421	-	-	-	-	-	-	-
Energias Kft.	-	25 052	-	149 663	-	-	-	-	-	-
Euro-Green Energy Kft. * absorber	3 274 386	(78 603)	25 862	121 886	-	-	-	-	-	-
Foxpost Zrt.	-	-	-	-	-	-	-	-	-	-
Hotel Schweizerhof Kft.	-	-	-	-	-	-	-	-	-	-
HSP612 Kft.	-	-	-	-	-	-	-	(13 218)	-	-
Monsolar Kft.	431 287	-	32 769	1 221	-	-	-	-	-	-
Pannon Szélerőmű Kft.	1 550 000	-	12 307	65 942	650 000	-	-	-	-	-
Sinergy Energiakereskedő Kft.	-	6 169 407	-	6 960 310	-	-	-	-	-	-
Sinergy Energiaszolgáltató Kft.	-	-	-	122 690	-	-	-	-	-	-
SUNTEO Kft.	1 090 416	-	77 166	4 684	80 000	-	-	-	-	-
Tisza WTP Kft.	-	4 552	-	106 735	-	-	-	-	-	-
Wallis Asset Management Zrt.	-	-	-	-	-	(7 989)	(6 000 000)	-	(90 401)	-
Wallis Autómegosztó Zrt.	-	-	-	-	-	(10)	-	-	-	-
PanEuropean Kft.	-	-	-	94 992	-	-	-	-	-	(77 181)
Total	6 918 246	7 741 563	173 060	10 758 400	734 299	(8 103)	(7 735 000)	(13 218)	(146 491)	(77 181)

companies in the financial statements (data in HUF thousand):

Credit loss for receivables from affiliated companies was determined based on the ECL model, except in the case of Energigas Kft., where individual impairment was employed.

Guarantees to related parties are relevant in relation to the offices leased from HSP612 Kft.

In the current year, the Company recognized the following outstanding balances due from affiliated companies in profit or loss (data in HUF thousand):

2022	Revenue	Material	Personnel	Other	Interest	Interest	Dividend
2022	nevenue	expenses	expenses	expenses	income	expenses	income
Alte-A Kft. * absorbed	1 548	-	-	-	-	-	-
ALTE-GO Kft.	13 284	(679)	-	(30 000)	5 395	-	-
ALTEO Energiakereskedő Zrt.	2 623 897	-	-	-		(56 090)	-
ALTEO-DEPÓNIA Kft.	67 358	-	-	-	1 216	-	-
ALTEO-Therm Kft.	3 212 430	(38 530)	-	-	336 319	-	-
Domaszék Kft.	8 877	-	-	-	703	-	30 000
Eco-First Hulladék Kereskedelmi	36 720	-	-	-	-	-	-
FE Group Zrt.	28 042	-	-	-	9 522	-	-
Edelyn Solar Kft.	14 500	-	-	-	4 421	-	-
Energias Kft.	318 862	877	-	-	14 129	-	-
Euro-Green Energy Kft. * absorber	430 928	-	-	-	85 647	-	1 300 000
e-WIND Kft. * absorbed	6 184	-	-	-	5 354		
Foxpost Zrt.	-	(7)	-	-	-	-	-
Hidrogáz Kft. * absorbed	132	-	-	-	-	-	-
HSP612 Kft.	-	(74 288)	-	-	-	-	-
Kazinc-BioEnergy Kft. *absorbed	132	-	-	-	-	-	-
Monsolar Kft.	18 072	-	-	-	13 586	-	32 000
Pannon Szélerőmű Kft.	279 287	-	-	-	48 825	-	1 100 000
Sinergy Energiakereskedő Kft.	13 767 703	-	-	-	20 762	-	-
Sinergy Energiaszolgáltató Kft.	241 139	-	-	(97 167)	4 524	-	-
SUNTEO Kft.	54 936	-	-	-	34 348	-	40 000
Tisza Bioterm Kft. * absorbed	162	-	-	-	85	-	-
Tisza WTP Kft.	736 021	-	-	-	2 589	(2 430)	-
Tisza-BioEnergy Kft.* absorbed	132	-	-	-	-	-	-
Wallis Asset Management Zrt.	-	(12 015)	-	-	-	(40 872)	-
Wallis Autómegosztó Zrt.	-	(69)	(21)	-	-	-	-
PanEuropean Kft.	93 496	-	-	-	-	-	-
WINDEO Kft.* absorbed	49 356	<u>-</u>		<u>-</u> -	12 653	<u> </u>	-
Grand total	22 003 198	(124 711)	(21)	(127 167)	600 078	(99 392)	2 502 000

Related party transactions are measured on an arm's length basis.

## 34. Financial risks, their management and the sensitivity analysis

In addition to the risks listed in Section II.8, the Company focuses specifically on the following financial risks.

Credit (trade receivables) risk and its management

Each of the Company's segments provide services to a different client base and they have different default risks. The risks associated with the various types of clients are assessed and managed as follows:

Type of client	Risk management
Business and project	Assessment of the individual client risk, requesting bank guarantees and,
development	optionally, advance payment prior to launching projects.

Type of client	Risk management
Large corporate clients	The Company provides services to the critical infrastructures of large
(energy services)	Hungarian companies of which several are listed and thoroughly
	analyzed, transparent entities. Key clients are monitored continuously.
ALTEO members	Thanks to the Group's centralized processes, the Company has a
	comprehensive understanding of the risks of its subsidiaries.
Lease receivables	The receivable is secured by the ownership rights of the Company's own
	subsidiary and its free cash balances provide additional collateral.

In Management's opinion, client risks have not changed significantly compared to the previous periods. During the current year, it was not necessary to draw down bank guarantees or any other collateral pledged by clients.

Risk factors have been taken into account and have been quantified in the course of the review of the ECL model.

The details of the Company's receivables and the expected losses relating to such receivables are presented in Sections 15 and 17.

Interest rate risk calculation and management

The Company is funded through fixed coupon bonds.

The future cash flows of the bonds and the credit terms are explained in detail in Section 27

#### Foreign currency risk calculation and management

Foreign currency risk is the risk that the fair value of the Company's future cash flows will fluctuate because of changes in foreign exchange rates. The Company's exposure to the risk of changes in foreign exchange rates relates to the Company's operating activities (certain expenses are denominated in a foreign currency). ALTEO manages its foreign currency risk by hedging transactions the forecasted purchases that are expected to occur within the next 12-month period and that are settled by members through the cash pool system.

In 2022 the Company had hedging transactions relating to investment projects.

Presentation of the Company's foreign exchange denominated financial instruments as at the reporting date, and changes to the same where there is a one per cent change in the exchange rate.

Financial instrument	EUR	Effect of 1% change in exchange rate (HUF thousand)
Assets:		
Trade receivables	411 000	1 645
Advances given	324 648	1 299
Other receivables and accruals	1 071	4
Liabilities:		
Advances received	(14 256)	(57)
Trade payables	(637 030)	(2 550)
Other short-term liabilities and accruals	(1 664 832)	(6 663)
	(1 579 399)	(6 322)

#### Liquidity risk

The 10-year bonds issued in 2020 significantly contributed to the improvement of the liquid assets available to the Group. As of the reporting date, it was not necessary to use the available working capital loan facility for ensuring liquidity. The Group supports the liquidity requirements of its members through a cash-pool system.

Financial instruments (HUF thousand)	within 1 year	maturity 2-5 years	more than 5 years
Assets:			
Long-term deposits or loans given	-	-	7 084 527
Trade receivables	10 778 950	-	-
Other receivables and accruals	9 825 460	-	-
Liabilities:			
Debts on the issue of bonds	(35 599)	-	(12 658 274)
Finance lease liabilities	(196 077)	(849 355)	(18 387)
Advances received	(60 853)	-	-
Trade payables	(584 301)	-	-
Other long-term liabilities	-	(914 215)	-
Other short-term liabilities and accruals and short-term borrowings	(11 112 367)	-	-
Income tax liabilities	(253 107)	-	-
	8 362 106	(1 763 570)	(5 592 134)

The future cash flows of the borrowings and bonds and the credit terms are explained in detail in Section 27.

## 35. Contingent liabilities

Other than contingent liabilities arising from litigation, there are no liabilities which are not included in the Company's financial statements with their amounts for the reason that their existence depends on future events.

In line with the course of business in the industry, the Company issued guarantees related to its activities in accordance with its contracts for construction & installation services and operation. The guarantees were provided by Erste Bank Zrt.

ERSTE Bank issued a good performance bank guarantee to the customer in connection with the power plant's operation and maintenance contract.

The Company did not draw down on its bank guarantees either in the current year or in the previous period.

On the reporting date, the utilized bank guarantees offered by Erste Bank to Alteo Nyrt. amounted to HUF 7,901,174 thousand.

The relationships with other banks that have no value in the financial statements are presented in detail in Section 27 of the notes to these financial statements.

Alteo Nyrt. as the parent company of the Group, has an outstanding guarantee granted to its subsidiary Alteo-Therm Kft. for its liabilities under a natural gas purchase agreement on the reporting date:

Beneficiary	Subject of guarantee	Amount (EUR)	Maturity
MET Magyarország Zrt.	Payment guarantee	6 000 000	12.15.2023

The Issuer has contingent liabilities, guarantees and sureties with regard to related parties as shown in the table below.

Name	Guarantee amount	Currency	Guarantee type	Guarantee expiry	Guarantee commitment
TVK Erőmű Termelő és Szolgáltató Kft.	301 537	EUR	warranty	2023.09.30	Power plant reconstruction, life extension of main and auxiliary equipment
Siemens Energy Kft.	87 800	EUR	Performance and warranty	2023.12.12	Maintenance of 2 SGT 600 gas turbines
Budapesti Erőmű Zrt.	90 000	EUR	Performance and warranty	2024.10.03	Multi-year maintenance contract for the maintenance and repair of steam turbines at the sites of Budapesti Erőmű Zrt.
Tibor Mikus, Ferenc Zsemberi	1 207 980	EUR	Payment	2023.05.31	Payment of the remaining purchase price of the Edelyn Solar business quota
China Construction Sausum (Hungary) Kft.	38 074	EUR	Payment	2023.02.15	Borsodnádasd Solar Power Plant design
BC-Erőmű Kft.	96 399 717	HUF	Performance bond	2023.03.03	Linked to O&M contract
HSP612 Kft.	26 527 105	HUF	Payment	2023.12.31	Premises rental contract - Globe3 office space
Pallér Csarnok Építő Kft.	6 059 001	HUF	Payment	2024.10.03	Premises rental contract - Polgár Industrial Park warehouse and office space

The following waste movements occurred at the sites of Alteo Nyrt. in 2022. The volumes present at the end of 2022 will be removed in 2023.

Name	Movement	quantity/kg	value/HUF
	2022 Opening	1 857	-
Hazardous waste	removed in 2022	96 240	-
	2022 Closing	4 833	-
	2022 Opening	65	-
Non-hazardous waste	removed in 2022	6 923	-
	2022 Closing	10	-

## 36. Significant events after the reporting date

The following significant events occurred between the reporting date and the date of approval of the disclosure of the financial statements.

<u>February 3, 2023:</u> The Central Bank of Hungary approved the public offer of Cege Zrt., Főnix Private Equity Fund and Riverland Private Equity Fund (hereinafter collectively the "buyer") for the acquisition of 10,278,009 shares of Wallis Asset Management Zrt. representing a 51.567% share in the share capital of ALTEO Nyrt. and 51.583% of its voting rights.

<u>February 7, 2023:</u> The parent company of the Group began the transfer of 1,911 shares to the employees who have become eligible for them based on the Company's recognition plan.

<u>February 8, 2023:</u> The Board of Directors of the Company published its opinion, dated 02/03/2023, on the public takeover bid approved with Resolution No. H-KE-III-77/2023 of the Central Bank of Hungary dated 17/12/2022, with the opinion of the representatives of employees and the assessment of an independent financial advisor as its part.

<u>February 9, 2023:</u> At the Best of BSE awards, Hungarian fund managers and analysts deemed Alteo to be the most transparent company in the BUX index based on the average of scores received in the various categories.

The impact of the global political events (the conflict between Russia and Ukraine, COVID-19) was taken into consideration in Sections War risks and Risks related to the spread of COVID-19.

## *37.* Litigation and claims

On the reporting date the Company has no significant instances of litigation that might influence the content of the statements.

## 38. Economic relations subject to legal proceedings

With regard to the letter of VPP Magyarország Zrt. (registered office: H-1113 Budapest, Bocskai út 134-146. C. ép. 3. em.; company registration number: Cg. 01-10-048666), sent to Sinergy Energiakereskedő Kft. in 2018 – the content of which and the response to which by Sinergy Energiakereskedő Kft. are presented in detail in an announcement published on February 14, 2018, at the official disclosure points of the Company – on March 14, 2018, Sinergy Energiakereskedő Kft. requested the Hungarian Intellectual Property Office to establish that the six control procedures it uses in total in the course of operating the virtual power plant are not in violation of the patent "Decentralized energy production system, control tool and procedure, controlling the energy production of the system" registered for VPP Magyarország Zrt. as holder under number E031332.

Sinergy Energiakereskedő Kft. initiated the procedures for the so-called negative clearance with the goal to clearly and definitively disprove the infringement assumed by VPP Magyarország Zrt. and presented in the announcement of the Company published on February 14, 2018. The proceedings are still ongoing at the time of publishing this document.

The Company has not identified any situation affecting its statement of financial position with respect to this case.

## 39. Fair value measurement disclosures

The Company did not have any assets to be measured at fair value either in 2022 or in the previous year. The Company did not have any derivatives as of the reporting date or in the reference period.

Financial instruments December 31, 2022	Valuated at fair value through profit or loss	Valuated at fair value through other comprehensive income	Valuated at amortized purchase value	Book value	Fair value
Assets:					
Property, plant and equipment	-	-	2 650 943	2 650 943	2 650 943
Other intangible assets	-	-	401 207	401 207	401 207
R&D	-	-	307 270	307 270	307 270
Rights of use	-	-	1 031 186	1 031 186	1 031 186
Long-term loans given	-	-	7 084 527	7 084 527	7 084 527
Trade receivables	-	-	10 778 950	10 778 950	10 778 950
Other short-term receivables and accruals	-	-	9 825 460	9 825 460	9 825 460
Cash and cash equivalents	-	-	9 948 117	9 948 117	9 948 117
	-	-	42 027 660	42 027 660	42 027 660
	Valuated at fair	Valuated at fair value	Valuated at		
Financial instruments December 31, 2022	value through	through other	amortized	Book value	Fair value
	profit or loss	comprehensive income	purchase value		
Liabilities:					
Deferred tax liabilities	-	-	1 467 513	1 467 513	1 467 513
Debts on the issue of bonds	-	-	12 658 274	12 658 274	12 658 274
Other long-term liabilities	-	-	914 215	914 215	914 215
Lease liabilities - long	-	-	867 742	867 742	867 742
Short-term liabilities	-	-	12 242 304	12 242 304	12 242 304
Short-term bond payables	-	-	35 599	35 599	35 599
Lease liabilities - short	-	-	196 077	196 077	196 077
Trade payables	-	-	584 301	584 301	584 301
Short-term loans and borrowings	-	-	7 735 000	7 735 000	7 735 000
Other short-term liabilities and accruals	-	-	3 377 367	3 377 367	3 377 367
Advances received	-	-	60 853	60 853	60 853
	-	-	40 139 245	40 139 245	40 139 245

12.31.2022	Level 1	Level 2		Level 3
Assets:	-		-	-
Property, plant and equipment	-		-	2 650 943
Other intangible assets	-		-	401 207
R&D	-		-	307 270
Rights of use	-		-	1 031 186
Long-term loans given	-		-	7 084 527
Trade receivables	-		-	10 778 950
Other short-term receivables and accruals	-		-	9 825 460
Cash and cash equivalents	9 948 117		-	
Total:	9 948 117		-	32 079 543
Liabilities:	-		-	-
Deferred tax liabilities	-		-	1 467 513
Debts on the issue of bonds	-		-	12 658 274
Other long-term liabilities	-		-	914 215
Lease liabilities - long	-		-	867 742
Short-term liabilities	-		-	12 242 304
Short-term bond payables	-		-	35 599
Lease liabilities - short	-		-	196 077
Trade payables	-		-	584 301
Short-term loans and borrowings	-		-	7 735 000
Other short-term liabilities and accruals	-		-	3 377 367
Advances received	<u>-</u>	<u> </u>		60 853
Total:	-		-	40 139 245

## 40. Contractual assets and liabilities

The Company concluded several large value fixed price construction-installation contracts with its business partners during the current year. Revenue from the projects is recognized by the Company in accordance with the rules of the IFRS 15 standard. The Group registers its costs concerning the construction-installation contract separately, and recognizes revenue against the amount due from the Customer, proportionate to the occurrence of such costs, considering the level of completion and the planned (expected) profit. According to the management of the Company it is likely that the economic benefits of the contract will be realized. The estimate concerning the recognized revenue was prepared considering all the information available at the time of the disclosure of the statement.

The overhaul of gas engines constitutes a significant component of the O&M contracts of subsidiaries. The Company treats this liability separately and discloses it as a contractual obligation.

Name	12.31.2022	12.31.2021	Recognized current year sales revenue total	Sales revenue adjustment against statement of financial position	Invoiced sales revenue current year
Győr Power Plant Project	-	55 357	8 743	(55 357)	64 100
Balatonberény Solar Power Plant	(104 243)	(110 346)	-	6 103	-
Gibárt Hydropower Plant	-	12 934	83 672	(12 934)	96 606
Subsidiary gas engine overhauls	(816 622)	(976 997)	1 949 693	(160 375)	2 110 068
Borsodchem steam pipeline design	(1 740)	-	1 740	(7 460)	9 200
Praktiker Budaörs PV construction	(1 316)	-	92 180	(1 316)	93 496
TVK life extension	(58 810)	(70 000)	11 190	11 190	-
Tiszaújváros Heating Power Plant AFC circuit	65 193	-	65 193	65 193	-
Tiszaújváros and Kazincbarcika circuit breaker replacement	15 756	-	15 756	15 756	-
Kazincbarcika water treatment	45 389	-	45 389	45 389	-
Kazincbarcika gas engine replacement	495 006	-	495 006	495 006	-
Nestlé electric boiler installation (plan)	12 698	-	12 698	12 698	-
Praktiker store PV construction	2 532	-	2 532	2 532	-
Borsodnádasd PV construction plan	13 810	-	13 810	13 810	-
Projects - Receivables due from customers	650 384	68 291			
Projects - amounts due to customer	(982 731)	(1 157 343)			

The Company has recognized the changes in outstanding contractual assets and liabilities in the previous year against the revenues of the current year. No pre-contractual (initial) costs were capitalized in the current year whose recovery needs to be assessed. Amounts payable to the Principal are disclosed in Note 16 and liabilities in Note 29.

## 41. Disclosure of interests in other entities

The Company was not faced with any uncertainty and was not forced to decide on complex matters when making a judgment about how to treat its investments. All controlled entities qualify as subsidiaries.

Apart from the subsidiaries recognized as leases, the Company does not face any limitations concerning any of its entities that would influence access to net assets, the profit or the cash flow.

The Company has no consolidated or not consolidated interests in which control is not established through voting rights or where voting rights are not for controlling relevant activities leading to control (structured entities).

None of the members of ALTEO qualify as or have shares in an investment entity.

## 42. The auditor, the audit fee and non-audit services

The Accounting Act requires the Group to prepare consolidated financial statements, which, in accordance with Section 155 (2) of that Act, is to be mandatorily reviewed by the auditor. The chosen auditor of the Nyrt. is BDO Magyarország Könyvvizsgáló Kft. (chamber registration number: 002387), the person responsible for auditing is Péter Krisztián Kékesi, chamber membership number: 007128.

The fee for auditing the unconsolidated annual report and the IFRS consolidated financial statements is HUF 8,400,000 + VAT.

In the fiscal year 2022, the Company and its subsidiaries used non-audit services for a total of HUF 0 provided by BDO Magyarország Könyvvizsgáló Kft., as the auditor engaged to perform the audit of the

annual financial statement of the Company, and other companies within the network of the auditor with prior written consent from the Company's Audit Committee in accordance with Regulation (EU) No 537/2014 of the European Parliament and of the Council.

## 43. Approval of the disclosure of the financial statements

On March 30, 2023, the Board of Directors of the Group's parent company approved the disclosure of the financial statements in its current form.

Budapest, March 30, 2023

On behalf of ALTEO Nyrt.:

Attila László Chikán Member of the Board of Directors Chief Executive Officer **Zoltán Bodnár** Chief Financial Officer

## 44. ALTEO members on the reporting date

Energy services	Energy trading	Energy production and Virtual power plant			
Alte-A Kft. 100% Tisza-WTP Kft. 100% Alteo-Go Kft. 100 %	i ! ! !		Alteo-Depónia Kft. 100%	Energigas Kft. 1%	
	İ		Domaszék 2MW Kft. 100%	Monsolar Kft. 100%	Alteo-Therm Kft.
Alteo Energiaszolgáltató Nyrt.	Alteo Energiakereskedő Zrt. 100%	Sinergy Energiakereskedő Kft. 100%	Euro-Green Energy Kft. 100%	Sunteo Kft. 100%	100%
		 	Pannon Szélerőmű Kft. 100%		
FE-Group Invest Zrt. 75.1% ECO-FIRST Kft. 66.67%	i   		Sinergy Energiaszolgáltató, Beruházó és Tanácsadó Kft. 100%		

## 1. Information on the Group

Name of companies in Group	Note	e Registered office		Ownership acquisition		Rate of influence			Amount of revenue (HAS) HUF thousand
				date		12.31.2022	12.31.2021	12.31.2022	12.31.2022
ALTEO Energiaszolgáltató Nyrt.		H-1033 Budapest, Kórház utca 6-12.	Engineering service	N/A	N/A	N/A	N/A	N/A	N/A
ALTE-A Kft.		H-1033 Budapest, Kórház utca 6-12.	property management	8.2.2011	Founding	100%	100%	10 308	-
ALTEO Energiakereskedő Zrt.		H-1033 Budapest, Kórház utca 6-12.	electricity and gas trade	12.5.2011	Founding	100%	100%	381 077	26 736 197
ALTEO-DEPÓNIA Kft.		H-1033 Budapest, Kórház utca 6-12.	electricity production	10.1.2008	Founding	100%	100%	128 083	285 101
Alteo-Go Kft.		H-1033 Budapest, Kórház utca 6-12.	e-mobility services	5.4.2015	Purchase	100%	100%	6 215	183 545
Domaszék 2MW Naperőmű Kft.		H-1033 Budapest, Kórház utca 6-12.	electricity production (wind turbine)	12.4.2017	Purchase	100%	100%	40 903	108 147
ECO First Kft.	2	H-1033 Budapest, Kórház utca 6-12.	treatment and disposal of non-hazardous waste	6.25.2019	Purchase	66,67%	66,67%	61 328	422 312
Euro Green Energy Kft.		H-1033 Budapest, Kórház utca 6-12.	electricity production (wind turbine)	5.28.2019	Purchase	100%	100%	2 061 085	2 347 073
ALTEO-THERM Kft.		H-1033 Budapest, Kórház utca 6-12.	heat energy production, electricity production	12.31.2009	Purchase	100%	100%	3 485 759	52 349 030
FE-Group Zrt.	3	H-1101 Budapest, Sírkert utca 2-4	wholesale of waste and scrap, recycling	9.21.2022	Purchase	75,10%	N/A	377 789	3 880 648
Edelyn-Solar Kft.		2183 Galgamácsa	electricity production (solar power plant)	7.21.2022	Purchase	100%	N/A	1 493	-
Monsolar Kft.		H-1033 Budapest, Kórház utca 6-12.	electricity production (solar power plant)	11.6.2017	Purchase	100%	100%	46 784	228 412
Pannon Szélerőmű Kft.		H-1033 Budapest, Kórház utca 6-12.	electricity production (wind turbine)	10.14.2020	Purchase	100%	100%	1 453 900	1 040 236
Sinergy Energiakereskedő Kft.		H-1033 Budapest, Kórház utca 6-12.	electricity production	5.4.2015	Purchase	100%	100%	596 829	56 600 995
Sinergy Kft.		H-1033 Budapest, Kórház utca 6-12.	heat energy production, electricity production	5.4.2015	Purchase	100%	100%	563 472	555 200
SUNTEO Kft.		H-1033 Budapest, Kórház utca 6-12.	heat energy production	1.30.2013	Founding	100%	100%	228 122	795 796
Tisza-WTP Kft.	1	H-3580 Tiszaújváros, Ipartelep 2069/3.	water treatment, desalinated water production	5.4.2015	Purchase	100%	100%	101 735	1 756 936

<sup>1 100%</sup> share; undertakings presented as lease assets

The laws of Hungary are to be applied to the subsidiaries of the Group. The subsidiaries pay tax in accordance with the Hungarian regulations.

The subsidiaries of the Group are also included in the consolidation of other companies.

The Alteo Nyrt. has a 66.67% share in Eco-First Kft., thus the share of the group in the net assets of Eco-First Kft. is 66.67%, with that, however, the Group exercises control over this company.

Alteo Nyrt. has a 75.1% share in FE-GROUP Zrt., thus the share of the Group in the net assets of FE-GROUP Zrt. is 75.1%, with that the Group exercises control over this company.

Year	Member company	Consolidating entity
2022	Tisza WTP Kft.	Mol Petrolkémia Zrt. 100% share

## 2. Acquisitions and divestments

Date	Member company	Change in participations	
2022	FE-Group Zrt.	Acquisition of 75.1% participation	
2022	Edelyn-Solar Kft.	Acquisition of 100% participation	

## 3. Transformations

June 30, 2022 – 'Windy mergers' As the next step in the process to streamline the corporate structure of ALTEO Group as announced at the extraordinary General Meeting of ALTEO Nyrt. on November 8, 2017, the Company decided on the merger by absorption of its subsidiaries operating wind power plants as well as its project companies engaging in no activities. In the course of the merger

- Euro Green Energy Kft. absorbed
  - Hidrogáz Kft.
  - E-Wind Kft.
  - Windeo Kft.
  - Tisza Bioterm Kft.
  - Kazinc Bioenergy Kft.
  - Tisza Bionerngy Kft.

The merger by absorption was concluded on June 30, 2022.

## ALTEO Nyrt. Annual Report

# of the Parent Company for the Fiscal Year 2022



Published on: March 30, 2023

## **ALTEO Nyrt. Annual Report for 2022**

#### Introduction

Pursuant to Act CXX of 2001 on the Capital Market (hereinafter: "Capital Market Act"), the Regulation of the Budapest Stock Exchange Ltd. on Regulations on Listing and Continued Trading (hereinafter: "Regulation"), and Decree No. 24/2008 (VIII. 15.) of the Minister of Finance (hereinafter: "MF Decree"), ALTEO Energiaszolgáltató Nyilvánosan Működő Részvénytársaság (hereinafter: "Company" or "ALTEO") has prepared and hereby discloses "The Management Report and Analysis" on the annual profit and loss for the fiscal year 2022, and the financial statements for the fiscal year 2022 (hereinafter collectively: "Annual Report").

The Company prepares and publishes a Consolidated Annual Report for the companies listed in Section 1.11 of the Annual Report. The companies included in the consolidation are collectively referred to as the "Subsidiaries"; the Subsidiaries and the Company are hereinafter collectively referred to as the "Group" or the "ALTEO Group".

The Annual Report of the Company have been prepared based on Annex 2 to the MF Decree, according to the requirements set forth in Act C of 2000 on Accounting, in accordance with the International Financial Reporting Standards published in the Official Journal of the European Union.

In view of the above, the Annual Report constitutes also a business report under Act C of 2000 on Accounting.

The data presented in the Company's Annual Report for 2022 were verified by an independent auditor.

#### The Annual Report of ALTEO Nyrt. for 2022 includes the following reporting systems:

- Business report, included in this document;
- Management report, included in this document;
- Non-financial statements, included in this document.
- Statements of the issuer
- Separate Financial Statements

# **ALTEO Nyrt.**

**Business Report,** 

**Management Report and Non-Financial Statements** 

of the Parent Company for the Financial Year 2022



# Table of Contents

1	The N	Nanagement's report and analysis of business activities for 2022	5
	1.1	Executive summary of the operating profit or loss	8
	1.2	Executive summary of the statement of financial position	9
	1.3	Statement of cash flows for the 12-month-period ending on June 31, 2022	13
	1.4	Statement of changes in equity for the 12-month-period ending on December 31, 2022	14
	1.5	Headcount data for 2022	. 17
	1.6	EPS indicator	. 17
	1.7	Environmental factors	. 17
	1.8	Non-financial report	17
	1.9	The Company's details	17
	1.10	Information on the ownership structure of the Company and voting rights	21
	1.11	Presentation of the Subsidiaries	24
	1.12	Changes in the structure of the Group	25
	1.13	Major events	26
	1.14	The business environment of ALTEO and classification of risks according to their	
		characteristics	39
	1.15	Pending lawsuits	40
	1.16	Description of ALTEO Group policies	40
2	State	ments of the issuer	45
	2.1	Use of non-audit services	45
	2.2	Corporate governance statement	46
	2.3	The issuer's statement pursuant to Section 3.4.1 of the Decree No. 24/2008 (VIII. 15.) o	f
		the Minister of Finance	48
	2.4	Statement of the issuer on the independent audit of the report	48
	2.5	Authorization for publication of the Annual Report	48

#### 1 The Management's report and analysis of business activities for 2022

#### Executive summary on events yielding significant results over the period

The key events of 2022 were the Russian-Ukrainian war conflict, and the subsequent series of macroeconomic and energy market shocks. The energy market was mainly characterized by security of supply and extremely volatile and high prices for energy products, in contrast to the predictable values in a balanced market environment in the pre-COVID period. In addition, regulatory decisions and extraordinary tax changes have challenged market participants on several occasions.

The Company continued to perform excellently in a challenging macroeconomic environment, which proved that the strategic direction set in 2019 and revised in 2022 was the right one.

Thanks to ALTEO's structure, its diversified portfolio, the risk management measures put in place earlier during the COVID epidemic, its ability to react quickly and its excellent professionals, the net profit increased from HUF 6.2 billion in 2021 to HUF 14 billion in 2022.

The environment offered many opportunities which have been accompanied by increased working capital requirements and risks for subsidiaries. In a challenging funding environment, management has decided to increase the amount of liquid assets available to reduce the impact of potential risks, and to ensure long-term sustainability. Accordingly, the Company took out a HUF 6 billion short-term parent company loan at the end of 2022.

#### Key economic events at ALTEO in 2022:

ALTEO has become the first ESG-certified company in the Hungarian energy sector. Scope Ratings GmbH. confirmed ALTEO's bond rating (BBB-) in its June 2022 assessment, and put it under review in December 2022 with a possible positive upgrade.

During 2022, ALTEO repaid its bond packages in a total amount of HUF 2.34 billion.

After an extremely successful 2021, ALTEO paid a dividend of HUF 2 billion.

ALTEO has launched two human resources retention programs for the years 2022-2024 and 2022-2025, with the primary objective of increasing the financial motivation of existing human resources through strengthening the ownership approach to promote the Company's profitability.

**ALTEO's strategy remains focused on circular economy and sustainability.** In 2022, ALTEO strengthened its position with the following acquisitions:

In July 2022, the acquisition of EDELYN Solar Kft., a project company for the construction of a solar power plant with a nominal capacity of 20 MW, was closed.

In September 2022, ALTEO acquired a 75.1% share and Blue Planet Climate Protection Venture Capital Fund acquired a 24.9% share in FE-GROUP INVEST Zrt. With a revenue of HUF 3 billion in 2021, FE-Group Invest Zrt. is an active player in the unorganized waste management market.

#### The offer submitted by MOL RES Investement Zrt. in 2022 for ALTEO ordinary shares

- On December 17, 2022, the Company received the statutory public takeover bid from MOL
   RES Investments Zrt. as designated offeror, in respect of the ordinary shares of ALTEO Nyrt.
- The Hungarian Energy and Public Utility Regulatory Authority granted prior approval to the acquisition of indirect control on January 13, 2023.
- On January 19, 2023, the Central Bank of Hungary (Magyar Nemzeti Bank) ordered the continuation of the procedure for the approval of the Bid.
- On February 06, 2023, through its resolution the Central Bank of Hungary approved the Bid by MOL RES Investments Zrt. published on December 17, 2022, and amended on February 02, 2023.
- On February 08, 2023, the Company published the opinion of ALTEO Nyrt.'s Board of Directors
  on the Bid, which is available in full here:
   https://investors.alteo.hu/egyeb-kozlemenyek/az-alteo-nyrt-igazgatosaganak-velemenye-a-kotelezo-nyilvanos-veteli-ajanlat-kapcsan-2023-02-08/
- On March 6, 2023, ALTEO was informed that all applications for the competition authority permits specified in the Bid have been submitted to the competent competition authorities.
- On March 10, 2023, ALTEO was informed that the Hungarian Competition Authority issued the official certificate under number ÖB/9-6/2023 in which the Competition Authority certifies, pursuant to Section 43/N(1)(b) of Act LVII of 1996 on the Prohibition of Unfair and Restrictive Market Practices, that there are no circumstances on the basis of the merger notification that would justify the ordering of an audit as per Section 67(4) of the Act concerning the merger through acquisition of joint control of ALTEO by MOL RES Investments Zrt., Főnix Private Equity Fund and Riverland Private Equity Fund.
- On March 13, 2023, ALTEO was informed that the Serbian Competition Authority has also issued its permit, and thus MOL RES Investments Zrt., Főnix Private Equity Fund and Riverland Private Equity Fund have received all competition authority permits specified in the Bid from the competent competition authorities.
- The statutory public takeover bid procedure was closed on March 13, 2023. The statutory public takeover bid procedure has been successful, as a result of which, upon execution of the transactions referred to in Section 2.5.2 of the Bid, MOL RES Investments Zrt. acquired 4,902,536 shares, Főnix Private Equity Fund acquired 4,902,535 shares and Riverland Private Equity Fund acquired 4,902,535 shares, thus the joint ownership of the Contracting Parties

under the Bid in ALTEO Plc. increased to 73.791%, joint control – considering treasury shares of Alteo Plc – of the contracting parties increased to 73,807%.

#### 1.1 Executive summary of the operating profit or loss

The following section presents the analysis of the comparative data of ALTEO Nyrt. for the same period in 2021 and 2022.

(Negative values are denoted by parentheses.)	Note	2022 12 months data in HUF thousand	2021 12 months data in HUF thousand	Change 12 months data in HUF thousand
Revenues	24 812 560	13 762 321	11 050 239	
Material expenses	2.	(5 456 898)	(4 053 835)	(1 403 063)
Personnel expenses	3.	(5 757 621)	(4 189 712)	(1 567 909)
Depreciation and amortization	4.	(704 636)	(460 830)	(243 806)
Capitalized own production	5.	245 373	207 697	37 676
Other revenues, expenses, net	6.	(238 310)	(85 569)	(152 741)
Operating profit or loss		12 900 468	5 180 072	7 720 396
Income from financial transactions	7.	3 587 838	2 258 848	1 328 990
Expenses from financial transactions	7	(812 196)	(571 571)	(240 625)
Profit or loss on financial transactions (-)	7	2 775 642	1 687 277	1 088 365
Profit or loss before taxes		15 676 110	6 867 349	8 808 761
Income taxes	8.	(1 649 123)	(605 231)	(1 043 892)
Net profit or loss		14 026 987	6 262 118	7 764 869

(Negative values are denoted by parentheses.)	Note	2022 12 months data in HUF thousand	2021 12 months data in HUF thousand	Change 12 months data in HUF thousand
Other comprehensive income (after income tax)	20.	-	-	-
Reserves relating to derivative transactions	20.	-	-	-
Other comprehensive income from cash flow hedges	20.	-	-	-
from cash flow hedges into profit/loss	20.			
Comprehensive income		14 026 987	6 262 118	7 764 869

The references in the Notes refer to Chapter V of the financial statements.

The **revenues** of ALTEO Nyrt. increased by **80%**, **i.e. HUF 11 billion**, **to HUF 24.8 billion**, as compared to 2021. The rise in revenues was impacted by a number of factors:

- The majority of the revenue increase is due to the growth of the segment that manages the subsidiaries' activities. Of particular note is the dynamic growth in revenues from the Renewable Production Management ("RPM") business, the significant growth in portfolio optimization and production management and management services. Management stability in the segments was strongly enabled by the capacity expansion projects realized at the Company and its subsidiaries in previous years. Active exploitation of the market volatility which began in the second half of 2021 and reached an extreme level in 2022, had a positive effect on profitability. The duration of this favorable market environment is uncertain.
- In 2022, the Company increased the efficiency and revenue of its maintenance projects proportionately. Material expenses for maintenance and operations increased proportionately with the increase in maintenance projects.

The 37% (HUF 1.6 billion) rise in **personnel expenses** mainly reflects the impact of very significant organic growth, acquisitions, wage increases and the Employee Share Ownership Programs launched in 2022.

The 53% (HUF 0.2 billion) increase in **depreciation and amortization** was driven by the growth of the Company's capacity portfolio, the use of the new office building, the expansion of the hall areas used for operational purposes, and the leases.

The **net balance of other income and expenses** was used for grants to foundations and organizations, and to cover for capital losses of subsidiaries.

The **net financial income** increased by HUF 1 billion. During the reporting period, there were significant changes in the interest rate environment compared to the base period, but ALTEO was not affected by the adverse impact thanks to the fixed interest rates on its long-term liabilities. Savings on interest costs were generated by interest on liabilities repaid in the intervening period. The interest revenue realized on invested free cash balances significantly exceeded the previous year's figure, primarily due to higher deposit interest rates.

Income tax expenses increased proportionately with the profits. Income tax expenses exceeded the expenses of the comparative period by HUF 1 billion.

ALTEO Nyrt. generated an operating profit of HUF 12 billion and a net profit after tax of HUF 14 billion in the financial year 2022.

#### 1.2 Executive summary of the statement of financial position

The Group's closing statement of financial position total was HUF 55,135 million as at December 31, 2022. The balance sheet total was HUF 34,833 million as at December 31, 2021. The balance sheet total increased by 58%.

(Negative values are denoted by parentheses.)		12/31/2022	12/31/2021	Change
		<b>HUF thousand</b>	<b>HUF thousand</b>	HUF
Non-current assets		23 083 877	21 392 355	1 691 522
Property, plant and equipment	9.	2 650 943	2 191 124	459 819
Other intangible assets	9.	401 207	304 405	96 802
R&D	9.	307 270	354 426	(47 156)
Rights of use	9.	1 031 186	1 006 221	24 965
Long-term loans given	10.	7 084 527	7 023 220	61 307
Long-term share in subsidiary	11.	11 608 644	10 512 859	1 095 785
Long-term participation in associate	11.	100	100	
Current assets and		22.054.527	13 440 654	10 (10 072
assets held for sale		32 051 527	13 440 654	18 610 873
Inventories	14.	1 499 000	1 072 351	426 649
Trade receivables	15.	10 778 950	6 797 338	3 981 612
Other short-term receivables and accruals	16.	9 825 460	2 649 641	7 175 819
Cash and cash equivalents	18.	9 948 117	2 921 324	7 026 793
TOTAL ASSETS	_	55 135 404	34 833 009	20 302 395

The references in the Notes refer to Chapter V of the financial statements.

#### Analysis of major components in the statement of financial position and their changes

#### Non-current assets:

**Non-current assets increased by HUF 1.6 billion** in the reporting period, mainly due to the purchase of self-developed control technology and capacity support equipment, as well as the delivery of maintenance support vehicles and maintenance hall investment projects in 2022.

#### **Current assets:**

Current assets of HUF 68.4 billion represent a **HUF 39 billion (133%) increase** compared to the 2021 closing value, resulting from significant changes in the following items:

- Cash increased by HUF 7 billion compared to the closing assets of the previous period, representing a 241% growth. The closing cash position for the current year reflects the impact of the HUF 6 billion parent company loan disbursed at the end of the year and the temporary timing difference between customer and supplier payments. Changes in cash balance are presented on an item-by-item basis in the Statement of Cash Flows. The substantial amount of cash assets reflects the year-end situation on that specific date. Its substantial amount is warranted by significant seasonality and heightened margining risk due to increased volumes and prices.
- Trade receivables, and other receivables and accruals show a HUF 11.1 billion increase compared to the base period, representing a 118% growth, owing primarily to the aforementioned increase in projects and activities.
- The value and value increase of inventories consisted of assets developed and purchased for future sale as equipment for maintenance and regulatory activities.

(Negative values are denoted by parentheses.)	Note	12/31/2022 HUF thousand	12/31/2021 HUF thousand	Change HUF thousand
Equity		26 450 497	14 470 592	11 979 905
Issued capital	19.	249 066	242 235	6 831
Share Premium – Reserves	19.	6 435 484	5 237 704	1 197 780
Retained earnings	19.	21 225 491	9 197 528	12 027 963
Share-based payments reserve	19.	(1 459 544)	(206 875)	(1 252 669)
Long-term liabilities		16 442 603	14 724 291	1 718 312
Deferred tax liabilities	12.	1 467 513	331 180	1 136 333
Provisions	22.	15 500	15 500	-
Debts on the issue of bonds	23.	12 658 274	12 658 274	-
Other long-term liabilities	24.	914 215	294 408	619 807
Lease liabilities - long	25.	867 742	854 316	13 426
Deferred income	26.	519 359	570 613	(51 254)
Short-term liabilities		12 242 304	5 638 126	6 604 178
Short-term bond payables	23.	35 599	2 375 128	(2 339 529)
Lease liabilities - short	25.	196 077	168 970	27 107
Trade payables	28.	584 301	652 527	(68 226)
Short-term loans and borrowings	29.	7 735 000	-	7 735 000
Other short-term liabilities and accruals	29.	3 377 367	2 298 514	1 078 853
Advances received	30.	60 853	8 989	51 864
Income tax liabilities	31.	253 107	133 998	119 109
TOTAL EQUITY and LIABILITIES		55 135 404	34 833 009	20 302 395

The references in the Notes refer to Chapter V of the financial statements.

# **Equity components:**

The **equity** of the Group **showed a HUF 11.9 billion increase in 2022**. The main part of the change in equity is the net profit for the reporting period, which represents an increase of HUF 14 billion, and a decrease of HUF 2 billion due to the dividend paid in 2022. For more information on equity increase, see the Equity table.

# Long-term liabilities:

The Group's long-term liabilities rose by HUF 1.7 billion, i.e. by 12%.

**Deferred tax liabilities increased by HUF 1.1 million** as a result of the mechanism introduced to offset the income tax effect of different depreciation rates and other items of taxation and accounting between years.

Under **other long-term liabilities**, a change in liabilities was recognized at HUF 612 million, which includes an increase in employee share ownership programs newly launched this year.

#### **Short-term liabilities:**

**Short-term liabilities increased by** a total of **HUF 6.6 billion, i.e. by 117%,** compared to the 2021 closing value, driven by significant changes in the following items:

- Short-term loans and borrowings increased by HUF 7.7 billion compared to the closing portfolio of the previous period. The closing portfolio for the current year includes the HUF 6 billion parent company loan disbursed at the end of the year, which is also included in the cash balances.
- On January 10, 2017 the Company issued a zero coupon bond with a total face value of HUF 650 million (ISIN identifier: HU0000357405, name: ALTEO 2022/I). The Company's ALTEO 2022/I bonds were repaid and therefore ceased to exist on the maturity date, i.e. on January 10, 2022. In view of the repayment, the Company had no other obligations to the bondholders.
- Other short-term liabilities and accruals show a HUF 1 billion increase compared to the base period, owing primarily to the impact of the aforementioned temporary delay in maintenance and construction works and trade payables.

# 1.3 Statement of cash flows for the 12-month-period ending on June 31, 2022

ALTEO Nyrt. closed 2022 with a **cash increase of HUF 7 billion**. ALTEO Nyrt. generated HUF **3.6 billion** of incremental funds with its operating activities, while it used **HUF 838 million** of cash for investment projects. The Group presents the cash flow changes arising from changes in the statement of financial position (indirect cash flow).

	Note	12/31/2022 HUF thousand	12/31/2021 HUF thousand
Profit or loss before taxes		15 676 110	6 867 349
Interest income and interest expenses, net loss (gain)	7.	(304 508)	198 957
Dividend (income)	7.	(1 767 701)	(1 930 000)
Unrealized exchange rate differences (loss/gain)	7.	19 078	8 424
Effect of depreciation on profit or loss	4.	704 636	460 830
Profit/loss on scrapping of production and other machinery	9.	16 030	415
Recognition of impairment and forgiveness in profit or loss	6.	237 774	137 061
Provisions recognized and released	6.	_	-
Deferred income increase (decrease)	26.	(51 254)	173 373
Exchange rate effect of other comprehensive income	20.		-
Share-based payment cost	19.	830 840	252 853
Changes in deferred tax	8.	1 136 333	283 342
Profit or loss on derecognizing fixed assets	6.	1 028	582
Net cash-flow of business activity without change in current assets	•	16 498 365	6 453 186
Inventories (increase) and decrease	14.	(426 649)	(669 533)
(Increase) and decrease in trade receivables, other receivables,		(420 043)	(003 333)
accrued income and deferred charges	15.	(12 019 113)	(4 334 326)
(Increase) and decrease in other financial assets	16.	_	128 949
Increase and (decrease) in trade payables, other liabilities, accrued	20		
expenses and deferred income	28.	1 240 854	(91 570)
Advances received (increase) and decrease	30.	51 864	(37 511)
Change in net current assets		(11 153 044)	(5 003 991)
Operating cash flow before taxes		5 345 321	1 449 195
Effect of income taxes on profit or loss		(1 649 123)	(605 231)
Cash generated / (used) in operating activity		3 696 198	843 964
Interests received on deposits and investments	7.	1 000 735	174 048
Purchase of production and other machinery, and intangible assets	9.	(1 015 818)	(1 836 414)
Investment in acquiring businesses (net of cash)	11.	(585 332)	(16 852)
Revenue from the sale of production and other machinery, and	6.	2 637	826
intangible assets			
Long-term loans given - disbursement	10.	(471 619)	(1 301 000)
Long-term loans given - repayment	10.	231 570	982 866
Cash generated / (used) in investment activities		(837 828)	(1 996 526)
Interest paid	7.	(577 918)	(366 596)
Loans, bonds, credits and liabilities borrowed	29.	7 735 000	-
Loans, bonds, credits and liabilities repaid	23.	(3 233 340)	25 603
Change in leases	25.	(4 427)	-
Capital increase, purchase of own shares	19.	1 133 865	-
Transfer of ESOP cash and cash equivalents and other transactions	19.		
with owners	13.	(1 434 680)	(100 000)
Dividend received	7.	2 502 000	1 930 000
Dividend payment	7.	(1 933 001)	(455 275)
Cash generated / (used) in financing activities		4 187 499	1 033 732
Changes in cash and cash equivalents		7 045 870	(118 830)
Opening cash and cash equivalents	18.	2 921 324	3 048 578
Cash exchange gains/losses	7.	(19 078)	(8 424)
Closing cash and cash equivalents	18.	9 948 117	2 921 324

The references in the Notes refer to Chapter V of the financial statements.

#### 1.4 Statement of changes in equity for the 12-month-period ending on December 31, 2022

In contrast with other tables in the report, this table is **shown in HUF thousands**, in consideration of the presentability of the low-amount items in the capital structure.

	242 328					19.4	
1.1.2021		(9 356)	232 972	4 717 549	3 390 685	169 690	8 510 896
Implementation of employee share award program							
through shares	-	48	48	4 252	-	-	4 300
Purchase of own shares	-	(3 118)	(3 118)	(290 601)	-	-	(293 719)
Exercise of ESOP I option	-	-	-	62 819	-	(62 819)	-
Completion of ESOP I	-	7 221	7 221	267 159	-	-	274 380
Cash transferred to ESOP organization	-	-		(100 000)	-		(100 000)
Own shares transferred to ESOP organization	-	5 112	5 112	(5 112)	-	-	-
Non-controlled ESOP participation	-	-		575 020	-	(575 020)	-
Receivable form ESOP organization	-	-	-	6 618	-	-	6 618
Recognition of share benefits against profit or loss	-	-	-	-	-	261 274	261 274
Dividend payment	-	-		-	(455 275)		(455 275)
Comprehensive income in the period	-	-	-	-	6 262 118	-	6 262 118
12.31.2021	242 328	(93)	242 235	5 237 704	9 197 528	(206 875)	14 470 592
Implementation of employee share award program							
through shares	-	16	16	2 645	-		2 661
Share premium capital increase (private, 545,200 shares)	6 815	-	6 815	1 129 927	-	-	1 136 742
Cash transferred to ESOP organization	-	-	-	2 063	-	(1 460)	603
Cash transferred to ESOP organization							
used to acquire shares	-	-	-	-	-	(1 136 742)	(1 136 742)
Cash transferred to ESOP organization						(200 540)	(200 5 40)
used to acquire shares	-	-		-	-	(298 540)	(298 540)
ESOP operating cost	-	-	-	-	(2 874)	-	(2 874)
Recognition of share benefits against profit or loss	-	-	-	-	-	184 073	184 073
Rounding	-	-	-	-	(4)	-	(4)
Dividend approved for 2021	-	-	-	63 145	(1 996 146)	-	(1 933 001)
Comprehensive income in the period		-			14 026 987	-	14 026 987
12.31.2022	249 143	(77)	249 066	6 435 484	21 225 491	(1 459 544)	26 450 497

The references in the Notes refer to Chapter V of the financial statements.

### Statement of changes in equity in the period between 01/01/2022 – 12/31/2022

<u>Implementation of the employee share award program:</u> In the context of ALTEO's employee program in 2021, the awardees of the program received share benefits. Under the Company's employee share award program, the Company distributed 1,267 ALTEO ordinary shares in January 2022 to employees who were eligible under the Company's recognition plan.

<u>Capital increase through private placement:</u> The ordinary share capital increased by a total of HUF 1.137 billion through the issue of 545,200 shares.

#### Capital movements related to the Employee Share Ownership Program (ESOP):

Pursuant to the provisions of IFRS 2, the Issuer presents the asset items of the ALTEO ESOP Organization in its consolidated statements. The Issuer manages the following ESOP programs:

- o ESOP Program II (2020) (Share-based payments reserve I)
- o Remuneration Policy of the ALTEO ESOP Organization for 2024 (Share-based payments reserve II)
- o Remuneration Policy of the ALTEO ESOP Organization for 2025 (Share-based payments reserve II)

Cash transferred to ESOP: Under the 2022-2024 and 2022-2025 Remuneration Policies of the Employee Share Ownership Program Organization (hereinafter: "ALTEO ESOP Organization"), ALTEO transferred HUF 1.435 billion in cash to the ESOP Organization as collateral for the shares to be issued.

The Remuneration Policies for 2022–2024 and 2022–2025 are accounted for in profit or loss in accordance with IFRS 2, as fair value liabilities recognized as pro rated personnel expenses. Until the Liabilities are settled, the Company provides coverage for these outstanding and future liabilities by realigning the Reserves. The HUF 1.435 billion capital component stated in the accounts is intended to cover the benefits of the remunerated employees. Once the benefits are transferred, they are stated in the Issuer's books as financially settled liabilities.

*Dividends paid to ESOP:* The ALTEO ESOP Organization is entitled to receive dividends on the treasury shares received and on the ALTEO shares obtained from the capital markets for cash.

Recognition of employee share benefits against profit or loss: The vesting period of ALTEO's 2020 **Employee Share Ownership Program** Remuneration Policy will end in the current year. In relation to the Program, expenditures of HUF 184 million were recognized against equity for 2022.

# **Dividend payment**

Based on ALTEO's 2021 annual report, the General Meeting approved dividend payment in its resolution of April 19, 2022. In H1 2022 dividends of HUF 1,996 million were distributed.

#### 1.4.1 The basis for preparation of the financial statements

Disclosure by the ALTEO Nyrt. is in compliance with the rules described in the "Introduction" part. Along with its financial reports, the Group ensures the appropriate availability of such disclosed data.

# 1.4.2 Accounting policies and changes to standards

ALTEO Nyrt.'s accounting policies are identical with those disclosed for the reporting date of 12/31/2021.

# 1.4.3 Impact of construction and installation contracts

Revenues relating to ongoing projects are presented by ALTEO Nyrt. in accordance with the rules of the IFRS 15 standard. ALTEO Nyrt. registers its costs concerning the construction/installation contracts separately for each project. Using the costs incurred during the implementation of the projects as the projection base, revenues and claims from customers are shown in relation to the analysis and probability of the stage of completion and the envisaged (expected) profit.

#### 1.4.4 Changes in the reporting system

ALTEO Nyrt.'s management is committed to the transparent presentation of ALTEO Nyrt.'s statement of financial position, profits and segment profit or loss. There were no changes in the reporting system during the reporting period.

#### 1.4.5 Uncertainty from estimates and disclosures on fair value measurement

The Company's management uses estimates in several areas when preparing its financial statements. Pursuant to the IFRSs, the Company is required to disclose its information on fair value measurement. These accounting estimates reflect the management's best and most up-to-date knowledge in all cases. The purpose of accounting estimates is to generate the financial statements of the reporting period with the best possible information content available at the time of the preparation of the report. Any changes in the values of estimates have an effect on the reporting period and the subsequent period, but they have no retroactive effect.

In the preparation of ALTEO Nyrt.'s financial statements, we relied on estimates for presenting assets and liabilities. The estimates applied give rise to uncertainties, and future changes in estimates may cause significant deviations in the following items:

- estimates concerning the depreciation of the fixed assets (e.g.: useful life),
- estimates concerning the creation of provisions (e.g.: methodology of calculation, indicators for determining provisions),
- estimates concerning the evaluation of inventories and receivables,
- estimates concerning fair value,
- estimates relating to construction and installation projects (investment contracts),
- determination of the fair value of the contingent purchase price.

Reasons for the review of accounting estimates:

- changes in laws,
- changes in the economic environment,
- changes in the operation, procedures of the company.

Procedures for the above estimates remained unchanged in the reporting period.

#### 1.4.6 Seasonality, cyclicality, unusual activities

The Group publishes its financial statements in accordance with the IFRSs.

There are certain seasonal factors relating to its business to be aware of. Important factors relating to the interpretation of the periodical financial figures of ALTEO:

 the construction and installation activity of the Enterprise business line is adjusted to client needs based on individual orders and typically entails high-volume projects and accordingly, the comparability of individual periods is limited by the varying volume and type of orders in progress in the given period The Issuer did not identify any events in its activity that may have an impact on assets, liabilities, equity,

net P&L or cash flows and can be deemed unusual due to their nature, amount or frequency.

1.5 Headcount data for 2022

The average headcount of the Issuer in 2022 was 291.

1.6 EPS indicator

See Consolidated Annual Report, Section IV.34.

1.7 Environmental factors

Coronavirus-related measures, impact of the pandemic on ALTEO's 2022

The aim of ALTEO GROUP is to ensure as safe as possible working conditions for its staff and partners,

the 100 percent operation of its power plants and the continuous servicing of its customers even in the

event of the spread of the pandemic across the country. For this reason, we have introduced numerous

precautionary measures that help minimize the risk of the transmission and further spread of the

coronavirus both within and outside of the company. In H1 2022 the economy did not grind to a halt.

In the market of Energy Business and Services, the impact of the pandemic was primarily apparent

due to the prudence and deliberation observed in the investment and construction market as well as

the market of pre-scheduled major overhauls. The operation of power plants in the segment was

carried out reliably, with the appropriate precautionary measures in place.

War-related measures, impact of the events on the year 2022 for ALTEO

A pivotal event in 2022, the war between Russia and Ukraine, and the resulting macroeconomic and

energy market shocks, reflected mainly in high energy prices and unprecedented market volatility, but

at the same time, did not hamper the Company's profitability.

1.8 Non-financial report

Section 1.12 of this Annual Report presents major changes in ALTEO's subsidiaries, while Section 1.13

of the Annual Report addresses other significant events.

1.9 The Company's details

The Company's name ALTEO Energiaszolgáltató

Nyilvánosan Működő Részvénytársaság

The Company's abbreviated name ALTEO Nyrt.

The Company's name in English ALTEO Energy Services Public Limited Company

17

The Company's abbreviated name in English ALTEO Plc.

The Company's registered office H-1033 Budapest, Kórház utca 6-12.

The Company's telephone number +36 1 236 8050

The Company's central electronic mailing

address

info@alteo.hu

The Company's web address <u>www.alteo.hu</u>

The Company's place of registration, Budapest

date of registration and April 28, 2008

Company registration number Cg.01-10-045985

The Company's tax number 14292615-2-44

The Company's EU VAT number HU14292615

The Company's statistical code 14292615-7112-114-01

Duration of the Company's operation indefinite

The Company's legal form public limited company

Governing law Hungarian

The Company's share capital HUF 249,143,425

Date of the effective Articles of Association December 6, 2022

(effective from November 7, 2022)

The Company's core activity Engineering activities and

related technical consultancy

Financial year same as the calendar year

Place of publication of notices The Company discloses its notices regarding

regulated information on its website

https://investors.alteo.hu/, on the website of the

BSE www.bet.hu and on the

www.kozzetetelek.mnb.hu website operated by the

Central Bank of Hungary; furthermore, if specifically

required by relevant laws, the notices of the

Company are also published in the Company

Gazette.

ISIN code of the Shares HU0000155726

Stock exchange listing 19,931,474 shares of the Company have been listed

on the BSE in Premium category.

Other securities Bonds

ALTEO NKP/2029: registered bonds with a fixed coupon rate, issued by private placement, having a face value of HUF 50,000,000 and 10 years maturity,

total face value: HUF 8,600,000,000, listed on the

BSE. ISIN code: HU0000359252

ALTEO2031: registered bonds with a fixed coupon rate, issued by public offering, having a face value of HUF 50,000,000 and a maturity of 11 years, total face value: HUF 3,800,000,000, listed on the BSE.

ISIN code: HU000036003

The Company's Board of Directors Attila László Chikán,

Member of the Board of Directors entitled to hold the title of CEO

Domonkos Kovács,

Member of the Board of Directors,

Deputy CEO, M&A and Capital Markets

Gyula Zoltán Mező,

**Chairman of the Board of Directors** 

Zsolt Müllner,

**Member of the Board of Directors** 

Ferenc Karvalits,

**Member of the Board of Directors** 

The Company's Supervisory Board István Zsigmond Bakács,

**Chairman of the Supervisory Board** 

Dr István Borbíró,

**Member of the Supervisory Board** 

Péter Jancsó,

**Member of the Supervisory Board** 

Dr János Lukács,

**Member of the Supervisory Board** 

Attila Gyula Sütő,

**Member of the Supervisory Board** 

The Company's Audit Committee

István Zsigmond Bakács,

**Chairman of the Audit Committee** 

Dr István Borbíró,

**Member of the Audit Committee** 

Dr János Lukács,

**Member of the Audit Committee** 

The Company's Auditor

The Company's current auditor is BDO

Magyarország Könyvvizsgáló Korlátolt Felelősségű

Társaság (registered office: H-1103 Budapest,

Kőér utca 2/A, C. ép., company registration number:

01-09-867785). The mandate of the auditor is for

the period from April 30, 2020 until the date of

adoption of the General Meeting's resolution on the

report for the fiscal year ending on December 31,

2022 or until May 31, 2023, whichever occurs

earlier. The auditor personally responsible for

auditing the Company is Péter Kékesi.

Shareholders of the Company with a share

exceeding 5%

WALLIS ASSET MANAGEMENT Zrt.

**ALTEO ESOP Organization** 

MOL RES Investments Zártkörűen Működő

Részvénytársaság, Riverland Private Equity Fund

(Riverland Magántőkealap) and Főnix Private Equity

Fund (Főnix Magántőkealap), collectively as persons

acting in concert within the meaning defined in the

**Capital Market Act** 

#### 1.10 Information on the ownership structure of the Company and voting rights

#### 1.10.1 Composition of the issued capital, rights and obligations related to the shares

The Company is a company established under Hungarian law (governing law).

The Company was founded on April 28, 2008 as a private limited company for an indefinite period of time. The legal form was changed to public limited company as of September 6, 2010 and the Company was listed on the Budapest Stock Exchange. The ordinary shares issued belong to the same series and have the same rights. The rights related to the shares of the Company are set out in the Civil Code and in the Company's Articles of Association. The transferability of the shares is not restricted.

#### 1.10.2 Limitation of voting rights related to the shares

Pursuant to Section 9.8 of the Articles of Association of the Company, a shareholder or holder of voting rights (hereinafter, for the purposes of this section: "shareholder") is required, when notifying a change in their voting rights as defined in Article 61 of Act CXX of 2001 on the Capital Market ("Capital Market Act"), to submit a written declaration to the Board of Directors concerning the composition of the shareholder group and the nature of the relationship between the members of such shareholder group, taking into account Section 61(5) and (9) of the Capital Market Act. Such notification obligation applies to shareholders only if there has been a change in the shareholder group since the publication of the previous notice. In the event of failure to provide notification or full notification regarding the composition of the shareholder group as required in the previous sentence, or where the acquisition of control is subject to a regulatory approval or acknowledgement, which the shareholder had failed to obtain, or if there is reason to assume that the shareholder has deceived the Board of Directors concerning the composition of the shareholder group, the voting right of the shareholder will be suspended by the decision of the Board of Directors at any time even after its entry into the share register, and may not be exercised until the above requirement has been fully satisfied. Furthermore, at the request of the Board of Directors, shareholders are required to promptly make a statement specifying who the ultimate beneficial owner with respect to the shares owned, or the beneficial owner of the shareholder is. If the shareholder fails to act upon such request or if there is reason to assume that the shareholder has deceived the Board of Directors, the voting right of the shareholder is suspended and may not be exercised until the above requirements have been fully satisfied. For the purposes of this section, "shareholder group" means, with respect to a particular shareholder, such shareholder and the persons specified in Section 61(5) and (9) of the Capital Market Act, whose voting rights related to their share must be regarded as the voting rights of the shareholder concerned. For the purposes of this Section, "beneficial owner" means the person specified in Section 3(38) of Act LIII of 2017 on the Prevention and Combating of Money Laundering and Terrorist Financing.

Pursuant to Section 19(7) of the Act XVIII of 2005 on District Heating, Section 95(3) of the Act LXXXVI of 2007 on Electricity and Section 123(7) of the Act XL of 2008 on Natural Gas Supply, in the case of an event relevant in terms of company law or acquisition specified in these laws, in the absence of the prior decision on approval or the acknowledgement of the Hungarian Energy and Public Utility Regulatory Authority (the specific form of consent is governed by the given law, depending on the event relevant in terms of company law, the range of acquisition, and the nature of the license), the acquiring party shall not exercise any right against the Company in respect of its interest therein, except for the right to dividend, and shall not be entered in the share register.

#### 1.10.3 Presentation of investors with a significant share

The majority shareholder of ALTEO is WALLIS ASSET MANAGEMENT Zártkörűen Működő Részvénytársaság (registered office: H-1055 Budapest, Honvéd utca 20, company registration number: 01-10-046529). The ultimate parent company of the Group as at December 31, 2022 was WALLIS PORTFOLIÓ Korlátolt Felelősségű Társaság (registered office: H-1055 Budapest, Honvéd utca 20, company registration number: 01-09-925865). The shareholders of this entity are all private individuals.

Ownership structure of the parent company (ALTEO Nyrt.) based on the share register as at December 30, 2022.

Present shareholders of the Company based	Face value (H	UF thousand)	Ownership ratio (%)		
on the share register as at December 30, 2022	2022	2021	2022	2021	
Wallis Asset Management Zrt. and its subsidiaries	128 475	153 436	51,57%	63,32%	
Consortium led by MOL RES Investments Zrt.	24 888	-	9,99%	0,00%	
Members of the Board of Directors, the Supervisory Board and the Executive Board	11 429	11 544	4,59%	4,77%	
Repurchased own shares	78	94	0,03%	0,04%	
ALTEO ESOP Organization	14 478	5 967	5,81%	2,46%	
Free float	69 795	71 288	28,01%	29,41%	
TOTAL	249 143	242 328	100,00%	100,00%	

The publicly issued shares of the Company are listed on the Budapest Stock Exchange; the closing exchange rate of the shares on the last trading day of 2022 (on December 30) was HUF 2180, which is 134.4% higher than the same value in the last year (HUF 930). Annual turnover was HUF 3.930 billion, 133% higher than in 2020.

#### 1.10.4 Powers of senior executives

The information in this Chapter reflects the situation as at December 31, 2022 and, therefore, does not include the proposals of the Extraordinary General Meeting to be held on April 3, 2023 and any decisions that may be taken on the basis of such proposals, which may have an impact on the following.

The rules governing the appointment and removal of senior executives and the amendment of the Articles of Association are laid down in the Articles of Association of the Company and the Civil Code. The Articles of Association of the Company are available on the Company's website and other display points (<a href="https://www.investors.alteo.hu">www.investors.alteo.hu</a>; www.bet.hu; www.kozzetetelek.hu).

The Board of Directors is the managing organ of the Company, and exercises its rights and duties as a body. The members of the Board of Directors are elected by the General Meeting for a definite term of up to five years. The members of the Supervisory Board and the Audit Committee are elected by the General Meeting for a definite term of up to five years.

As a general rule, the amendment of the Articles of Association is within the competence of the General Meeting; however, in the context of decisions made pursuant to Section 13.5 of the Articles of Association, the Board of Directors has the powers to amend the Articles of Association in compliance with the relevant rules of the Civil Code.

Without specific authorization from the General Meeting, the Board of Directors may not make any decision on issuing shares.

In its Resolution No. 13/2019. (IV.26.) the General Meeting of the Company repealed its previous Resolution No. 3/2015. (XI.10.) on authorization and authorized the Board of Directors to adopt a decision on the increase of the share capital of the Company at its own discretion, with at least four members of the Board of Directors voting in favor. Pursuant to such authorization, the Board of Directors may increase the share capital of the Company by up to HUF 150,000,000, calculated at the face value of the shares issued by the Company, in aggregate (authorized share capital) in the five-year period starting on April 26, 2019. The authorization shall cover all cases and means of share capital increase set out in the Civil Code, as well as the restriction or exclusion of exercising preferential rights regarding subscription for and takeover of the shares, as well as the adopting of decisions relating to the share capital increase otherwise delegated by the Civil Code and other laws, and by the Company's Articles of Association to the competence of the General Meeting, including any amendment of the Articles of Association necessitated by the share capital increase.

The General Meeting of the Company adopted Resolution No. 11/2022 (IV.19.) to provide the Board of Directors with an authorization for a period of 18 (eighteen) months starting on April 19, 2022, to adopt resolutions on the acquisition by the Company of shares of all types and classes and of any face value, issued by the Company, supported by at least three quarters of the votes that can be cast by the members of the Board of Directors, and to enter into and perform such transactions for and on behalf of the Company, or to engage a third party for the conclusion of such transactions. The number of shares that can be acquired based on the authorization shall not exceed the number of shares with a total face value of twenty-five per cent of the share capital, and the total face value of own shares

owned by the Company may not exceed this rate at any time. The Company's own shares can be acquired for or without consideration, on the stock market and through public offering, or – unless the possibility is excluded by the law – in over-the-counter trading. In the event of acquiring own shares for consideration, the minimum amount of consideration payable for one share may be HUF 1 (one Hungarian forint) and the highest amount may be HUF 4,000 (four thousand Hungarian forints). The authorization also applies to share purchases by the Company's subsidiaries in such a way that the Company may authorize the management of any subsidiary of the Company by means of resolutions of the members or shareholders (resolutions adopted by the members' meeting or the general meeting) to acquire the shares issued by the Company according to a resolution adopted by the Board of Directors under the above authorization. The authorization of the General Meeting will expire on October 19, 2023; the Board of Directors has initiated its extension by an additional eighteen months.

#### 1.11 Presentation of the Subsidiaries

Subsidiaries mean the following companies (with specification of influence)

Name of Subsidiary,	B anti-state	F	tate of influenc	e
12/31/2022	Activity	12/31/2022	06/30/2022	12/31/2021
ALTE-A Kft.	asset management (holding)	100%	100%	100%
ALTEO Deutschland GmbH.	development of an energy production portfolio, as well			100%
dissolved undertaking	as energy services for both wholesale and retail trade	-	-	100%
ALTEO Energiakereskedő Zrt.	natural gas trading	100%	100%	100%
ALTEO-Depónia Kft.	electricity production	100%	100%	100%
ALTE-GO Kft.	electricity production	100%	100%	100%
ALTEO-Therm Kft.	electricity production, heat energy production	100%	100%	100%
Domaszék 2MW Kft.	electricity production (solar power plant)	100%	100%	100%
ECO-FIRST Kft.	treatment and disposal of non-hazardous waste	66.67%	66.67%	66.67%
EURO GREEN ENERGY Kft.	electricity production (wind turbine)	100%	100%	100%
e-Wind Kft. <sup>1</sup>	electricity production (wind turbine)	-	100%	100%
HIDROGÁZ Kft. <sup>2</sup>	electricity production, hydrogas utilization	-	100%	100%
Kazinc-BioEnergy Kft. <sup>3</sup>	steam supply, air conditioning	-	100%	100%
Tisza BioTerm Kft. <sup>4</sup>	steam supply, air conditioning	-	100%	100%
Tisza-BioEnergy Kft. <sup>5</sup>	steam supply, air conditioning	-	100%	100%
WINDEO Kft.6	electricity production (wind turbine)	-	100%	100%
Monsolar Kft.	electricity production (solar power plant)	100%	100%	100%
Pannon Szélerőmű Kft.	electricity production (wind turbine)	100%	100%	100%
Sinergy Energiakereskedő Kft.	electricity trading	100%	100%	100%
Sinergy Kft.	steam supply, air conditioning, electricity production	100%	100%	100%

<sup>&</sup>lt;sup>1</sup> As of July 1, 2022 (day of legal succession), it merged into EURO GREEN ENERGY Kft. For more details in this regard, please see Section 1.12.1.

<sup>&</sup>lt;sup>2</sup> As of July 1, 2022 (day of legal succession), it merged into EURO GREEN ENERGY Kft. For more details in this regard, please see Section 1.12.1.

<sup>&</sup>lt;sup>3</sup> As of July 1, 2022 (day of legal succession), it merged into EURO GREEN ENERGY Kft. For more details in this regard, please see Section 1.12.1.

<sup>&</sup>lt;sup>4</sup> As of July 1, 2022 (day of legal succession), it merged into EURO GREEN ENERGY Kft. For more details in this regard, please see Section 1.12.1.

<sup>&</sup>lt;sup>5</sup> As of July 1, 2022 (day of legal succession), it merged into EURO GREEN ENERGY Kft. For more details in this regard, please see Section 1.12.1.

<sup>&</sup>lt;sup>6</sup> As of July 1, 2022 (day of legal succession), it merged into EURO GREEN ENERGY Kft. For more details in this regard, please see Section 1.12.1.

Name of Subsidiary,	Activity	Rate of influence			
12/31/2022	Activity	12/31/2022	06/30/2022	12/31/2021	
SUNTEO Kft.	electricity trading and production	100%	100%	100%	
Tisza-WTP Kft.	water collection, treatment and supply	100%	100%	100%	
EDELYN SOLAR Kft. <sup>7</sup>	Business and other consultancy activities	100%	-	-	
FE-GROUP INVEST Zrt.8	Wholesale of waste and scrap, recycling	75.1%	-	-	

#### 1.12 Changes in the structure of the Group

#### 1.12.1 Merger of EURO GREEN ENERGY and other subsidiaries in 2022

As an additional step in the process of streamlining the corporate structure of the ALTEO Group, on March 7, 2022, the Company decided to merge by absorption with its following subsidiaries. In the context of the merger, as of July 1, 2022 (day of legal succession) the following companies under the Company's direct and exclusive control merged into EURO GREEN ENERGY Fejlesztő és Szolgáltató Korlátolt Felelősségű Társaság, operating with the Company as its sole member:

- WINDEO Korlátolt Felelősségű Társaság;
- e-Wind Szélenergetikai Korlátolt Felelősségű Társaság;
- HIDROGÁZ Energiatermelő Korlátolt Felelősségű Társaság;
- Kazinc-BioEnergy Korlátolt Felelősségű Társaság;
- Tisza-BioEnergy Korlátolt Felelősségű Társaság;
- Tisza BioTerm Korlátolt Felelősségű Társaság.

EURO GREEN ENERGY Kft. has become the general legal successor of the merged companies.

# 1.12.2 FE-GROUP acquisition in 2022

ALTEO – as Buyer – concluded a share purchase contract with the natural person owner of FE-GROUP INVEST Zrt. (registered office: H-1108 Budapest, Sírkert utca 2-4.; company registration number: 01-10-043873; hereinafter: "FE-GROUP") – as Seller – in the subject matter of transferring to ALTEO the ownership right of its shares representing 75.1% of the HUF 1,000,000,000 share capital of FE-GROUP. The conditions for closure detailed in the share purchase contract have been fulfilled, and the closure process has been successfully completed and, as such, the ownership of the shares representing 75.1% of the issued capital of FE-GROUP has been transferred to ALTEO as of September 09, 2022. A 24.9% minority share of FE-GROUP acquired by the Blue Planet Climate Protection Venture Capital Fund, which exercises joint ownership with ALTEO over FE-GROUP, as per the relevant percentages. In addition to paper, metal and electronic waste acceptance and recycling, FE-GROUP is engaged in complex waste management activities, with a revenue of over HUF 3 billion in 2021. FE-GROUP has been active in waste processing since 1994, and has ample comprehensive and

<sup>&</sup>lt;sup>7</sup> As of July 21, 2022, ALTEO Nyrt. acquired a 100% share. For more details see Section 1.12.3.

<sup>&</sup>lt;sup>8</sup> Consolidated by ALTEO Nyrt. as of October 1, 2022 as a 75.1% share. For more details see Section 1.12.2. As of December 31, 2022, the company's subsidiary Minaqua Kft. was merged into FE-Group Invest Zrt.

integrated experience in the corporate and industrial submarkets, as well as in the residential and municipal submarkets to a lesser extent. The acquisition is fully in line with the Company's strategy, updated at the beginning of 2022, which sets the objective of further strengthening the Company's role in the circular economy and sustainable management.

#### 1.12.3 EDELYN SOLAR acquisition in 2022

ALTEO Nyrt. as buyer concluded a business quota purchase contract with private individuals as sellers on transferring to ALTEO their title to their respective business quotas representing 100% of the HUF 3,000,000 issued capital of EDELYN SOLAR Korlátolt Felelősségű Társaság (registered office: H-2183 Galgamácsa, Kiskút utca 11.; company registration number: Cg. 13-09-218939; hereinafter: "EDELYN SOLAR"). The closing conditions specified in detail in the business quota purchase contract have been fulfilled. Accordingly, ownership of the Target Company's business quota was transferred to ALTEO as of July 21, 2022. In H1 2023, EDELYN SOLAR is expected to start the development of a solar power plant with a capacity of nearly 20MW near Tereske, after obtaining the necessary permits and approvals. The implementation of the development is expected to roughly double the solar power plant portfolio of the ALTEO Group. The acquisition is fully in line with the Company's strategy, updated at the beginning of 2022, which sets the objective of further increasing renewable capacities.

#### 1.13 Major events

This section is intended to describe other financial information and events with a financial impact that are either prescribed by the applicable accounting standards or deemed by the management to be material for shareholders.

Any material information that may have a significant impact on the activity of ALTEO — outside of ordinary day-to-day business operations — has been disclosed by the Board of Directors continuously through the Company's official disclosure points.

# 1.13.1 Major events at the Company relevant in terms of company law

At the ordinary General Meeting of the Company held on April 19, 2022, the following resolutions were adopted:

a) The General Meeting **approved the Statement of Financial Position** proposed for acceptance by the Company's auditor regarding the Company's fiscal year ending on December 31, 2021, along with the separate Financial Statement (comprehensive income: HUF 6,262,118 thousand, total assets: HUF 34,833,009 thousand), the business (annual) report and the report of the Board of Directors prepared in line with the provisions of the Accounting Act applicable to entities preparing their annual report under the EU IFRS standards, as well as the relevant written reports of the auditor, the Audit Committee and the Supervisory Board.

- b) The General Meeting **approved** the Consolidated Statement of Financial Position proposed for acceptance by the Company's auditor for the Company's fiscal year ending on December 31, 2021, along with its Consolidated Financial Statement (comprehensive income: HUF 10,764,080 thousand and total assets: HUF 60,760,748 thousand) and business (annual) report prepared in accordance with the IFRS standards, the report of the Board of Directors, as well as the relevant written reports of the auditor, the Audit Committee and the Supervisory Board.
- c) The General Meeting adopted the Corporate Governance Report relating to the Company's
   2021 operations with the proposed content.
- d) The General Meeting adopted the Integrated Report of the ALTEO Group for 2021 with the proposed content.
- e) The General Meeting decided to **pay** HUF 1,996,145,562 **as dividend** from the free retained earnings (dividend base) of the Company calculated in accordance with Section 39(3a) of Act C of 2000 on Accounting and supplemented by the profit after tax of the previous financial year and the subsidiary dividends established after 2021, the details of which are available in Section 1.4 Statement of changes in equity.
- f) The General Meeting has given the **discharge** to the members of the Board of Directors in accordance with Section 3:117 (1) of Act V of 2013 on the Civil Code, with the conditions described therein.
- g) The General Meeting adopted the Company's Remuneration Report for 2021 with the proposed content.
- h) The General Meeting acknowledged and accepted the information provided on **transactions involving treasury shares** with the proposed content.
- i) The General Meeting decided to extend the authorization given to the Board of Directors regarding own share transactions for eighteen months starting from April 19, 2022 with the proposed conditions.
- j) The General Meeting adopted the Company's **Articles of Association** in a consolidated structure with the amendments, with the proposed content.

With its Resolution No. 3/2022 (IV. 20.), based on the authorization granted by Resolution No. 13/2019 (IV. 26.) of the General Meeting, the Board of Directors of the Company decided to launch the process of increasing the share capital of the Company by adding new shares (hereinafter: "New Shares") in a private placement (hereinafter: "Private Placement") as per Section 14 of the Capital Market Act. In the framework of the Private Placement, the Company offered the shares to one investor only,

the ALTEO ESOP Organization, in view of the Company's intention to provide the ALTEO ESOP Organization with the amount of ALTEO ordinary shares necessary to implement the Remuneration Policies for years 2024 and 2025, adopted by the Company as founder on the same day. Accordingly, during the Private Placement process the Board of Directors designated the ALTEO ESOP Organization to receive all New Shares, and excluded the shareholders' subscription rights and any preferential rights for the New Shares.

Taking into account the preliminary statement of commitment submitted during the Private Placement, the Board of Directors set the issue price of New Shares at HUF 2,085 (i.e. two thousand and eighty-five forints). Accordingly, the Board of Directors decided to issue a total of 545,200 New Shares, and set the amount of the share capital increase at HUF 6,815,000 (six million eight hundred and fifteen thousand forints) at face value.

By Resolutions No. 4 and 5/2022 (IV. 20.), the Board of Directors defined further details relating to the share capital increase; it determined the details and deadlines for submitting the final statements of commitment and for paying up the capital; moreover, it decided on the modification of the Articles of Association, pending the success of the share capital increase.

The ALTEO ESOP Organization has fulfilled its preliminary commitment in accordance with the conditions defined by the Board of Directors, and provided the full consideration for the total of 545,200 New Shares issued during the Private Placement in accordance with the requirements; consequently, the Company's share capital, as registered in the company register, was raised to HUF 249,143,425.

The New Shares were **created** on May 19, 2022 under an independent ISIN code (ALTEO22 shares; ISIN code: HU0000196902), given that these New Shares were not eligible for dividend for year 2021. After dividends for 2021 have been paid – eliminating the difference in nature between the New Shares and the ordinary shares of ALTEO Nyrt. –, on July 29, 2022 the New Shares were **converted** into ordinary shares of ALTEO Nyrt. in a proportion of 1:1 (ISIN code: HU0000155726).

Based on the Resolution of the General Meeting on the payment of dividend, the Company's Board of Directors **specified June 27, 2022** as **the starting date of dividend payment,** and published the conditions of dividend payment through the Company's official disclosure points on May 2, 2022.

#### Resignation of members of the Board of Directors, Extraordinary General Meeting

On March 3, 2023, ALTEO informed Investors that Board members Zsolt Müllner, Gyula Mező, Ferenc Karvalits and Domonkos Kovács submitted their letters of resignation from their seats on the Board to the Chair of the Board of Directors. The resignations relate to the transaction described in the Company's announcement of December 17, 2022 and in Section 1.13.10, whereby MOL RES Investments Zrt, Főnix Private Equity Fund managed by Diófa Alapkezelő Zrt., and Riverland Private Equity Fund

managed by Indotek-Investments Zrt. signed share purchase contracts with WALLIS ASSET MANAGEMENT Zrt., ALTEO's majority shareholder, on December 16, 2022 for the purchase of ALTEO ordinary shares held by WALLIS representing a total stake of 61.557%. The resignation letters take effect upon their acceptance by the General Meeting of the Company and the election of new Board members; and accordingly, an Extraordinary General Meeting was convened.

On March 3, 2023, ALTEO informed Shareholders that it will hold an Extraordinary General Meeting on April 3, 2023, as a result of the above events. The invitation to the General Meeting is available at the following link:

https://www.bet.hu/site/newkib/hu/2023.03./Meghivo az ALTEO Nyrt. 2023. aprilis 3. napjan 1 0 orai kezdettel meghirdetett rendkivuli kozgyulesere 128852083

The proposals concerning the Extraordinary General Meeting and the proposal of ALTEO shareholders with more than one percent of votes to add items to the agenda of the Extraordinary General Meeting are available at the following link:

https://www.bet.hu/site/newkib/hu/2023.03./Az ALTEO Nyrt. 2023. aprilis 3. napi\_rendkivuli\_ko zgyulesevel\_kapcsolatos\_eloterjesztesek - 2023.03.10. 128855305

https://www.bet.hu/site/newkib/hu/2023.03./Az\_ALTEO\_Nyrt.\_kozzeteszi\_az\_1\_ot\_meghalado\_szavazatokkal\_rendelkezo\_reszvenyesenek\_a\_kozgyules\_napirendjenek\_kiegeszitese
re\_vonatkozo\_javaslatat. 128855386

# 1.13.2 Events at the Company's subsidiaries relevant under company law in the period between January 1, 2022 and the date of publication of this Annual Report

Considering the number of its subsidiaries and the company law events affecting them, in this chapter the Company only addresses the major events of its subsidiaries relevant in terms of company law; thus, in particular, decisions regarding changes in personnel, establishments and branches will not be covered below.

Moreover, this chapter does not present events that have already been presented in Section 1.12.

In 2022 ALTEO Nyrt. adopted the annual reports of the subsidiaries for 2021. The Company decided to pay dividends in the case of the following subsidiaries:

Name of subsidiary:	Amount of dividend:
EURO GREEN ENERGY Kft.	HUF 1,300,000,000
Monsolar Kft.	HUF 32,000,000
Pannon Szélerőmű Kft.	HUF 1,100,000,000
SUNTEO Kft.	HUF 40,000,000

In 2023 ALTEO Nyrt. adopted the annual reports of the subsidiaries for 2022. The Company decided to pay dividends in the case of the following subsidiaries:

Name of subsidiary:	Amount of dividend:
EURO GREEN ENERGY Kft.	HUF 500,000,000
Monsolar Kft.	HUF 40,000,000
Domaszék 2MW Kft.	HUF 29,000,000
Sinergy Energiaszolgáltató Kft.	HUF 20,000,000
Pannon Szélerőmű Kft.	HUF 250,000,000
SUNTEO Kft.	HUF 100,000,000

#### 1.13.3 Securities issued by the Company and their credit rating

This chapter does not address the issuing of New Shares as part of the capital increase presented in Section 1.13.1 as it is included in the relevant chapter.

#### **1.13.3.1** Bonds repaid

On January 10, 2017 the Company issued a zero coupon bond with a total face value of HUF 650,000,000 (ISIN code: HU0000357405, name: ALTEO 2022/I). The Company's ALTEO 2022/I bonds were repaid and therefore ceased to exist on the maturity date, i.e. on January 10, 2022. In view of the repayment, the Company had no other obligations to the bondholders.

On June 7, 2019 the Company issued a zero coupon bond with a total face value of HUF 1,693,630,000 (ISIN code: HU0000359005, name: ALTEO 2022/II). The Company's ALTEO 2022/II bonds were repaid and therefore ceased to exist on the maturity date, i.e. on June 7, 2022. In view of the repayment, the Company had no other obligations to the bondholders.

#### 1.13.3.2 Launch of a bond program

In September 2022, ALTEO informed its investors that it intended to launch a HUF 20 billion bond program starting from Fall 2022, which based on the strategy updated and published in January 2022 was primarily aimed at providing the necessary funds for growth, as well as to partially finance increased working capital needs, and to increase the safety reserves in order to ensure that ALTEO could respond with maximum flexibility to future opportunities and challenges underlying exceptional market conditions. In this context, on October 10, 2022, the Company published the Basic Information Memorandum for the bond program, and the Final Terms and Conditions relating to the ALTEO 2024/I Bond at the official disclosure points and also sent them directly to the qualified investors invited to participate.

On October 17, 2022, the Board of Directors of the Company informed investors that, in view of the turbulent financial and capital market situation, it would postpone the bond market auction for ALTEO 2024/I Bonds announced for October 18, 2022 for up to 20 days.

Ultimately, however, the Board of Directors of the Company re-examined ALTEO's financing needs, financial position and expected development and, taking into account the Company's then and likely future sources of financing and their terms and conditions, and on November 3, 2022, it decided not to proceed with the bond issue. Of course, this does not exclude the possibility that ALTEO may still use this capital market instrument at a later date during the 12-month term of the bond program announced on October 10, 2022.

#### 1.13.3.3 Review of the credit rating

In June 2022, Scope Ratings GmbH carried out the annual review of the credit rating of the Company's bonds issued as part of the Bond Funding for Growth Scheme, as a result of which last year's credit rating was maintained, in other words bond rating was confirmed at BBB-. The credit rating agency also confirmed both the BB+/Stable issuer credit rating of the Company and its S-3 short-term debt rating.

With regard to the planning of the bond issue presented in Section 1.13.3.2, Scope Ratings GmbH conducted a review of the Company's senior unsecured bonds on October 4, 2022, covering both the two bonds already issued under the Bond Funding for Growth Scheme and the bond(s) planned to be newly issued. As a result of the review, bond credit rating was confirmed at BBB-, four grades above the minimum required by the MNB. The credit rating agency also confirmed both the BB+/Stable issuer credit rating of ALTEO and its S-3 short-term debt rating. In the end, no new bonds were issued in 2022.

On December 20, 2022, Scope Ratings reviewed the Company's rating, with a possible positive upgrade. For the report of the credit rating agency, follow the link below:

https://scoperatings.com/ratings-and-research/rating/EN/173064

#### 1.13.3.4 Own share transactions

Under the Company's employee share award program, the Company distributed 1,267 ALTEO ordinary shares in February 2022 (through a transfer dated February 4, 2022) to employees who were eligible under the Company's recognition plan.

The Company distributed 1,911 ALTEO ordinary shares (ISIN: HU0000155726) to employees who were eligible under the Company's recognition plan. The transfer was successfully completed on February 7, 2023.

# 1.13.3.5 Share purchase and capital increase by the ALTEO ESOP Organization

Based on its transactions announced on January 25, 2022, the ALTEO ESOP Organization has purchased 135,700 ALTEO ordinary shares from DAYTON-Invest Kft. (registered office: H-1055 Budapest, Honvéd utca 20; company registration number: 01-09-927201) and WALLIS ASSET MANAGEMENT Zrt.

(registered office: 1055 Budapest, Honvéd utca 20; company registration number: 01-10-046529; hereinafter: "WAM") and, so now it is in possession of all the required shares, which can be distributed to eligible shareholders upon fulfillment of the criteria set out in the ALTEO ESOP Organization's Remuneration Policy for 2020.

As it has been described in detail in Section 1.13.1, ALTEO's Board of Directors decided to increase the share capital of the Company by way of a private placement where a total of 545,200 New Shares went to ALTEO's ESOP Organization, the only entity involved in the capital increase.

#### 1.13.3.6 Stock tracking

At the Company's request, Kalliwoda Research GmbH and ERSTE Befektetési Zrt. (Erste Group Research) started tracking ALTEO shares.

The analyses are available at the following links:

http://kalliwoda.com/pdf/ALTEO Nyrt Kalliwoda Initiating Coverage 2021 Q4.pdf

http://kalliwoda.com/pdf/ALTEO\_Nyrt\_Kalliwoda\_Comprehensive\_Update\_2022\_Q1\_Kalliworda%20

Research.pdf

https://www.erstemarket.hu/files/ALTEO\_elemzes\_20220530.pdf

Kalliwoda Research GmbH updated its model following the results of the first half of the year. The analysis is available at the following link:

https://kalliwoda.com/pdf/ALTEO Nyrt Kalliwoda Comprehensive Update 2022 Q2.pdf

Kalliwoda Research GmbH updated its model following the results of the first three quarters. The analysis is available at the following link:

https://kalliwoda.com/pdf/ALTEO Nyrt Dr Kalliwoda Research Comprehensive Update 2022 Q3.pdf

Erste Befektetési Zrt. updated its model following the results of the first three quarters.

The analysis is available at the following link:

https://www.erstemarket.hu/tartalom/142332/alteo-nincs-megallas-20221207

Erste Befektetési Zrt. has updated its company analysis of the Company based on the statutory public takeover bid, which is available at the following link:

https://www.bet.hu/site/newkib/hu/2023.02./Az\_Erste\_Group\_Research\_ALTEO\_Nyrt.-re\_vonatkozo\_frissitett\_vallalatelemzese\_128843358

Kalliwoda Research GmbH updated its model on March 19, 2023 **following the results for 2022**, and can be found at the following link:

#### 1.13.4 Long-term trade, economic and financing agreements

ALTEO and BC-ERŐMŰ Kft. (registered office: H-3700 Kazincbarcika, Bolyai tér 1.; company registration number: Cg. 05-09-007481; tax number: 11795346-4-05) agreed with regard to the operation and maintenance contract they concluded on September 29, 1999 as amended from time to time that, in order to continue their mutually beneficial long-term cooperation, they would conclude another long-term operation and maintenance contract for a term of 15 years following the expiry of their previous contract, and this **contract was signed on January 4, 2022**. The new contract secures energy supply for one of the major industrial companies in Hungary, BorsodChem Zártkörűen Működő Részvénytársaság (registered office: H-3700 Kazincbarcika, Bolyai tér 1.; company registration number: Cg. 05-10-000054), reinforcing ALTEO's leadership in the B2B energy service sector. Pursuant to the contract, in accordance with the terms and conditions therein, ALTEO will operate and maintain the power plant and steam boiler owned by BC-Erőmű Kft. until December 31, 2036.

ALTEO and BC Power Kft. (registered office: H-3700 Kazincbarcika, Bolyai tér 1.; company registration number: Cg.05-09-030222; tax number: 26142445-4-05, hereinafter: "BC Power") have come to an agreement that the long-term (14 years) operation and maintenance tasks of the small-scale gas turbine cogenerated heat and electricity producing power plant — with an electrical capacity of 49.9 MWe — implemented as an investment project of BC Power will be carried out by ALTEO, with the related contract signed on October 6, 2022. The new contract secures partial energy supply for one of the major industrial companies in Hungary, BorsodChem Zártkörűen Működő Részvénytársaság (registered office: H-3700 Kazincbarcika, Bolyai tér 1.; company registration number: Cg.05-10-000054), reinforcing ALTEO's leadership in the B2B energy service sector. Pursuant to the newly signed contract, in accordance with the terms and conditions therein, ALTEO will operate and maintain the power plant owned by BC Power until December 31, 2036.

The ALTEO and AutoWallis Group initiative announced last year, aimed at supporting the adoption of green mobility in Hungary based on the synergy of E-mobility services, has reached a new phase. The two companies are strengthening their cooperation and are further harmonizing the development of charging infrastructure for the distribution of e-cars. Within this framework, in 2023 as the first ones in Hungary they will be selling solar panel and energy storage systems in the Hungarian dealerships of the Opel brand represented by AutoWallis Group in four countries (besides Hungary, in Bosnia and Herzegovina, Croatia and Slovenia), with the professional background provided by ALTE-GO, ALTEO's E-mobility business.

#### Long-term or major financing agreements

Loans, borrowings

Members of the ALTEO Group did not conclude any new financing agreements with any Hungarian financial institutions to finance their activities in 2022. The details of existing financing agreements and financing agreements amended in 2022 due to specific circumstances (including, for example, budget increase) are included in Section IV.22 of the Annual Report.

ALTEO and the Board of Directors of WAM have approved the conclusion of a loan contract between ALTEO and WAM, a majority shareholder of ALTEO and an affiliated entity of the Company. Under the contract, WAM provides a loan of HUF 6 billion to ALTEO until April 30, 2023, in line with the transfer pricing documents used by the Parties. In addition, ALTEO is granted the option of early repayment starting three months after the start of the contract. The contract is considered favorable and necessary as it provides ALTEO with unsecured borrowing for its increased working capital needs during the heating season, with conditions that are more flexible and require less administration. The conditions, in particular in respect of the loan term and the repayment option, are also more in line with ALTEO's working capital financing needs than any loan, money or capital market debt facility with similar conditions. Finally, the agreed loan is available without additional costs. On March 16, 2023, the HUF 6 billion loan granted by WAM was prepaid in full by ALTEO.

The two members of ALTEO Group have entered into the first credit transaction of ALTEO Group with K&H Bank Zrt. (registered office: H-1095 Budapest, Lechner Ödön fasor 9; company registration number: Cg.01-10-041043), which is fully compliant with the so-called Taxonomy Regulation of the European Union in force since 2022. Under the agreement, K&H Bank Zrt. provides a loan of HUF 4 billion (approximately EUR 10.3 million) for the purpose of partially refinancing the wind farm of ALTEO Group with a total integrated capacity of 47.5 MW. The loan was disbursed on January 31, 2023.

# 1.13.5 Company strategy

A new five-year strategy for 2022-2026 has been published by ALTEO for information purposes. The fundamental goals and areas remain the same, but the Company has set itself much more ambitious milestones than before. The company strategy is available at the following link:

https://www.bet.hu/newkibdata/128662993/ALTEO PPT VallalatiStrategia2022 2026 final.pdf

# 1.13.6 Investments

The new electrical boiler installed at ALTEO's Sopron Power Plant has commenced operation, further increasing the flexibility of the Virtual Power Plant and creating a possibility to convert electricity

generated from renewable energy sources into heat. The announcement is available via the following link:

https://bet.hu/newkibdata/128852789/KFI%20R%C3%A9nyi%20k%C3%B6zlem%C3%A9ny 230306.pdf

#### 1.13.7 ESG certification and the Green Committee

In February 2022, ALTEO became the first company in the Hungarian energy sector to obtain an independent, international ESG certificate. More information on ESG certification is available at the following link:

https://www.bet.hu/site/newkib/hu/2022.02./ALTEO\_megszerezte\_elso\_ESG\_minositeset\_2022.02.
02 128668992

The Company's sustainability and ESG strategy has been finalized, and a Green Committee has been established within the Company, which, among other things, oversees the Company's sustainability performance, objectives and strategy, reviews ESG objectives and monitors and prioritizes decarbonization tasks.

The rules of procedure of the Green Committee, and the sustainability and ESG strategy are available on the official website of ALTEO Nyrt. (www.alteo.hu).

#### 1.13.8 Best of BSE Awards

ALTEO was successful in three categories based on its 2021 performance at the Best of BSE Awards, one of the most prestigious events of the Budapest Stock Exchange. ALTEO shared the title of Issuer of the Year with the highest share price increase in the premium category, and also won the Responsibility, Sustainability, Corporate Governance Award and the Issuer Transparency Midcap Award.

ALTEO was recognized in two categories based on its 2022 performance at the Best of BSE Awards.

ALTEO came out on top in both "The Issuer of the Year with the Highest Share Price Increase in the Premium Category" and the "Responsibility, Sustainability, Corporate Governance" categories.

#### 1.13.9 ALTEO ESOP Organization Remuneration Policies

ALTEO, as the Founder of the ALTEO ESOP Organization, has adopted the Remuneration Policies of the ALTEO ESOP Organization for 2024 and 2025 (hereinafter collectively: **Remuneration Policies**).

The purpose of the Remuneration Policies is to put in place a remuneration system that is in harmony with ALTEO's business strategy and is aimed at improving the performance of the ALTEO Group and hence, increasing shareholder value, in line with the related HR strategy, ALTEO's long-term interests and corporate values, while also providing employees and associates with an attractive long-term incentive program. The Remuneration Policies also facilitate the enhancement of employee

engagement and help them become interested parties in representing ALTEO's values by making their remuneration subject to an increase in corporate performance and, consequently, to an expected increase in shareholder value.

The ALTEO ordinary shares required for the implementation of the Remuneration Policies were provided by the Company to the ALTEO ESOP Organization through the share capital increase described in Section 1.13.1.

#### 1.13.10 Statutory public takeover bid

On December 17, 2022, the Company received the statutory public takeover bid (hereinafter: "Bid") of MOL RES Investments Zártkörűen Működő Részvénytársaság (registered office: H-1117 Budapest, Dombóvári út 28; company registration number: 01-10-046154; hereinafter: "Offeror") as designated offeror under Section 68 of the Capital Market Act, for all series 'A' ordinary shares of ALTEO Nyrt. (HU0000155726) issued by the Company with a face value of HUF 12.5 (twelve point five) each. The Offeror qualifies as a designated offeror pursuant to Section 68(3) of the Capital Market Act, acting in the course of the Bid pursuant to the syndicate and coordination agreements concluded with Főnix Private Equity Fund managed by Diófa Alapkezelő Zrt. and with Riverland Private Equity Fund managed by Indotek-Investments Zrt. (hereinafter collectively: "Acquirers") after the close of trading at the Budapest Stock Exchange on December 16, 2022. The objective of the Acquirers is to gain a controlling interest and joint control over ALTEO and, in addition to the above, the Acquirers took the following steps on December 16, 2022 to acquire a controlling interest and joint control over ALTEO:

- Each of the Acquirers has separately signed a share purchase contract with WALLIS ASSET MANAGEMENT Zrt. ("WAM"), the majority shareholder of ALTEO, to purchase ordinary shares representing 3.330% of ALTEO's share capital and 9.990% in total. This transaction was closed in December 2022.
- To ensure that the Acquirers can acquire the entire 61.557% block of ALTEO shares currently held by WAM, the Acquirers subsequently signed an additional share purchase contract with WAM to purchase ALTEO ordinary shares representing an additional 51.567% participation held by WAM, which will be divided equally among the Acquirers.

The Offeror submitted its Bid to the Central Bank of Hungary (hereinafter: "MNB") for approval.

Furthermore, the Offeror submitted a request for prior approval to the Hungarian Energy and Public Utility Regulatory Authority (hereinafter: "HEPURA"), with a view to acquiring indirect control in ALTEO's license holder subsidiaries. In view of the proceedings pending before HEPURA, the Central Bank of Hungary suspended the approval procedure for the takeover bid by MNB Resolution No. N-KE-III-455/2022 of December 20, 2022. Once the prior approval of HEPURA obtained, the authorization procedure before the Central Bank of Hungary continued. Consequently, by MNB Resolution No.

H-KE-III-77/2023 dated February 3, 2023, the Central Bank of Hungary approved the takeover bid of December 17, 2022, as amended on February 2, 2023, which the Company received on February 6, 2023 and published the same day. Subsequently, on February 8, 2023, the Board of Directors of the Company published the opinion of the Board of Directors on the takeover bid, which also incorporated the opinion of the representatives of employees and the assessment of an independent financial advisor.

On March 6, 2023, ALTEO was informed that all applications for the competition authority permits specified in the Bid have been submitted to the competent competition authorities, and on March 10, 2023 the Hungarian Competition Authority issued the official certificate – under number ÖB/9-6/2023 – in which the Competition Authority certifies, pursuant to Section 43/N(1)(b) of Act LVII of 1996 on the Prohibition of Unfair and Restrictive Market Practices, that there are no circumstances on the basis of the merger notification that would justify the ordering of an audit as per Section 67(4) of the Act concerning the merger through acquisition of joint control of ALTEO by the Acquirers. On March 13, 2023, the Serbian Competition Authority also issued its permit, and thus the Acquirers received all competition authority permits specified in the Bid from the competent competition authorities.

The statutory public takeover bid procedure was closed on March 13, 2023, as part of which a valid declaration of acceptance was made in respect of a total of 2,438,442 ALTEO Plc. ordinary shares, representing 12.237% of the voting rights in ALTEO Plc. Given that all competition authority permits specified in the Bid have been obtained, the share purchase contracts specified in the Bid were concluded and became effective on the closing date of the bid acceptance period, i.e. March 13, 2023.

The statutory public takeover bid procedure was closed on March 13, 2023. The statutory public takeover bid procedure has been successful, as a result of which, upon execution of the transactions referred to in Section 2.5.2 of the Bid, MOL RES Investments Zrt. acquired 4,902,536 shares, Főnix Private Equity Fund acquired 4,902,535 shares and Riverland Private Equity Fund acquired 4,902,535 shares, thus the joint ownership of the Contracting Parties under the Bid in ALTEO Plc. increased to 73.791%, joint control – considering treasury shares of Alteo Plc – of the contracting parties increased to 73,807%.

# 1.13.11 Acquisition plans

In January 23, ALTEO has made a binding takeover bid to the owners of Energikum Zrt. (registered office: H-3011 Heréd, Kökényesi út 8, company registration number: Cg. 10-10-020308; hereinafter: "Energikum") to acquire shares embodying 100% of the share capital of Energikum. Energikum holds the business quota embodying 99% of the issued capital of Energigas Kft. (registered office: H-1055 Budapest, Kossuth Lajos tér 18, company registration number: Cg. 01-09-715418; hereinafter: "Energigas"), which owns the biogas plant in Nagykőrös. ALTEO is currently the 1% minority

shareholder of Energigas and also operates the Nagykőrös biogas plant, which produces electricity from biomethane generated from organic waste. The potential acquisition of the biogas plant with a nominal electricity generation capacity of 2 MW is fully in line with the Company's strategy and will also strengthen ALTEO's role in the circular economy. It is worth noting that the produced biomethane is suitable, under certain conditions, to be a substitute for natural gas and can even feed into the natural gas distribution system. This represents valuable potential for appreciation in the future.

In connection with the above, ALTEO also made a binding takeover bid for the acquisition of the business quota representing 33% of the issued capital of ECO-FIRST Kft., in which ALTEO is already a 67% shareholder. ECO-FIRST Kft. is an active player in waste trade and, as such, plays an important role in the procurement of raw materials for the Nagykőrös biogas plant.

Through these acquisitions the Company intends, in line with its strategy, to both expand its renewable electricity generation activities and further strengthen its market positions in waste management.

Finally, on March 10, 2023, ALTEO as buyer **concluded a share purchase contract** with the owners of Energikum for the purchase of shares representing 100% of Energikum's share capital, and a **business quota purchase contract** for the purchase of the business quota representing 33% of ECO-FIRST's issued capital. The execution of the share purchase contracts represents a step of the transaction. The ownership of the shares representing 100% of Energikum's share capital and the business quota representing 33% of ECO-FIRST's issued capital will be transferred to the Company once the conditions stipulated in the contracts are met. The acquisition of Energikum also requires obtaining the approval of the authorities and the bank involved in the financing of Energigas.

#### 1.13.12 Events after the period not reflected in the end-of-the-year statements

As described in Section 1.13.10, in connection with the statutory public takeover bid, in January 2023, the HEPURA granted the necessary prior approvals for the Offeror's acquisitions of indirect control in ALTEO's license holder subsidiaries, after which the MNB was able to proceed with the pending procedure for the approval of the Bid. Consequently, with MNB Resolution No. H-KE-III-77/2023 dated February 3, 2023, the Central Bank of Hungary approved the takeover bid published on December 17, 2022, then amended on February 2, 2023, which the Company received on February 6, 2023 and published the same day. Subsequently, on February 8, 2023, the Board of Directors of the Company published the opinion of the Board of Directors on the takeover bid, which also incorporated the opinion of the representatives of employees and the assessment of an independent financial advisor. Furthermore, the updated company analysis on ALTEO by Erste Group Research was published on the same day. In March 2023, the Hungarian Competition Authority issued its official certificate relating to the merger under No. ÖB/9-6/2023, and the Serbian Competition Authority also issued its permit, and thus the Offeror, Főnix Private Equity Fund and Riverland Private Equity Fund received all competition

authority permits specified in the Bid from the competent competition authorities. The statutory public takeover bid procedure was closed on March 13, 2023, as part of which a valid declaration of acceptance was made in respect of a total of 2,438,442 ALTEO Plc. ordinary shares, representing 12.237% of the voting rights in ALTEO Plc. As a result of the statutory public takeover bid procedure and the transactions referred to in Section 2.5.2 of the Bid, a change has occurred in the majority ownership of ALTEO as described in Section 1.13.10

As detailed in Section 1.13.4, the HUF 4 billion (approx. EUR 10.3 million) loan granted under the agreements between two ALTEO subsidiaries and K&H Bank Zrt. which are fully compliant with the so-called EU Taxonomy Regulation in effect in the EU as of 2022, was disbursed on January 31, 2023.

ALTEO was recognized in two categories based on its 2022 performance at the **Best of BSE Awards** ("The Issuer of the Year with the Highest Share Price Increase in the Premium Category", and the "Responsibility, Sustainability, Corporate Governance" categories).

As described in Section 1.13.7, ALTEO has developed and set up its own **Green Financing Framework** and has, thereby, established the possibility to issue green bonds or take out green loans linked to green objectives, as set out in the framework.

As described in Section 1.13.11, on March 10, 2023, ALTEO as buyer **concluded a share purchase contract** with the owners of Energikum for the purchase of shares representing 100% of Energikum's share capital, and a **business quota purchase contract** for the purchase of the business quota representing 33% of ECO-FIRST's issued capital, in which company ALTEO already holds a 67% stake.

With a view to the share award under the employee recognition plan, changes in the **number of** the Company's **own shares** are detailed in Section 1.13.3.4 of this Annual Report.

As described in Section 1.13.4, the HUF 6 billion **loan** granted by WAM has been fully **prepaid** by ALTEO.

With a view to the share award under the employee recognition plan, changes in the number of the Company's own shares are described in Section 1.13.3.4 of this Annual Report.

As the founder of the Subsidiaries, the Company accepted and approved the annual reports of the Subsidiaries for 2022 in March 2023, as set out in Section 1.13.2.

# 1.14 The business environment of ALTEO and classification of risks according to their characteristics

In the Infomemo published on October 10, 2022, the Company described the relevant risks and their assessment that are applicable to this report as well.

#### 1.15 Pending lawsuits

With regard to the letter of VPP Magyarország Zrt. (registered office: H-1113 Budapest, Bocskai út 134-146. C. ép. 3. em.; company registration number: Cg. 01-10-048666), sent to Sinergy Energiakereskedő Kft. in 2018 – the content of which and the response to which by Sinergy Energiakereskedő Kft. are presented in detail in an announcement published on February 14, 2018, at the official disclosure points of the Company – on March 14, 2018, Sinergy Energiakereskedő Kft. requested the Hungarian Intellectual Property Office to establish that the six control procedures it uses in total in the course of operating the virtual power plant are not in violation of the patent "Decentralized energy production system, control tool and procedure, controlling the energy production of the system" registered for VPP Magyarország Zrt. as holder under number E031332.

Sinergy Energiakereskedő Kft. initiated the procedures for the so-called negative clearance with the goal to clearly and definitively disprove the infringement assumed by VPP Magyarország Zrt. and presented in the announcement of the Company published on February 14, 2018. The proceedings are still ongoing at the time of this document.

The Group has not identified any situation affecting its statement of financial position with respect to this case.

#### 1.16 Description of ALTEO Group policies

The following policies are applied throughout the ALTEO Group, description of the policies, list of the results by policy

#### 1.16.1 Environmental guidelines

The ALTEO Group prepared its Sustainability Report for the first time for its fiscal year 2016, detailing our non-financial, social and environmental policies and our annual performance. We ensure the relevance and transparency of our sustainability data by applying the GRI (Global Reporting Initiative) Standards methodology, the most recognized international standard, in preparing our non-financial reports, and by having these certified by a third party annually. We prepare a report on our sustainability efforts every year and, since 2019, we have published it in the form of an Integrated Report. A further objective was to publish our Integrated Reports with the approval of the General Meeting, which we achieved for the first time for our 2021 report. Our Sustainability, Integrated and EU Taxonomy Reports published so far are available to all stakeholders on the website: <a href="https://alteo.hu/fenntarthatosag/fenntarthatosagi-jelentesek/">https://alteo.hu/fenntarthatosag/fenntarthatosagi-jelentesek/</a>. As our Integrated Report contains the details of the Company's data, policies, objectives in connection with environmental protection and sustainable business operations, this business report, based on the contents of the Integrated Report, provides only a summary of environmental policies and results.

The ALTEO Group set up the Green Committee in 2022, an advisory body to the CEO, which is composed of senior officers, supervisory board members and experts. The purpose of the committee is to ensure the preparation and corporate implementation of the ALTEO Group's sustainability objectives and ambitions. The committee, which meets at least quarterly, monitors and approves corporate policies and long-term objectives for sustainable development and the sustainability strategy, and ensures that the ESG approach and climate risks are kept on the agenda. For more information on the committee and its rules of procedure, please visit the ALTEO website at: https://alteo.hu/az-alteo/szervezet/zold-bizottsag/.

Furthermore, the ALTEO Group has an Integrated Management System in place, which includes the standards ISO 9001:2015 Quality Management Systems, ISO 14001:2015 Environmental Management Systems, ISO 45001:2018 Health & Safety Management System and ISO 50001:2018 Energy Management Systems. The Integrated Management Policy (publicly available at https://alteo.hu/wpcontent/uploads/2020/11/alteo\_integralt\_politika.pdf) is the fundamental document for this system, in which the company's management commits itself to providing quality services, safe work environment, energy efficiency, environmental protection and sustainability. In 2022, we ensured our compliance with the standards by conducting 48 internal audits covering the operation of the Integrated Management System in compliance with all four standards at all of our sites and organizational units.

In 2022, 13 HSE-type inspections were carried out by various authorities, which resulted in 5 logged inspections. The inspections did not result in any fines being imposed by the authorities.

A separate document, the Integrated Report 2022, will describe our environmental policies and the associated results in detail.

# 1.16.2 Respect for human rights, ethics

Description of major risks related to human rights compliance that may result in adverse effects in the context of the Company's activities, and also a description of how the Company manages those risks.

The ALTEO Group has established a Compliance Management System (hereinafter: "**CMS**"). The CMS is designed to ensure compliance with laws, internal rules and the Group's Code of Ethics in respect of the entire Group.

The Compliance Management System fundamentally provides a supportive, preventive and control function to prevent damage and abuse and minimize risk across the entire operation of the Company.

The CMS covers four main areas at the Company: business ethics, security (data protection, information security, asset protection, human risk management), anti-corruption program (fraud and

corruption free operation, business partner due diligence, conflict of interest), compliance risk management (legal and internal regulatory compliance, annual compliance risks).

When formulating ALTEO Group's Code of Ethics, we wanted to create a useful guide that would offer help and protection to our employees and provide information to our partners about the standards of behavior represented and required by our Group.

The standards established in ALTEO Group's Code of Ethics impose higher requirements on Group employees compared to existing laws.

In 2022, we amended the Code of Ethics to further mainstream ESG aspects, adding a chapter on employment and work environment to ensure compliance with HR aspects, highlighting the ALTEO Group's commitment to a work environment based on employee feedback.

We have specifically pointed out that we take into account the provisions of certain international conventions, and that we strive to apply them fully to our operations.

The Company is committed to respecting human rights. Respect for human rights includes, among others: non-discrimination, freedom of thought, conscience and religion, freedom of expression, respect for private and family life.

#### 1.16.3 Fundamental rights in practice

We provide an online whistleblowing system for our employees and business partners under Directive (EU) 2019/1937 of the European Parliament and of the Council on the protection of persons who report breaches of Union law. The whistleblowing hotline can be accessed through various interfaces on the website and intranet. Whistleblowers should not suffer any disadvantage as a result of the whistleblowing.

We regularly inform employees of this possibility, and raise awareness of the importance of whistleblowing.

We provide our employees with a working environment based on mutual trust, respect for others and respect for their dignity.

We respect our employees' right to freedom of religion, freedom of assembly, right to rest, leisure and regular paid leave.

We take individual preferences into account when setting working hours and work procedures, and provide solutions to any issues that may arise.

The HQ offers flexible working hours and the opportunity to work from home. To ensure that this works properly, significant progress has been made in 2022 in digital transition and, related to this, in information security.

We give priority to the personal and professional development of our employees, for that purpose, we develop an annual training schedule, and provide employees the opportunity to participate in courses, conferences and, under study contracts, in adult education and university courses. We set individual development goals and organize individual trainings or group workshops to achieve them.

We are committed to the principle of fair and compliant employment and remuneration.

Salaries and fringe benefits are reviewed on a yearly basis.

We are humane in our layoffs, and we support our employees to the extent of our capabilities.

We base our relationship with and among our employees on the principles of human rights and tolerance. We are committed to prohibiting and preventing discrimination, and consider any form of discrimination or human rights violation to be a particularly serious ethical violation.

In our work and in our business relationships, we treat everyone with respect, and in our communications with each other, we respect and value the opinions and views of others.

We respect our employees' right to political conviction and engagement. However, the ALTEO Group is politically neutral and does not engage in any political activities or support. Therefore, our employees must respect the ethical principles of the ALTEO Group when conducting their political activities and, in all cases, they can only carry out their activities as individuals, independently of the Group.

#### 1.16.4 Conflict of interest

The ALTEO Group is particularly dedicated to the detection and prevention of economic conflicts of interest, therefore all new entrants must make a conflict-of-interest statement. In 2022, we reviewed compliance with the conditions accepted by employees in the case of declared business relationships and approved conflicts of interest. Accordingly, we have standardized the conditions imposed by the ALTEO Group.

We have developed a new conflict of interest declaration process to check new entrants' conflicts of interest.

# 1.16.5 Policies applied in connection with the fight against corruption

The CMS fundamentally provides a supportive, preventive and control function to prevent damage and abuse and minimize risk across the entire operation of the Company.

The Company is committed to anti-corruption, and has adopted and published its Anti-Corruption Statement on its website. We firmly reject all forms of corruption and bribery, which are regarded as particularly serious ethical violations in the context of government officials, suppliers and business partners. We apply zero tolerance to all cases involving bribery or corruption.

We conduct our procurement procedures transparently and in accordance with our internal rules.

We assess potential suppliers on the basis of a multi-level pre-qualification process (also taking ESG, financial and legal aspects into consideration). We do not enter into a business relationship with any supplier that does not meet the Company's requirements. We expect our business partners to know, accept and comply with our Code of Ethics.

We operate a whistleblowing hotline for reporting corruption and fraud, but reports can also be made via email or over the phone. We also provide whistleblowers with the possibility of anonymity.

In all cases of suspected corruption or fraud, we conduct an investigation in accordance with our internal rules of procedures. The ALTEO Group firmly stands up for the principle that all forms of retaliation or discrimination are unacceptable against whistleblowers who report suspected corruption or fraud, even if a bona fide report does not result in the identification of any illegal or inappropriate acts.

In 2022, no cases of suspected corruption came to the Company's knowledge.

### 1.16.6 RISK MAP – Corruption index

In 2022, for the eighth consecutive year, the ALTEO Group has prepared a compliance risk map using a questionnaire to measure and assess the Group-level compliance risks in finances, accounting, human resources, corporate management and publicity in order to eliminate the potential for corruption, fraud and abuse.

The questionnaire was made available to 28 executives. In order to fill the gaps identified by the questionnaire, the Ethics, Compliance and Control entity organizes regular meetings and provides ongoing support to the business areas on all compliance issues.

#### 1.16.7 Employment policy

The ALTEO Group's employment policy focuses on retaining employees and attracting and integrating new employees. We create an effective teamwork culture: we consider developing an innovative corporate culture and establishing standards of behavior key strategic objectives. The Group believes that the loyalty and motivation of their employees are founded on the stable workplace, good working conditions, complex tasks and competitive wages provided by the Group. The physical safety of our employees always comes first; we focus on their long-term commitment, assess their wellbeing through different measurements and forums, and make efforts to maintain a partner like relationship

with the Works Council. Every year, we provide our employees with a cafeteria allowance and a variety of benefits, making the elements available as widely as possible in accordance with the relevant laws.

At the end of 2022, the closing workforce headcount was 307, which is 21 more than in 2021; there were 5 part-time and 302 full-time employees. The number of employees with indefinite term contracts was 307. In 2022, 78% of the staff members were men and 22% were women. This gender ratio is basically defined by the nature of the energy sector, as most of the staff deal with the operation of power plants. At the same time, the Company has a clear commitment to diversity and equal opportunities, and will continue to work towards ensuring them in 2022 and 2023.

ALTEO Nyrt. is considered an attractive workplace, as evidenced not only by the number of new entrants, but also by the rate of staff turnover at 9.9%.

The Group consciously seeks to increase the proportion of the young generation within the organization, since the management of the Company believes that ALTEO Group can provide professional development and great opportunities to them. This is a fundamental criterion of maintaining ALTEO Group's quality services and reliable work performance, as the age pyramid of colleagues with extensive expertise and work experience, who in many cases have been working in the energy sector for 30 years, is very constrictive (38.8% of our employees are over 50), with many set to retire in the coming years, and the Company strives to recruit highly-trained and committed young employees to the positions that will be opening up down the line.

The expertise and experience obtained in various fields of the energy industry are the core values of ALTEO Group. To ensure that ALTEO Group can provide high-quality services to its partners, it enables its employees to deepen their knowledge via regular training courses and conferences. The objectives of the courses are to enable our employees to improve their efficiency, to acquire critical qualifications for their work, and to update and complement their existing knowledge base. The training offerings also include compulsory courses prescribed by law or by internal regulations, as well as internal knowledge sharing.

#### 2 Statements of the issuer

#### 2.1 Use of non-audit services

In 2022, the ALTEO Group did not use any audit services provided by BDO Magyarország Könyvvizsgáló Kft.

#### 2.2 Corporate governance statement

The information in this Chapter reflects the situation as at December 31, 2022 and, therefore, does not include the proposals of the Extraordinary General Meeting to be held on April 3, 2023 and any decisions that may be taken on the basis of such proposals, which may have an impact on the following.

The Group's parent company, ALTEO, prepares its corporate governance statement in accordance with the Responsible Corporate Governance Recommendations of Budapest Stock Exchange Ltd. and publishes it in a separate document upon approval by the Company's General Meeting. The Company only provides a summary in this business report.

The Board of Directors is the main decision-making body of the Group's parent company that governs the Group and monitors its day-to-day operation on the basis of effective laws, the Articles of Association and the resolutions passed by the General Meeting, as well as the Supervisory Board and the Audit Committee.

The members of the Board of Directors are elected by the General Meeting for a term of up to five years. Members of the Board of Directors elect the Chair of the Board of Directors and the member entitled to hold the title of CEO ("CEO") from among themselves. The Group has no nomination committee or remuneration committee; the remuneration of members of the Board of Directors is determined by the General Meeting. The Board of Directors consists of five members.

The Board of Directors is entitled and required to decide on all issues that, by virtue of the provisions of the law or the effective Articles of Association, do not fall within the competence of the General Meeting, the Supervisory Board or the Audit Committee.

The member of the Board of Directors entitled to hold the title of CEO is at the head of the Group's work organization and is responsible for managing and monitoring the Company's operations in accordance with the resolutions of the General Meeting and the Board of Directors. The CEO acts on and is entitled to decide all issues concerning the Group's operational management that do not fall within the exclusive competence of the Board of Directors as a body or the General Meeting according to the Articles of Association and the rules of procedure of Board of Directors. During the day-to-day operations of the Group, the CEO works with members of the management responsible for each function to make decisions.

The CEO is assisted in the day-to-day operational management of the Group by management, the members of which are responsible for functions within their scope of responsibility.

The Supervisory Board of the Group's parent company acts as a body under mandate from the General Meeting. Members of the Supervisory Board are required to act in person; agency is not allowed in the activities of this body. Members of the Supervisory Board may not be instructed in that capacity by

their employer or shareholders of the Company. Members of the Supervisory Board are elected by the General Meeting for a definite term of up to five years. Members of the Supervisory Board can be removed at any time and may be reelected upon the expiry of their mandates. The General Meeting decides on the remuneration of members of the Supervisory Board. The Chair of the Supervisory Board is elected by the Supervisory Board from among its members. The Supervisory Board sets out its own rules of procedure, which are then approved by the General Meeting. The Supervisory Board currently consists of five members, three of whom are independent individuals.

The Audit Committee verifies the Group's accounting regime, comments on its annual report prepared pursuant to the Accounting Act, monitors compliance with professional requirements and conflict of interest rules applicable to auditors and performs the tasks specified in its rules of procedure.

Within the scope of the Company's risk assessment activities, business, financial, technical, commercial, legal and compliance functions supervised by members of management work together and assess the types of risks involved based on reports prepared by each function and presented to the appropriate decision-making body or management member at specific intervals and identify the actions needed to manage risks.

The assessment of financial risks is a part of every planning and forecasting process as well as preparing new investment decisions. Decisions regarding risks identified during planning and forecasting and how they should be managed are made. For new investments, the management of expected risks is already covered by the proposal.

In developing its Compliance Management System, the Company assigned Compliance its place within the corporate structure, determined its scope of competence and its responsibilities, the Compliance Committee was set up, the risk map of the Group was drawn up on the basis of executive self-assessments, the regulation and the procedural rules of compliance audits (conflict of interest, business partner due diligence, ethics and compliance audits) were developed, and the Code of Ethics constituting a key component of the program was also created.

The implementation of the Compliance Management System is the responsibility of the Director of Ethics, Compliance and Control, pursuant to a mandate from the CEO. The compliance manager is responsible for ensuring compliance with the applicable laws, internal policies and the Company's Code of Ethics, for identifying unethical, unlawful or excessive business non-compliance, for assigning responsibilities, initiating corrective measures and following up on actions taken by business areas. They are also responsible for delivering compliance policy training, conducting conflict of interest assessments and initiating measures, supporting operation complying with data protection laws, promoting fraud-free and corruption-free operation, supporting the selection of appropriate business

partners, supporting the establishment of the information security requirements and criteria required

by the law, and supporting the establishment of asset and human security requirements and criteria.

The Ethics, Compliance and Control organization fundamentally pursues a supportive, preventive and

control activity, with these roles enforced collectively, aimed at preventing damages and abuse, and

minimizing risks across the entire operation of the Company.

2.3 The issuer's statement pursuant to Section 3.4.1 of the Decree No. 24/2008 (VIII. 15.) of

the Minister of Finance

The Company declares that its consolidated Financial Statements and Business Report for the year

2022 were prepared in accordance with the International Financial Reporting Standards as adopted by

the EU, based on the Company's best knowledge, providing a true and fair view of the assets, liabilities,

financial situation, profit and loss of the Company as an issuer and the companies involved in the

consolidation.

The Company also declares that its consolidated Annual Report for the year 2022 provides a true and

fair view of the situation, development and performance of the issuer and the companies involved in

the consolidation, outlining the risks and uncertainties likely to arise in the remainder of the fiscal year.

2.4 Statement of the issuer on the independent audit of the report

The Company declares that the data of this Annual Report were audited by an independent auditor.

The independent auditor's report was published as part of the Consolidated Financial Statements.

2.5 Authorization for publication of the Annual Report

This Annual Report was discussed by the Group's Board of Directors and authorized for publication on

March 30, 2023.

Budapest, March 30, 2023

On behalf of ALTEO Nyrt.:

Attila László Chikán Member of the Board of Directors, CEO Zoltán Bodnár

CFO

48